WINTER CAMP CAMP MILES

E

乙

D

 \equiv

B

U

I

SOUTHWEST FLORIDA COUNCIL PRICE SANDERS SCOUT RESERVATION

1971



FACEBOOK.COM/SWFCWINTERCAME



July 8th, 2022

Dear Valued Campers and Leaders,

Thank you for choosing to attend the Southwest Florida Council Winter Camp. Whether you are coming as a first-time visitor or returning as an experienced resident camp veteran, our program will deliver this promise: your troop will become much stronger for having attended our camp.

Please take time to familiarize yourself with our program and service offerings detailed in this guide. We encourage you to become familiar with our camp policies and practices so that together we can be sure our Scouts remain safe and healthy as they enjoy their activities.

The success of any camp depends on the quality of the staff. Our staff members have been selected based on their experience, training, ability to teach, love of Scouting and desire to make a lasting, positive impression on your unit. A great staff will deliver a great camp experience; ours is second to none.

As a leader bringing your troop to camp, you will be providing your Scouts with an experience that they will remember the rest of their lives. We understand there are many opportunities for your Scouts during winter break. We appreciate you choosing to spend this time with us.

Yours in Scouting,

Bruce Hassy Director of Camping & Activities Camp Director

Shannon McMahon Co-Program Director

Jason Wolfe Co-Program Director

Kevin Murphy Ranger

TAT

1801 Boy Scout Drive Fort Myers, FL 33907 (239) 936-8072 www.swflcouncilbsa.org

Prepared. For Life.™

00



Table of Contents

1	Role	e of the Scoutmaster
	1.1 1.2	Before Camp
2	Role	e of the Senior Patrol Leader
	2.1 2.2	Before Camp 5 During Camp 5
3	Dire	ections to Price Sanders Scout Reservation
	3.1 3.2 3.3	Street Address for your GPS
4	Con	tact Information7
	4.1 4.2	Contacting Campers
5 6		ter Camp Dates to Remember
	6.1 6.2	What is included in my registration fee?
7 8 9	What	1psite Assignments 9 at do I bring to camp? 9 lical Information 9
	9.1 9.2 9.3 9.4 9.5 9.6 9.7 9.8 9.9	Medical Screening Process10Medical Form10Medications11EPI-Pen & Inhalers11Special Dietary Needs11Hospitals and Doctors11Insurance12Key questions to check regarding medical paperwork12Recommended medical practices before and during camp12
10) P	olicies and Procedures
	10.1 10.2 10.3 10.4 10.5	Telephone Use and Messages13Cell Phone Usage13Radios and Walkie-Talkies13WiFi for Adult Leaders13Prohibited Items14



10.6	Southwest Florida Council Knife Policy	
10.7	Stoves, Lanterns and Fuels	
10.8	Wild Animals at Camp Miles/Price-Sanders Scout Reservation	
10.9	Campsite Cleanliness	15
10.10	Trash Cans and Trash Pick-up	15
10.11	Shower Houses and Bathrooms	
10.12		
10.13	Smoking	
10.14		
10.15	Are you in shape for camp?	
10.16	Lost and Found	
10.17	Buddy System	
10.18	Promotional Photos	
10.19	\mathbf{U}	
10.20		
10.21	Quartermaster Store and Supplies	
10.22	1 0	
10.23	Camper Departure or Dismissal	17
10.24	e	
10.25		
10.26	Quiet Hours, Reveille and Taps	
11 H	Health and Safety	
11.1	Emergencies in Camp	
11.1 11.1		
	1.1 Emergency Horn, Emergency Assembly Area (EAA)	
11.1	1.1 Emergency Horn, Emergency Assembly Area (EAA) 1.2 Earthquake	
11.1 11.1	1.1 Emergency Horn, Emergency Assembly Area (EAA) 1.2 Earthquake 1.3 Fire	
11.1 11.1 11.1	1.1 Emergency Horn, Emergency Assembly Area (EAA) 1.2 Earthquake 1.3 Fire 1.4 Flood	
11.1 11.1 11.1 11.1	 Emergency Horn, Emergency Assembly Area (EAA) Earthquake Fire Flood Lost Bather/Boater 	
11.1 11.1 11.1 11.1 11.1	 Emergency Horn, Emergency Assembly Area (EAA) Earthquake Fire Flood Lost Bather/Boater Lost camper 	
11.1 11.1 11.1 11.1 11.1 11.1	 Emergency Horn, Emergency Assembly Area (EAA) Earthquake Fire Flood Lost Bather/Boater Lost camper Personal Accident 	
11.1 11.1 11.1 11.1 11.1 11.1 11.1	1.1 Emergency Horn, Emergency Assembly Area (EAA) 1.2 Earthquake 1.3 Fire 1.4 Flood 1.5 Lost Bather/Boater 1.6 Lost camper 1.7 Personal Accident 1.8 Severe Weather/Storm	18 18 18 19 19 19 19 19 19 19 19
11.1 11.1 11.1 11.1 11.1 11.1 11.1 11.	1.1 Emergency Horn, Emergency Assembly Area (EAA) 1.2 Earthquake 1.3 Fire 1.4 Flood 1.5 Lost Bather/Boater 1.6 Lost camper 1.7 Personal Accident 1.8 Severe Weather/Storm	18 18 18 19 19 19 19 19 19 19 19 19
11.1 11.1 11.1 11.1 11.1 11.1 11.1 11.	1.1 Emergency Horn, Emergency Assembly Area (EAA) 1.2 Earthquake 1.3 Fire 1.4 Flood 1.5 Lost Bather/Boater 1.6 Lost camper 1.7 Personal Accident 1.8 Severe Weather/Storm 1.9 Limitations to activities due to extreme weather 1.10 Other Hazardous Weather Conditions	18 18 18 19 19 19 19 19 19 19 19 20
11.1 11.1 11.1 11.1 11.1 11.1 11.1 11.	1.1 Emergency Horn, Emergency Assembly Area (EAA) 1.2 Earthquake 1.3 Fire 1.4 Flood 1.5 Lost Bather/Boater 1.6 Lost camper 1.7 Personal Accident 1.8 Severe Weather/Storm 1.9 Limitations to activities due to extreme weather 1.10 Other Hazardous Weather Conditions	18 18 18 19 19 19 19 19 19 19 19 20 20
11.1 11.1 11.1 11.1 11.1 11.1 11.1 11.	1.1 Emergency Horn, Emergency Assembly Area (EAA)	$\begin{array}{c} 18 \\ 18 \\ 18 \\ 19 \\ 19 \\ 19 \\ 19 \\ 19 \\$
11.1 11.1 11.1 11.1 11.1 11.1 11.1 11.	1.1 Emergency Horn, Emergency Assembly Area (EAA)	18 18 18 19 19 19 19 19 19 19 19 20 20 20 20 20 20
11.1 11.1 11.1 11.1 11.1 11.1 11.1 11.	1.1 Emergency Horn, Emergency Assembly Area (EAA)	$\begin{array}{c} 18 \\ 18 \\ 18 \\ 19 \\ 19 \\ 19 \\ 19 \\ 19 \\$
11.1 11.1 11.1 11.1 11.1 11.1 11.1 11.	1.1 Emergency Horn, Emergency Assembly Area (EAA)	$\begin{array}{c} 18 \\ 18 \\ 18 \\ 19 \\ 19 \\ 19 \\ 19 \\ 19 \\$
11.1 11.1 11.1 11.1 11.1 11.1 11.1 11.	1.1 Emergency Horn, Emergency Assembly Area (EAA). 1.2 Earthquake 1.3 Fire 1.4 Flood 1.5 Lost Bather/Boater 1.6 Lost camper 1.7 Personal Accident 1.8 Severe Weather/Storm 1.9 Limitations to activities due to extreme weather 1.10 Other Hazardous Weather Conditions 1.11 Power Lines Down 1.12 Chemical or Unknown Substance Leak/ Spill 1.12 Chemical or Unknown Substance Leak/ Spill 1.13 Before Camp 3.1 Before Camp 3.2 During Camp	$\begin{array}{c} 18 \\ 18 \\ 18 \\ 19 \\ 19 \\ 19 \\ 19 \\ 19 \\$
11.1 11.1 11.1 11.1 11.1 11.1 11.1 11.	1.1 Emergency Horn, Emergency Assembly Area (EAA)	$\begin{array}{c} 18 \\ 18 \\ 18 \\ 19 \\ 19 \\ 19 \\ 19 \\ 19 \\$
11.1 11.1 11.1 11.1 11.1 11.1 11.1 11.	1.1 Emergency Horn, Emergency Assembly Area (EAA). 1.2 Earthquake 1.3 Fire 1.4 Flood 1.5 Lost Bather/Boater 1.6 Lost camper 1.7 Personal Accident 1.8 Severe Weather/Storm 1.9 Limitations to activities due to extreme weather 1.10 Other Hazardous Weather Conditions 1.11 Power Lines Down 1.12 Chemical or Unknown Substance Leak/ Spill 1.12 Chemical or Unknown Substance Leak/ Spill 1.13 Before Camp 3.1 Before Camp 3.2 During Camp	$\begin{array}{c} 18\\ 18\\ 18\\ 18\\ 19\\ 19\\ 19\\ 19\\ 19\\ 19\\ 19\\ 20\\ 20\\ 20\\ 20\\ 20\\ 20\\ 20\\ 20\\ 20\\ 20$



13.1.1	Shooting Sports Area	
13.1.2	Scoutcraft Area	
13.1.3	Handicraft Area	
13.1.4	COPE/Climbing Area	
13.1.5	Aquatics Area	
13.1.6	Trail To Eagle Area	
13.1.7	Ecology/STEM Area	
13.1.8	Vocational Area	
13.2 Ren	egade Program	
13.3 Firs	t Year Camper Program	
13.4 Sec	ond Year Camper Program	
13.5 Dise	cover SCUBA	
13.6 Uni	t Activity Periods	
13.6.1	Shooting Sports Area Unit Activities Offered	
13.6.2	Scoutcraft Area Unit Activities Offered	
13.6.3	Ecology Area Unit Activities Offered	
13.6.4	Handicraft Area Unit Activities Offered	
13.6.5	COPE/Climbing Area Unit Activities Offered	
13.6.6	Aquatics Area Unit Activities Offered	
13.6.7	Sports Field Unit Activities Offered	
13.7 Can	np-wide Activities	
13.7.1	Opening Campfire	
13.7.2	Camp-wide Festival	
13.7.3	Order of the Arrow Show, Call Out and Camp-wide Cracker Barrel	
13.7.4	Closing Campfire	
13.7.5	Scoutmaster Horseshoe Tournament	
13.7.6	Adult Leader Appreciation Dinner	
14 Forms	& Documents	
14 FOILIS		



1 Role of the Scoutmaster

As Scoutmaster, you have a key role at camp. The staff at Price Sanders Scout Reservation is eager to assist you in planning program and tending to your units needs during your stay. Below is a list of your duties as a Scoutmaster before and during Winter Camp.

1.1 Before Camp

- Read this guide thoroughly. Be aware of its contents. Share contents with the Senior Patrol Leader and supporting adult leaders.
- Meet with each Scout attending Winter Camp to determine their plan for advancement. Guide your Scouts in making decisions that meet age-appropriate advancement needs.
- Hold a parent information night about Winter Camp. Monitor each Scout's registration and fees payment.
- Complete online unit registration beginning on August 31st, 2022. Reminder: Last year's Winter Camp sold out in less than an hour. We expect that the 2022 Winter Camp will sell out in the same time. To ensure your unit's participation, please be prepared to register at 9:00 am on August 31st, 2022.
- Alert the Camp Director of any food allergies via e-mail no later than December 2nd, 2022. (bruce.hassy@scouting.org)
- Inspect each adult/youth medical form to ensure that it is up to date and completed to the standards specified in this guide. For faster check-in, bring your unit's Health & Medical Records to the Scoutmaster/Senior Patrol Leader Camp Planning Meeting at Camp Miles on Thursday, December 8th, 2022 at 7 p.m). Always submit copies of all medical forms to the camp, never originals.
- Review Check-in/Check-out procedures with Scouts and parents prior to arrival to camp. Please encourage carpooling.
- Attend the Scoutmaster/Senior Patrol Leader Camp Planning Meeting at Camp Miles on Thursday, December 8th, 2022 at 7 p.m. Units attending this meeting will have first choice for scheduling unit activities. Out of council units may attend this meeting by conference call.

1.2 During Camp

- The primary adult unit leader and the Senior Patrol Leader may arrive in camp anytime between 7 a.m. and 9:30 a.m. on December 26th. <u>One</u> vehicle may tow your unit trailer to your campsite. The vehicle must be parked in the main parking lot no later than 12 noon. Vehicles will not be allowed in the campsites while Winter Camp is in session.
- The primary adult unit leader and Senior Patrol Leader should attend the 9:30 a.m. Leader Meeting on December 26th to be briefed about unit check-in procedures.
- Meet with the Camp Business Manager on December 26th to reconcile your account and confirm your roster. This will take place immediately after the Leader Meeting.
- Meet with your campsite commissioner daily while in camp. Your campsite commissioner is your liaison for equipment needs and campsite issues.



- Review with your unit the Fire Guard Chart, Dining Hall Waiter Roster, Daily Campsite Inspection Checklist, all campsite bulletin board materials and trading post times. Refer any questions to your campsite commissioner.
- Close your camp experience by following the close-out procedures in this guide.
- Return all borrowed equipment to your campsite commissioner.
- Pick-up all medications from the Medical Lodge before your departure from camp.
- Pick-up all advancement paperwork from the Administration Building before your departure from camp.
- Fill out the Camp Evaluation Form at the end of Winter Camp.

2 Role of the Senior Patrol Leader

The Senior Patrol Leader is the primary leader while camp is in session. Listed below are his/her responsibilities before and during Winter Camp.

2.1 Before Camp

- This Leader Guide is also the Senior Patrol Leader's manual for Winter Camp. Read this guide thoroughly. Be aware of its contents.
- Before your unit registers for Winter Camp online meet with the members of your troop/patrol to discuss merit badge opportunities and unit activities available at Winter Camp. These activities are scheduled at the Scoutmaster/Senior Patrol Leader Camp Planning Meeting.
- Ask an adult from your unit to complete online unit registration beginning on August 31st, 2022. Reminder: Last year's Winter Camp sold out in only one hour. To ensure your unit's participation, please be prepared to register at 9:00 am on August 31st, 2022.
- Attend the Scoutmaster/Senior Patrol Leader Camp Planning Meeting at Camp Miles on Thursday, December 8th, 2022 at 7 p.m. Units attending this meeting will have first choice for scheduling unit activities.

2.2 During Camp

- The Senior Patrol Leader may arrive in camp anytime between 7 a.m. and 9:30 a.m. on December 26th and should attend the 9:30 a.m. Leader Meeting to be briefed on unit check-in procedures.
- Attend the daily SPL meeting on the parade field at 11:30 a.m.
- Complete the Fire Guard Chart and the Waiter Roster on the bulletin board in your campsite. Ensure that all Scouts are aware of their duties and see that they are carried out.
- Make daily announcements, before breakfast, to inform troop members and adults of the day's program items and unit activities.
- Make sure the members of your troop, through your patrol leaders, observe the times for taps and reveille. Be respectful of your campsite neighbors.
- Fill out the Camp Evaluation Form at the end of Winter Camp.



3 Directions to Price Sanders Scout Reservation

3.1 Street Address for your GPS

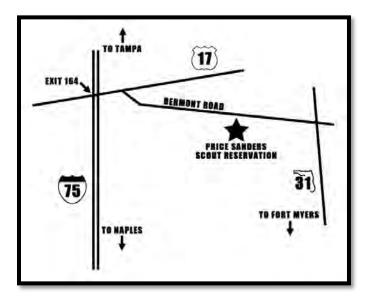
38751 Bermont Road Punta Gorda, Florida 33982

3.2 Directions from points North

- Take Interstate 75 South towards Naples
- Take exit 164 and travel East on US 17 toward Arcadia for 1.5 miles.
- Turn right onto Bermont Road/County Road 74 and follow for approximately 12 miles.
- Price Sanders Scout Reservation will be on the right.

3.3 Directions from points South

- Take Interstate 75 towards Tampa
- Take exit 141 to merge onto State Road 80 East toward La Belle and follow for 2.9 miles.
- Turn left onto State Road 31 North and follow for 16.9 miles.
- Turn left onto Bermont Road/County Road 74 and follow for approximately 4 miles.
- Price Sanders Scout Reservation will be on the left.





4 Contact Information

4.1 Contacting Campers

The Camp Commissioner Corps offers an e-mail print and delivery service while camp is in session. E-mails are printed, folded, stapled and then placed into the unit mailbox at the camp Administration Building. All other routine contact should be done through your unit leader.

Camper e-mail instructions: Email address: <u>pssrcampersmail@gmail.com</u> Please include your Scout's name and unit number in the subject line.

4.2 Key Camp Staff Contact Information

Camp Director Bruce Hassy 239-936-8072 x117 Office 239-784-0843 Cell bruce.hassy@scouting.org

Co-Program Director Shannon McMahon <u>pssrprogdirector@gmail.com</u>

Co-Program Director Jason Wolfe wolfe.14@live.com Business Manager Gus Fruauff swflactivityreg088@gmail.com

Camp Commissioner Nikki Chadwick parrishpack146nc@yahoo.com mailto:pssrcommissioner@gmail.com Camp Health Officer Lorraine Martins pssrmeddirector@gmail.com



5 Winter Camp Dates to Remember

12/2/22:	Registration/Merit Badge Selection deadline (no registration drops/adds after this date)
12/2/22:	Payment Deadline, all fees are due to Council Service Center
12/8/22:	Scoutmaster/SPL Pre-Camp Planning Meeting (Camp Miles Dining Hall, 7 p.m.)
12/26/22 - 12/30/22:	Winter Camp in session

6 Fee Schedule

A **\$50** non-refundable deposit, per youth camper, is due at online registration. Registration will be limited to the first 350 campers. The balance of registration and all other fees must be paid to the Council Service Center before December 2nd, 2022. A late fee of \$25 per camper will be assessed to any registration or payment received after December 2nd, 2022.

Youth Registration w/ unit	^{\$} 145
Youth Registration Provisional	^{\$} 170
Adult Registration w/ unit	^{\$} 75
Discover Scuba Program Fee	^{\$} 125
Renegade Program Fee	^{\$} 125
Camp T-Shirt (pre-sold only)	^{\$} 12
Extra Patch	\$4

Make all checks payable to: Southwest Florida Council, BSA 1801 Boy Scout Drive Fort Myers, Florida 33907

Southwest Florida Council Service Center Phone Numbers: Voice: (239) 936-8072, Fax: (239) 936-7864



6.1 What is included in my registration fee?

Your fee includes registration, one patch, all meals (starting with dinner on December 26th and ending with breakfast on December 30th) and most program supplies.

Kits required for certain merit badges are extra and are noted in the program section of this guide. Tickets for rifle and shotgun open shoots may be purchased in the trading post.

6.2 Cancellation Policy

Once registration fees have been paid, an individual may become ill or otherwise be unable to attend an event. Since the event has already incurred expenses related to the activity, event fees are nonrefundable and non-transferable.

An exception will be made if a request is received in writing or e-mail and submitted to the Southwest Florida Council Service Center by the requesting individual **no later than December 2nd, 2022.** In most cases, only a partial refund can be made. Refunds for inclement weather will be made only if the event is cancelled.

7 Campsite Assignments

Many factors go into assigning campsites during Winter Camp. The size of your troop, the medical needs of your Scouts and the timeliness of your registration will help our staff determine priority for campsite assignment. Please e-mail your top three campsite preferences to the Business Manager (swflactivityreg088@gmail.com<u>mailto:pssrcampdirector@gmail.com</u>) no later than December 2nd, 2021. NEW in 2022: The Council will no longer provide cots and tents at Winter Camp. All units will be required to bring their own tents.

8 What do I bring to camp?

We suggest that each item your Scout brings to camp be labeled with the Scout's name and troop number. This will be helpful in returning lost items. Lost and found items should be brought to the Dining Hall. At the end of this guide there is a list of recommended items each Scout should bring to camp. Please distribute this list to your Scouts and parents.

We strongly recommend leaving cell phones and electronic devices (other than cameras) at home to ensure that they are not lost or broken.

9 Medical Information

The health and safety of the Scouts and Scouters is a primary consideration at Price Sanders Scout Reservation. We provide a health lodge for minor medical care. The Southwest Florida Council supports and enforces all policies as outlined in the Guide to Safe Scouting. One or more persons trained to handle



minor accidents or illnesses will staff the Medical Lodge the entire duration of Winter Camp. Special arrangements for the treatment of more serious cases have been made with the administration of Bayfront Health Center, 809 E Marion Ave, Punta Gorda, FL 33950. In the event such treatment is required, the Scout's parents will be notified by telephone to determine their desires concerning further treatment.

9.1 Medical Screening Process

As troops arrive at camp, a medical screening is required. During this process, the camp health officer will examine the troop's medical forms (if not emailed to the health officer prior to arrival) to see that all are complete, review each camper's history, and receive any medications to be administered at the health lodge. Southwest Florida Council reserves the right to refuse admittance to any Scout or Scouter who, in the opinion of the camp health officer and the camp director, has developed any physical or medical situation that could present a hazard to the Scout or Scouter, or other campers, by being in camp.

9.2 Medical Form

Check your Troop's medical forms early. A BSA medical form for all BSA members is mandatory and available at <u>https://filestore.scouting.org/filestore/HealthSafety/pdf/680-001_ABC.pdf</u>

These forms must be completed and signed before arriving at Winter Camp. Scouts and adult leaders without a signed medical form will not be permitted to participate in activities and will be sent home. Every Scout and adult leader must submit an up to date and complete BSA Annual Health & Medical Record form in order to attend camp, no exceptions. Parts A, B and C of the medical form must be completed for all campers. Any Scout participating in the Renegade Program or Discover Scuba Program must also complete part D of the medical form.

All medical forms submitted for Winter Camp must be signed and dated by a Medical Doctor, Licensed Nurse Practitioner or Licensed Physician's Assistant on Part C within 12 months of December 31st, 2022. All medical forms submitted for Winter Camp must be signed and dated by a parent or guardian within 12 months of December 31st, 2022; this gives the camp permission to treat in the event of a medical emergency.

The BSA Annual Health and Medical Record is the only permitted form to be used for Scouts BSA/Venturing resident camp, there are no exceptions. Please work with your doctor to include all information within the BSA form and avoid using attachments.



9.3 Medications

National Boy Scouts of America policy mandates all medications at a resident camp session lasting more than 72 hours must be declared both upon the individual's arrival as well as on their medical form. Medications to be taken at camp must be turned in at the medical screening or the troop must have a secure lock box if decision is made to dispense drugs at the campsite. Medical staff will dispense medications if it is the wishes of the parent and/or troop leadership provided a Permission to Administer Form (see forms sections) has been completed and signed by the parents. Emergency medications (or other medications noted only by the health officer at check-in) are exceptions.

All medications are to be in their original containers with a doctor name, patient name, administration instructions, dosage and date on the pharmacy label (or accompanied by a doctor's note with this information on his/her stationery). If any changes occur to the information provided on the pharmacy-labeled container (or doctor's note), an updated doctor's note must be included which describes and approves such changes. Only medications listed on the medical form will be allowed. Parental permissions do not replace, supplant or alter doctors written orders on medical forms. A note from the doctor must clearly indicate when and for what reason medications are taken on an 'as needed' basis. New medications prescribed after the medical form was completed must be accompanied by a current doctor's note authorizing its use. Over-the-counter medications will be permitted only with a note from the doctor authorizing such.

9.4 EPI-Pen & Inhalers

The Southwest Florida Council requires resident camp participants under the age of eighteen who carry EPI-pens and/or inhalers to submit a parental permission form (see forms section). Scouts who need inhalers or EPI-pens should plan to keep them on their person at all times. The parental permission form should be submitted with the participant's BSA medical form to the camp health officer no later than December 2nd, 2022.

9.5 Special Dietary Needs

Campers with <u>medical related</u> special dietary needs (due to food allergies, etc.) should e-mail the Special Dietary Needs Form, found in the forms section of this leader guide, to the Camp Director (bruce.hassy@scouting.org) no later than December 2nd, 2022 to ensure that necessary substitutions are available.

9.6 Hospitals and Doctors

It is the responsibility of the troop leadership to provide transportation for Scouts requiring services from a doctor or hospital. Two-deep leadership must be maintained with the injured Scout and the Troop at camp.



At least one adult from the Troop should accompany the Scout to the doctor or hospital and are asked to take insurance forms with them. The leader must obtain the injured Scouts health record from the health lodge before going to the doctor or hospital. Parents will be notified immediately of any serious illness or injury. The camp will provide transportation only when a troop has none available.

9.7 Insurance

The Southwest Florida Council insures each of its registered Scouts and adult leaders for accidents, sickness or injury that may occur during their stay at camp. This insurance coverage is secondary, meaning that it will only cover those expenses that are not recoverable under any other policy. Out of Council units must provide written evidence of their insurance coverage through their local council or as an individual unit at the medical screening.

9.8 Key questions to check regarding medical paperwork

- Is the medical form signed and dated by a parent?
- Is the medical form signed by an MD, ARNP or PA and dated within the last 12 months?
- Are all medications listed on the medical form?
- If there have been any changes since the form was completed has additional documentation verifying the changes been attached?
- Did you keep the original medical form for your records and send a copy with the troop to camp?
- Does the form list all allergies (foods, medications, environmental)? If the participant has food allergies should e-mail the Special Dietary Needs Form, found in the forms section of this leader guide, to the Camp Director (bruce.hassy@scouting.org) no later than December 2nd, 2022 to ensure that necessary substitutions are available.

9.9 Recommended medical practices before and during camp

- Please email / bring a copy of each camper's health insurance card. This will exponentially expedite the process for medical treatment at local hospitals, if necessary.
- Make certain medication and treatment practices from home are listed exactly on the medical form signed by the doctor. Parental interpretations, permissions or practices from home are not permissible by State Law at camp if those practices are not listed by a doctor on the medical form. To be clear: our medical staff are legally bound to follow what is written by the doctor on the medical form; not what the parent instructs whether in verbal or written form.



- Units should assign one adult to be familiar with all medical matters within the unit and to handle all medical questions at check-in.
- Please make copies of all forms prior to submitting them to the Southwest Florida Council.

10 Policies and Procedures

10.1 Telephone Use and Messages

If we receive an incoming call at the Administration Building, a message will be placed in your unit's mailbox. In the case of emergency, the message will be hand delivered. The contact numbers of camp key staff are for emergency or business use only. **Please discourage your Scout's parents from the need for daily updates.** "No news is good news" works best.

10.2 Cell Phone Usage

Cell phone usage is limited to adults only at PSSR. Cell phones may never be used in sight/sound of youth under the age of 18. Cell reception at PSSR is very poor, and thus, we discourage use of cell phones completely. Consult the Camp Director for further information or questions.

10.3 Radios and Walkie-Talkies

The use of citizen band radios is permitted in camp. Use of two-way or ham radios must be approved in advance by the Camp Director as they might interfere with camp emergency radio equipment.

10.4 WiFi for Adult Leaders

Adult Leaders will find Wi-Fi available in the Scoutmasters' Lounge. Leaders are responsible for providing their own computer/device which can access the Wi-Fi service. If any Scout is found utilizing the Wi-Fi at any time, even with an adult present, the router will be turned off. Similar to the cell phone and smoking policies, Wi-Fi usage is never to include Scouts. When possible, please use the internet in a way which will least interfere/distract other scheduled meetings and activities.



10.5 Prohibited Items

- Alcohol possession
- Firearms, weapons
- Fireworks, loud noisemakers, canons
- Drugs/un-prescribed medications (not from Camp Nurse)
- Unauthorized generators
- Unauthorized vehicles of any kind
- Unauthorized bikes or bikes w/o proper safety gear
- Chainsaws
- Logos, slogans, designs that conflict with Scouting ideals
- Pets of any kind
- Open-Toed Footwear

10.6 Southwest Florida Council Knife Policy

Folding knives with a blade length not exceeding 3 ¹/₂" are appropriate for legal and practical uses at Southwest Florida Council activities including resident camp. Sheath knives, knives with fixed blades of any length, machetes, bayonets, swords, cleavers, death stars, stilettos and switchblades are not allowed for youth or adult use at Southwest Florida Council functions. The only exception to this rule is the use of a chef's knife for the sole purpose of food preparation.

10.7 Stoves, Lanterns and Fuels

Due to the extreme danger involving storage of fuels used in camping lanterns/stoves, you must make arrangements with your Campsite Commissioner to store fuels in a safe place. Lanterns may not be hung in tents. Use of lanterns and stoves must be used under adult supervision. <u>NO FLAMES IN</u> <u>TENTS.</u>

10.8 Wild Animals at Camp Miles/Price-Sanders Scout Reservation

Price-Sanders Scout Reservation Scout Reservation is a part of the Fred C. Babcock/Cecil M. Webb Wildlife Management Area and is home to many species of wild animals, from field mice to Florida panthers. To maintain safety for all, we mandate all campers/leaders observe these guidelines:

- No food in tents at any time
- Be careful of non-foods w/curious scents
- Never feed animals nor leave food for them

Any abnormally acting animal should be reported to the Administration Building immediately. Keep away from such animals regardless of size.



10.9 Campsite Cleanliness

Our commissioner staff will provide training and supplies for the purposes of keeping your campsite and shared camp facilities clean. Each campsite will be monitored daily for health & safety trends and upkeep.

10.10 Trash Cans and Trash Pick-up

Please help keep our camp clean. A trash can with bags is provided at each campsite. Please leave tied trash bags by the road so it can be emptied. This will also keep wild animals from coming into your campsite. Trash is picked up after breakfast each day. Trash cans are also located throughout camp. Recycling containers are marked and provided throughout camp.

10.11 Shower Houses and Bathrooms

Two shower facilities are available in camp:

- Central Shower Building behind the Dining Hall
- Pool House Showers on the west side of the Pool House

Please remember to leave the shower facilities better than you found them. A duty roster will be issued which assigns various troops/crews the task of cleaning central facilities on the last day of camp. A Scout is clean.

10.12 Footwear

Bare feet are only allowed in your tent, the shower, in a boat or in the pool facility. Everywhere else you must wear closed-toed shoes.

10.13 Smoking

Smoking is reserved for adults ages 18 and older. Smoking may never be within sight, smell or knowledge of a youth. Smoking may never take place in a building or tent. This policy applies to e-cigarettes as well.

10.14 Youth/Leaders with Disabilities

Any special accommodation request must be made in writing by December 2nd, 2022. The Southwest Florida Council will do its best to assist with special needs but can make no guarantees.



10.15 Are you in shape for camp?

You will be required to pack your personal gear to your assigned campsite. We do not provide or encourage any alternative means of getting around camp other than by foot. Any exception to this policy must be discussed and authorized by the Camp Director in writing by December 2nd, 2022.

10.16 Lost and Found

Please label all of your gear with name and troop number. The camp is not responsible for lost or stolen items. Lost and found items are collected at the Administration Building. When camp ends, items are sent to the Council Service Center in Fort Myers.

10.17 Buddy System

We always use the buddy system at Price-Sanders Scout Reservation. This is a great chance to make new friends and stay safe.

10.18 Promotional Photos

We are always taking photos and video throughout the session for camp promotional purposes. If you or any member of your unit has objections, please notify the Camp Director by December 2nd, 2022. If your troop is willing to share pictures, we would love to have a copy of them. We're always looking for pictures that capture our staff and campers in action.

10.19 Damage, Graffiti & Vandalism

There is to be no defacement or unauthorized alteration of buildings, picnic tables, tents, trees, structures or equipment in camp. The repair of all damage will be charged at an hourly rate of \$50/hour plus materials. Charges for damage/vandalism must be paid before checkout.

10.20 Commissioner Service

Your campsite commissioner is your host. The camp commissioner staff will make daily campsite visits to conduct your campsite inspection. Please offer suggestions, ask questions and seek advice. Our goal is to help you deliver the best possible outdoor program to your troop.

10.21 Quartermaster Store and Supplies

The camp commissioner staff can provide you a list of items available at the Quartermaster Store located behind the trading post.



Toilet paper may be obtained from either your Commissioner or the Dining Hall Steward. Other cleaning supplies, American flags, brooms, axes, saws and service project tools are available from your Commissioner. All unused supplies and loaned equipment must be returned before checkout. Please check the Unit Packing List for suggested items to bring from home.

10.22 Troop and Patrol Flags

Don't forget to bring your troop flag to camp. Your troop will assemble behind your troop flag three times each day on the parade field. Patrol flags are also encouraged.

10.23 Camper Departure or Dismissal

The Camp Director must be notified if a camper leaves camp, for any reason, before the end of the week. Please make arrangements to gather advancement paperwork for early departures.

10.24 Trading Post

Price-Sanders Scout Reservation has a trading post supplied with a wide selection of items.

- Toiletries
- Camping equipment
- T-shirts, hats, patches
- Snacks and ice cream
- Mosquito nets, bug repellent
- Soda and juice drinks
- Dutch oven class tickets
- Rifle range tickets
- Shotgun range tickets

10.25 Parking and Vehicles in Camp

Carpooling is highly encouraged. All vehicles must park in the main parking lot. Do not block or park alongside roadways. The speed limit on the main camp road is 20 mph and 10 mph on all other roads in camp. Campers under age 18 need written permission to have a vehicle in camp.

10.26 Quiet Hours, Reveille and Taps

A Scout is courteous. Quiet hours are from 10:00 pm - 7:00 am. Taps is at 10:00 pm each evening. All Scouts should remain in the campsite until reveille. Leaders are responsible for their unit's conduct. If your troop plays reveille or taps, it must be sounded at 7:00 am and 10:00 pm respectively.



11 Health and Safety

11.1 Emergencies in Camp

The camp staff has undergone extensive training to prepare for emergency situations that might arise in camp. The camp has emergency phone numbers posted near all building entrances; FM radio communication throughout the reservation; a written agreement with the local emergency service providers; fire equipment and first aid material and a working relationship with the local Sherriff's Department and the Fire Department. If you have any questions about procedures after reading this section of the manual, please ask. During an emergency your responsibility is for your unit.

11.1.1 Emergency Horn, Emergency Assembly Area (EAA)

When you hear one, long continuous sound from the camp siren (between three and five minutes in duration), please assemble your unit immediately on the parade ground.

Once assembled, please take a head count and send a junior leader to report attendance to the staff member in charge next to the parade field flagpole. The staff member in charge will provide further instructions to the junior leader to share with your unit.

Please stay in the Emergency Assembly Area until the all clear signal is given (three steady 5 second blasts from the siren).

If you hear the camp siren give a 15 second blast, the Thor-Guard lightning prediction system has been triggered and you must cease program and move to a grounded shelter. All hard-roofed pavilions and camp building are grounded shelters.

Please stay under hard shelter until the all clear signal is given (three steady 5 second blasts from the siren).

11.1.2 Earthquake

- 1. First check your surroundings for dangerous situations.
- 2. Avoid hazards such as falling debris, fallen utility lines or cracked water/gas pipes
- 3. Proceed immediately to an open area free of hazards; vacate buildings; stay away from glass windows/doors. If you must remain in a building, proceed to a reinforced area.
- 4. Following earthquake, units proceed to emergency assembly area; take attendance; send junior leader to staff member at the flagpole with a two-way radio, report unit status; further instructions will follow.

11.1.3 Fire

1. Mobilize your unit in a safe area. Send someone to the Administration Building to report the location of the fire.



- 2. Fire-fighting tools are located in each campsite. We do not want youths/units fighting fires.
- 3. Proceed to emergency assembly area; take attendance; send junior leader to staff member at the flagpole with a two-way radio, report unit status; further instructions will follow.
- 4. Check your Fire Guard Chart provided at camp for further details.

11.1.4 Flood

- 1. Mobilize your unit in a safe area.
- 2. Proceed to emergency assembly area; take attendance; send junior leader to staff member at the flagpole with a two-way radio, report unit status; further instructions will follow.

11.1.5 Lost Bather/Boater

- 1. Upon hearing the emergency horn, report to the emergency assembly area and check attendance.
- 2. Send a junior leader to a staff member at the flagpole and report attendance.
- 3. Stay at the emergency assembly area until all clear is given.

11.1.6 Lost camper

- 1. Report situation to the administration building immediately.
- 2. The Camp Director/Program Director will provide further instructions.

11.1.7 Personal Accident

- 1. Give immediate first aid.
- 2. Report accident to Health Lodge.
- 3. Medical Officer will administer further first aid and complete the Incident Information Report.

11.1.8 Severe Weather/Storm

- 1. If you hear the camp siren give a 15 second blast, the Thor-Guard lightning prediction system has been triggered and you must cease program and move to a grounded shelter. All hard-roofed pavilions and camp building are grounded shelters.
- 2. Please stay under hard shelter until the all clear signal is given (three steady 5 second blasts from the siren).

11.1.9 Limitations to activities due to extreme weather

Always notify the Camp Staff if you wish to cancel an activity. We will create a safe alternative for you.



- **11.1.9.1** Aquatics: All waterfront activities will be suspended under the direction of the Aquatics Director or their designee at the signs of impending thunder and lightning storms. All campers, volunteers and staff will leave the waterfront safely under the direction of the staff. The Aquatics Director will open aquatic program activities when deemed safe.
- **11.1.9.2 Boating, sailing and kayaking:** All boating, sailing and kayaking activities will be suspended under the discretion of the Aquatics Director or staff leader in charge due to pending lighting storms or unsafe wind. Campers and volunteers will follow the directions of the staff member in charge to bring boats ashore. Program will reopen when the Aquatics Director feels conditions are safe.
- **11.1.9.3 COPE and Climbing Tower:** At the direction of the COPE/Climbing Director, the climbing tower and high and low elements will be evacuated pending severe electrical and lightning storm. Participants will follow the directions given by COPE Department staff. Program will reopen when deemed safe by the COPE/Climbing Director.
- **11.1.9.4 Hiking and outpost camping:** Weather conditions will be checked prior to starting the trip. Seek shelter from open areas during electrical and lightning storms. Be aware of dangerous dead trees and branches during high wind alerts when picking campsites.

11.1.10 Other Hazardous Weather Conditions

Special consideration must be given to atmospheric conditions that may affect campers and staff. You will be alerted to any changes in schedule and program when the following conditions exist:

- 1. Extreme temperatures or high humidity.
 - a. Strenuous activities will be suspended and extra time at the waterfront will be made available.
- 2. Severe weather warnings:
 - a. Administration staff will monitor weather warnings. Commissioner staff will advise leaders.

11.1.11 Power Lines Down

If you discover electrical wires on the ground:

- 1. Keep all people at least 50 feet from the wire. Follow protocol for a serious accident.
- 2. Call or send two runners to the Administration Building to report the incident and location.
- 3. Do not touch the wires.
- 4. If injury has resulted, do not move the person until the wire can be safely moved away from the person.

11.1.12 Chemical or Unknown Substance Leak/ Spill



Care should be taken when confronted with any unknown material, and they should be taken very seriously. Typical hazard areas at Scout camp could include but not limited to: kitchens, roadways and parking lots.

If you discover an unknown substance (leak, spill or container), gasoline leaking from a vehicle, the odor of LP gas leaking from a tank:

- 1. Clear the area for at least 100 feet in all directions, moving people to the leeward side of the material. Keep all people away.
- 2. Send two runners to advise the camp administration.
- 3. The camp administration will alert the Camp Director, the Camp Ranger and local emergency response personnel to handle the incident.

If you discover gas leaking from a pressurized cylinder:

- 1. Clear the area for at least 1,000 feet, evacuating any adjacent structures.
- 2. Send two runners to alert the office about the LP gas leak.
- 3. Assure that the area remains clear until help arrives.
- 4. The camp administration will alert the Camp Director, Ranger and emergency response personnel.

11.2 Encounters with Wildlife

Price-Sanders Scout Reservation covers roughly 1,300 acres and offers a wide range of exciting adventures, including the opportunity to observe many types of birds, fish and wildlife. Undoubtedly the opportunity to observe these animals will provide lifetime memories.

Seeing them in their natural habitat is always a pleasure, but it is wise to remember that they are the permanent residents of the camp while you are the visitor. Treat them with respect; give wildlife enough space so it will not feel threatened by your presence. Most conflicts between people and wildlife are linked to careless handling of food or garbage.

In the event you are injured, provide first aid then please report to the Health Lodge immediately. For additional information or assistance contact your reservation director or camp ranger.

11.3 Home Sickness

Studies have shown that 83% of campers between the ages of 8 and 16 will become homesick during some point of their stay at camp. Homesickness can take many forms including headaches, sore throats, not eating or crying. It is important for adult leaders to be prepared for the possibility of one of their Scouts becoming homesick. Please consider the following:



11.3.1 Before Camp

- First and Second year Scouts are the most likely to become homesick during camp. Try to include them on at least two or three weekend camping trips before coming to winter camp. Not only does this provide Scouts with the valuable experience of being away from home, but it also allows them to get to know those in their unit better.
- Provide time during meetings for Scouts to discuss what camp is like with peers and troop leaders.
- Encourage parents calmly reassure their child and discuss camp with them ahead of time.
- Remind parents not to offer sentiments like, "Honey, if you don't like camp, you can always call us and we'll come get you."

11.3.2 During Camp

- Our staff is trained to deal with homesickness. We are happy to help.
- Try to separate homesick campers, homesickness is contagious.
- Try to determine what is bothering your Scout. Children can get homesick for various reasons including missing their parents, not liking the food, being picked on or not sleeping well. Once you discover exactly what is bothering your Scout you can work to fix it. The solution most often does not involve giving them what they want. Consult the camp staff for assistance/advice. Remember, they came to camp to learn how to be independent.
- Slow times can be the toughest for homesick campers. They tend to focus on being homesick and this can make things worse. Try to keep your Scouts busy.
- Don't make promises that you can't keep. This will only compound the problem. Don't offer bribes to Scouts for staying in camp, this sends the wrong message to children. The real reward should be the pride and confidence of surviving the week. Also please consult the staff before using the phone for any homesick emergency.
- Be sure not berate or tease Scouts for feeling homesick. These are legitimate emotions and must be respected as such.
- In most cases, the first and second nights are the most homesick-prone at winter camp.



12 Dining Hall

We want to make sure your dining experience during camp is enjoyable. We try to make the meals satisfying and with variety. Staying on a tight meal schedule is always challenging. We ask for your cooperation in following instructions and being on time.

We also will do our best to accommodate any special dietary needs that arise. Giving us advance notice of special diets is recommended. You are free to bring your own special dietary foods and arrange to store them in the kitchen by coordinating with the kitchen staff upon your arrival.

During the check-in tour, you will be required to attend the dining hall orientation where your unit will get their table assignment and be given the general rules of the dining hall. The Dining Hall Steward is in charge of giving directions to waiters and participants during all meals.

ALL MEALS WILL BE SERVED FAMILY STYLE. This may be a new concept for some, so your patience and cooperation is needed. All meals are portioned to accommodate 10 people at each table. There will be no seconds available. All your portions for the main dish and sides will be brought to your table by your table waiter for that meal. It is important that you portion equally among all 10 members of your table. It may be necessary to split up your troop to an adjacent table to accommodate the 10 person per table requirement. *Should your table have leftover portions during any meal, please offer them to an adjacent table.*

After the meal, clean-up instructions will be given by the Dining Hall Steward. Additional details will be given during your dining hall orientation.



13 Planning Your Program

The Southwest Florida Council's goal is to support the troop in meeting the aims of Scouting by providing methods to get there. As a troop leader, your goal is to:

- Grow Scouts in moral strength and character;
- Grow responsible Citizens
- Develop Scouts in physical, mental, and emotional fitness.

The Southwest Florida Council Winter Camp can help you meet these aims by providing camp specific methods such as:

- Advancement We offer many advancement opportunities at each of our 9 program areas.
- Ideals Our program has been designed to reflect the Scout Oath, Law, Motto and Slogan. Our Camp Staff is not only expected to exude these ideals but to help instill them in our campers.
- **Patrols** PSSR expects and encourages each Troop to operate using the Patrol Method while at camp. We also take advantage of opportunities in each of our program areas to utilize the Patrol Method.
- **Outdoors** PSSR is where the outdoors meets fun!
- Adult Association Each of our program areas are led by adult leaders whose goal is to ensure that the campers in their area are having a positive experience.
- **Personal Growth** PSSR encourages all Scouts, Patrols, and Troops to participate in service projects while at camp.
- Leadership Development PSSR expects each Troop to utilize the youth-led method while at camp. All leader meetings at camp are geared towards elected Scout leaders (e.g. Senior Patrol Leaders) as well as the adult leaders.
- Uniform PSSR expects all campers to wear the appropriate uniform at all times



13.1 Merit Badge Period Sessions

Scouts can choose up to 5 merit badges to take while at camp at one of our 9 program areas. Refer to the Merit Badge Period Schedule at the back of this guide as a reference while scheduling your Scout's classes on the Double Knot online registration system. Remember, you will not be able to schedule merit badge classes until your initial \$50 per camper deposit has been paid online.

13.1.1 Shooting Sports Area

Archery Merit Badge



Periods Offered: Max. Class Size: Prerequisites: Supplies Needed: Additional Fee: Recommended For: Notes:

Rifle Shooting Merit Badge



Periods Offered: Max. Class Size: Prerequisites: Supplies Needed: Additional Fee: Recommended For: Notes:

Shotgun Shooting Merit Badge



Periods Offered: Max. Class Size: Prerequisites: Supplies Needed: Additional Fee: Recommended For: Notes: 1-2 (Double Period), 3-4 (Double Period)
12
None
Bow String Kit, Arrow Kit
\$15 (includes all kits)
Second year campers and older
Bow string and arrow kits are presold at registration and will be issued in class.

1-2 (Double Period), 3-4 (Double Period)
10
None
None
\$15
Second year campers and older
To earn this merit badge at camp, Scouts must attend extra free shoot periods for qualifying.

1-2 (Double Period), 3-4 (Double Period)
8
None
\$25
Participants must be 13 years of age or older.
To earn this merit badge at camp, Scouts must attend extra free shoot periods for qualifying.



Fishing Merit Badge



Periods Offered: Max. Class Size: Prerequisites: Supplies Needed: Additional Fee: Recommended For: Notes:

1, 2, 3, 4 16 10 None \$0 All campers **Participants should bring personal fishing gear to camp.** A limited number of poles will be available for rent in the trading post.

13.1.2 Scoutcraft Area

Camping Merit Badge



Periods Offered: Max. Class Size: Prerequisites: Supplies Needed: Additional Fee: Recommended For: Notes:

Cooking Merit Badge



Periods Offered: Max. Class Size: Prerequisites: Supplies Needed: Additional Fee: Recommended For: Notes: 1, 2, 3, 4 16 Requirements 5e, 8d, 9a, 9b, 9c, None \$0 All campers None

1-2 (Double Period), 3-4 (Double Period)
12
Requirements 4, 6
None
\$5
All campers
None

Signs, Signals & Codes Merit Badge (NEW in 2022)



Periods Offered: Max. Class Size: Prerequisites: Supplies Needed: Additional Fee: Recommended For: Notes:

4 16 None \$0 All campers None



Orienteering Merit Badge



Periods Offered: Max. Class Size: Prerequisites: Supplies Needed: Additional Fee: Recommended For: Notes:

3 16 None None \$0 All campers None

Wilderness Survival Merit Badge



Periods Offered: Max. Class Size: Prerequisites: Supplies Needed: Additional Fee: Recommended For: Notes: 1-2 (Double Period)
16
None
None
\$0
All campers
Participants will be required to camp overnight in a shelter they constructed. This overnight outpost will take place on December 28th.

13.1.3 Handicraft Area

Basketry Merit Badge



Periods Offered: Max. Class Size: Prerequisites: Supplies Needed: Additional Fee: Recommended For: Notes: 1, 3 12 None None \$15 All campers Basketry Merit badge kits are presold at registration and will be issued in class.



2,4

Leatherwork Merit Badge



Periods Offered: Max. Class Size: Prerequisites: Supplies Needed: Additional Fee: Recommended For: Notes:

Indian Lore Merit Badge



Periods Offered: Max. Class Size: Prerequisites: Supplies Needed: Additional Fee: Recommended For: Notes:

Chess Merit Badge

Periods Offered: Max. Class Size: Prerequisites: Supplies Needed: Additional Fee: Recommended For: Notes: 6 (4:30-5:30 pm) 12 None None \$0 All campers None

Fingerprinting Merit Badge



Periods Offered: Max. Class Size: Prerequisites: Supplies Needed: Additional Fee: Recommended For: Notes: 6 (4:30-5:30 pm) 12 None None \$0 All campers None

12 None None \$15 All campers Leatherwork Merit Badge kit is presold at registration and will be issued in class.

2, 4 12 None None \$15 All campers Indian Lore Merit Badge kit is presold at registration and will be issued in class.



Wood Carving Merit Badge



Periods Offered: Max. Class Size: Prerequisites: Supplies Needed: Additional Fee: Recommended For: Notes:

1, 3 12 None \$5 All campers None

13.1.4 COPE/Climbing Area

Climbing Merit Badge



Periods Offered: Max. Class Size: Prerequisites: Supplies Needed: Additional Fee: Recommended For: Notes:

1-2 (Double Period), 3-4 (Double Period)
12
None
None
\$0
All Campers
Participants must print out the merit badge
workbook from <u>https://boyscouttrail.com/boy-</u>
scouts/merit-badges.asp prior to coming to camp.

13.1.5 Aquatics Area

Canoeing Merit Badge



Periods Offered: Max. Class Size: Prerequisites: Supplies Needed: Additional Fee: Recommended For: Notes:

1, 4 12 Successful completion of the BSA Swimmer's Test None \$0 All campers None

Kayaking Merit Badge (NEW in 2022)



Periods Offered: Max. Class Size: Prerequisites: Supplies Needed: Additional Fee: Recommended For: Notes: 2, 3 12 Successful completion of the BSA Swimmer's Test None \$0 All campers None



Small Boat Sailing Merit Badge



Periods Offered: Max. Class Size: Prerequisites: Supplies Needed: Additional Fee: Recommended For: Notes:

Swimming Merit Badge



Periods Offered: Max. Class Size: Prerequisites: Supplies Needed: Additional Fee: Recommended For: Notes:

Lifesaving Merit Badge



Periods Offered: Max. Class Size: Prerequisites:

Supplies Needed: Additional Fee: Recommended For: Notes:

Motorboating Merit Badge



Periods Offered: Max. Class Size: Prerequisites: Supplies Needed: Additional Fee: Recommended For: Notes: 2, 4
6
Successful completion of the BSA Swimmer's Test None
\$0
Participants must be 13 years of age or older.
None

3, 4 16 None None \$0 All campers None

1-2 (Double Period)
10
Swimming Merit Badge, Second & First Class
swimming requirements, Successful completion of the
BSA Swimmer's Test
None
\$0
Third year campers or older
None

1, 3

6
Successful completion of the BSA Swimmer's Test
None
\$5
Participants must be 13 years of age or older.
Additional fee covers all fuel and program expenses.



13.1.6 Trail To Eagle Area

Citizenship in the Community Merit Badge



Periods Offered: Max. Class Size: Prerequisites: Supplies Needed: Additional Fee: Age Requirement: Notes: 1 12 Requirements 2, 3, 7 None \$0 Participants must be 13 years of age or older. Participants must print out the merit badge workbook from <u>https://boyscouttrail.com/boy-</u> scouts/merit-badges.asp prior to coming to camp.

Citizenship in the Nation Merit Badge



Periods Offered: Max. Class Size: Prerequisites: Supplies Needed: Additional Fee: Age Requirement: Notes: 2 12 Requirements 2, 3, 6, 8 None \$0 **Participants must be 13 years of age or older. Participants must print out the merit badge** workbook from <u>https://boyscouttrail.com/boy-</u> <u>scouts/merit-badges.asp</u> prior to coming to camp.

Citizenship in the World Merit Badge



Periods Offered: Max. Class Size: Prerequisites: Supplies Needed: Additional Fee: Age Requirement: Notes: 3 12 Requirement 7 None \$0 Participants must be 13 years of age or older. Participants must print out the merit badge workbook from https://boyscouttrail.com/boyscouts/merit-badges.asp prior to coming to camp.



Personal Management Merit Badge



Periods Offered: Max. Class Size: Prerequisites: Supplies Needed: Additional Fee: Age Requirement: Notes:

3 12 Requirements 1, 2, 8, 10 None \$0 Participants must be 13 years of age or older. Participants must print out the merit badge workbook from <u>https://boyscouttrail.com/boy-</u> <u>scouts/merit-badges.asp</u> prior to coming to camp.

Personal Fitness Merit Badge



Periods Offered: Max. Class Size: Prerequisites: Supplies Needed: Additional Fee: Age Requirement: Notes:

Communications Merit Badge



Periods Offered: Max. Class Size: Prerequisites: Supplies Needed: Additional Fee: Age Requirement: Notes: 1 12 Requirements 1, 8 None \$0 Participants must be 13 years of age or older. Participants must print out the merit badge workbook from <u>https://boyscouttrail.com/boy-</u> <u>scouts/merit-badges.asp</u> prior to coming to camp.

2, 4 12 Requirement 5, 8 None \$0 **Participants must be 13 years of age or older. Participants must print out the merit badge** workbook from <u>https://boyscouttrail.com/boy-</u> <u>scouts/merit-badges.asp</u> prior to coming to camp.

13.1.7 Ecology/STEM Area

Nature Merit Badge



Periods Offered: Max. Class Size: Prerequisites: Supplies Needed: Additional Fee: Recommended For: Notes: 3 16 None None \$0 All campers None



2, 4

None

None

None

All campers

12

\$5

Oceanography Merit Badge



Periods Offered: Max. Class Size: Prerequisites: Supplies Needed: Additional Fee: Recommended For: Notes:

4 16 Requirement 8a, 8b or 8c None \$0 All campers None

Robotics Merit Badge



Periods Offered: Max. Class Size: Prerequisites: Supplies Needed: Additional Fee: Recommended For: Notes:

Sustainability Merit Badge



Periods Offered: Max. Class Size: Prerequisites:

Supplies Needed: Additional Fee: Recommended For: Notes: 3, 4 16 Requirements 2a (Water), 2a (Food), 2c (Energy), 2a (Stuff), 4, 5a None \$0 Second year campers or older None

Space Exploration Merit Badge



Periods Offered: Max. Class Size: Prerequisites: Supplies Needed: Additional Fee: Recommended For: Notes: 1, 3 16 None None \$10 All campers None



Soil & Water Conservation Merit Badge (NEW 2022)



Max. Class Size: Prerequisites: Supplies Needed: Additional Fee: Recommended For: Notes:

1 16 None None \$0 All campers None

Environmental Science Merit Badge



Periods Offered: Max. Class Size: Prerequisites: Supplies Needed: Additional Fee: Recommended For: Notes: 1-2 (Double Period) 16 None \$0 Second year campers or older None

13.1.8 Vocational Area

First Aid Merit Badge



Periods Offered: Max. Class Size: Prerequisites: Supplies Needed: Additional Fee: Recommended For: Notes: 1 16 None None \$0 All campers None

Emergency Preparedness Merit Badge



Periods Offered: Max. Class Size: Prerequisites:

Supplies Needed: Additional Fee: Recommended For: Notes: 3, 4 16 **Must have earned the First Aid Merit Badge prior to the start of Winter Camp** None None All campers None



Journalism Merit Badge



Periods Offered: Max. Class Size: Prerequisites: Supplies Needed: Additional Fee: Recommended For: Notes: 6 (4:30-5:30 pm) 30 None None \$0 All campers None

Welding Merit Badge



8	
Periods Offered:	1, 2, 3, 4
Max. Class Size:	8
Prerequisites:	None
Supplies Needed:	None
Additional Fee:	\$15
Recommended For:	Second year campers or older
Notes:	None

Salesmanship Merit Badge



erne Duage	
Periods Offered:	1
Max. Class Size:	12
Prerequisites:	None
Supplies Needed:	None
Additional Fee:	\$0
Recommended For:	All campers
Notes:	None

Health Care Professions Merit Badge (NEW in 2022)



Periods Offered:	2
Max. Class Size:	10
Prerequisites:	None
Supplies Needed:	None
Additional Fee:	\$0
Recommended For:	All campers
Notes:	None



13.2 Renegade Program

This is our exclusive older Scout program in which participants embark on three all-day, high adventure outings. Participants will spend one-day participating in a sampling of all of our shooting sports activities (Shotgun, Rifle, Black Powder, Tomahawks, 3D Archery), one day completing Aviation Merit Badge including an orientation flight and one day of Discover SCUBA.

Periods Offered:	1-4 (All Day Class)
Max. Class Size:	
Prerequisites:	Participants MUST be Life or Eagle rank.
Supplies Needed:	None
Additional Fee:	\$125
Recommended For:	Participants MUST be 14 years of age or older. Participants will be
	age checked prior to the start of camp. Any registered youth who is
	under the age of 14 will <u>automatically</u> be dropped from the program.
	No exceptions.
Notes:	Participants will not be able to take merit badge instruction during periods
	1-4. This program is designed exclusively for Scouts who are summer
	camp veterans and are looking for new challenges. One of the excursions
	requires off-camp transportation.

13.3 First Year Camper Program

Our First Year Camper program is led by friendly, adult instructors who will see to it that each Scout's first time at camp is a great one. Campers will be able to focus on becoming comfortable in basic camping and outdoor skills all the while having a lot of fun. Scouts will participate in activities such as swimming lessons, team building games, orienteering skills, pioneering skills, basic first aid skills, knot skills, cooking skills, and more.

This program is designed to teach your Scout the skills needed to complete many Tenderfoot requirements.

1-2 (Double Period), 3-4 (Double Period)
20
None
None
\$0
New troop members
Campers will be required to participate in a one-mile orienteering course during a unit activity period.



13.4 Second Year Camper Program

Our Second Year Camper program is led by friendly, adult instructors. Campers will be able to focus on becoming comfortable in basic camping and outdoor skills all the while having a lot of fun. Scouts will participate in activities such as swimming lessons, team building games, orienteering skills, pioneering skills, basic first aid skills, knot skills, cooking skills, menu planning and more.

This program is designed to teach your Scout the skills needed to complete many Second Class and First Class requirements.

Periods Offered:	1-2 (Double Period), 3-4 (Double Period)
Max. Class Size:	20
Prerequisites:	None
Supplies Needed:	None
Additional Fee:	\$0
Recommended For:	Tenderfoot/Second Class Scouts
Notes:	Campers will be required to take a five-mile hike during a unit activity
	period.

13.5 Discover SCUBA

Have you ever wondered what it's like to breathe underwater? If you want to find out but aren't quite ready to take the plunge into a certification course, Discover SCUBA will let you try scuba to see if you like it. While not an actual scuba certification, during the Discover SCUBA experience you'll learn how to use SCUBA equipment in our camp pool and get a 6-hour introduction to what it takes to explore the underwater world.

Periods Offered:	3-4 (Double Period)
Max. Class Size:	10
Prerequisites:	None
Supplies Needed:	None
Additional Fee:	\$125
Recommended For:	Participants must be 13 years of age or older.
Notes:	Participants must provide a completed BSA Annual Health & Medical
	Record Part D with the NAUI Medical Statement.



13.6 Unit Activity Periods

These two periods daily are your opportunity to enjoy a freestyle approach to how your unit wants to have fun. To your Scouts, a winter camp that is all merit badge classes isn't camp, its school. Units may schedule up to two unit-based activities per day on Dec. 27th, Dec 28th & Dec. 29th. These activities are listed on the a la carte menu in this section and are scheduled during the Scoutmaster/Senior Patrol Leader Camp Planning Meeting at Camp Miles on Thursday, December 8th, 2022 at 7 p.m.

13.6.1 Shooting Sports Area Unit Activities Offered

Troop Rifle Shoot (\$5/Participant) - Max. 20 participants. Troop Shotgun Shoot (\$5/Participant) - Max. 12 participants, **afternoon unit activity period only.** Troop Black Powder Rifle Demonstration (\$5/Participant) - Max. 12 participants. Tomahawk Throwing Challenge – Max. 20 participants.

13.6.2 Scoutcraft Area Unit Activities Offered

Dutch Oven Dessert Sampler – No Maximum number of participants. (\$5/Participant) Advanced Knots & Lashings - No Maximum number of participants. Geocaching Treasure Hunt - No Maximum number of participants, **afternoon unit activity period only.**

13.6.3 Ecology Area Unit Activities Offered

Robotics Discovery – Max. 16 participants.

13.6.4 Handicraft Area Unit Activities Offered

Patrol Flag Construction - No Maximum number of participants. Native American Pow Wow - No Maximum number of participants. Leather Belt Making – Max. 25 participants. (\$20/Participant)

13.6.5 COPE/Climbing Area Unit Activities Offered

Troop Climbing Session – Max. 25 participants, afternoon unit activity period only.

13.6.6 Aquatics Area Unit Activities Offered

Assault Boats – Max. 40 participants, **afternoon unit activity period only.** Troop Boating – Max. 40 participants, **afternoon unit activity period only.** Troop Swim - No Maximum number of participants. Watermelon Scramble - No Maximum number of participants.

13.6.7 Sports Field Unit Activities Offered

Troop Volleyball Game - No Maximum number of participants, afternoon unit activity period only.



13.7 Camp-wide Activities

13.7.1 Opening Campfire

Sit back and enjoy the show at the PSSR staff entertain you at our Opening Campfire. Location: Amphitheater When: Dec. 26th, 8:15 PM

13.7.2 Camp-wide Festival

A variety of games and aquatics activities for units to enjoy with a live DJ and an ice cream social. Location: Pool, Activity Field When: Dec. 27th, 8:15 PM

13.7.3 Order of the Arrow Show, Call Out and Camp-wide Cracker Barrel

Learn all about the Osceola Lodge of the Order of the Arrow. Share in the excitement of seeing new members, who were elected by their troops, Called Out. After the ceremony, the entire camp is invited to the Dining Hall for a special cracker barrel hosted by the Lodge. Location: Amphitheater When: Dec. 28th, 8:15 PM

13.7.4 Closing Campfire

You are the star of the show. Each unit will be responsible for one song or skit to be performed during the show. All acts must be screened by the Program Director no later than Lunch on Sunday. Location: Amphitheater When: Dec. 29th, 8:15 PM

13.7.5 Scoutmaster Horseshoe Tournament

Think you can throw shoes? Here's your chance to prove it. This adult only competition is for a shot at the privilege of taking on the Camp Director & Program Director. Beat them in the finals and a steak dinner will be delivered to you in the Dining Hall that night. If you lose... let's just say the Camp Director & Program Director will never let you live it down.

Location: Horseshoe Pits next to Trading Post When: Dec. 28th, 1:15 PM

13.7.6 Adult Leader Appreciation Dinner

This catered meal is our thank you for taking time out of your busy schedule to come to camp with your Scouts.

Location: Staff Dining Tent When: December 29th, 6:00 PM.



14 Forms & Documents

The following forms and documents have been provided in this section to assist you in your camp preparations.

- 1. Winter Camp Promotional Brochure
- 2. Winter Camp Advancement Period Schedule
- 3. Daily Schedule & Camp Map Brochure
- 4. Personal/Unit Packing List
- 5. Unit Duty Roster
- 6. Special Dietary Needs Form
- 7. Campsite Inspection Form
- 8. Unit Fireguard Chart
- 9. BSA Annual Health & Medical Record Parts A, B & C
- 10. NAUI Medical Statement
- 11. Permission to Possess/Use Epinephrine Auto Injector and/or Asthma Inhaler for Emergency Care Form



WINTER CAMP F.A.Q

WHERE HS WINTER CAMPS

38751 Bermont Road, Punta Gorda, FL 33982 Price Sanders Scout Reservation

ū

WHEN IS WINTER CAMP?

December 26th - 30th, 2022

WHO SHOULD ATTEND?

SCOUT

П

RVATION NCIL

your unit is not attending, individual Scouts may register as a provisional Canaber. members are encouraged to attend. Registered Scouts BSA and Venturing tend. If

MHAT IS WINTER CAMP LIFE LIKE?

family-style in our dining hall. There are two hot water shower facilities H Camp. Meals w111 be served

HOW DO I REGISTER?

collect all payments. First check with your troop or crew adult leader to see if your unit plans to attend. Your unit's camping coordinator will register you as part of a group and

register as a provisional camper on Southwest Florida Council website. If your Troop or Crew does not plan to attend as a unit, don't worry. You can the

MBSL

Winter

C

preak?

Botne

on YOUR





Pre-bought Camp T-shirt	Renegade Program (additional fee)	DISCOVER SCUBA (additional fee)	Adult Registration	Provisional Youth Registration	Youth Registraion With Troop	2022 CAMP FEES
2 T \$	\$ 12 5	\$ 12 5	\$75	°77°	\$ 14 5	

not paid in full by December 2nd, 2022. Registration will be A \$25 late fee will be added to your balance for each camper limited to the first 350 participants.

REGISTRATION DEADLINES

Online registration begins August 31st, 2022 registration Non-refundable camper deposit (\$50/camper) due at

Registration & fee balance due before Dec. 2nd. 2022



Cancellation the activity or email (not for inclement registration fees have been ram supplies, ins., food, pa o attend an event. As the event mas le. An exception will be made ONLI er 2nd. 2022. In most cases, only



Enjoy winter break with your troop, crew or as a provisional camper. The Southwest Florida Council Winter Camp experience at Camp Miles offers a fun way to advance in Scouting.



Merit Badges: Over 40 offered, including many challenging Eagle required badges. NEW TO CAMP IN 2022 - Signs, Signals & Codes MB, Kayaking MB, Soil & Water Conservation MB, Salesmanship MB, Health Care Professions MB.

Shooting Sports: .22 rifle shooting, muzzle loading rifle shooting, shotgun shooting, archery, 3D action archery course.

Aquatics: Swimming, sailing, canoeing, kayaking, motorboating, Snorkeling BSA, Mile Swim, modern pool facility.

SCUBA: NAUI certified Discover SCUBA program offered daily.

SCOUTCRAFT: Fire building, pioneering, orienteering, Dutch oven cooking, wilderness survival and much more.

PROJECT C.O.P.E.: Team building on the low course and adventure 40 feet in the air on the high ropes course. By appointment only. Minimum 20 campers, extra fee may apply.

50 FOOT CLIMBING TOWER: Rock climbing on six challenging routes. Learn the skill of rappelling.

RENEGADE PROGRAM (Older Scout Challenge): Three full-day adventures including aviation merit badge instruction with an orientation flight in a private plane with a FAA certified instructor, a one-day shooting sports experience (Shotgun, Rifle, Black Powder, 3D Archery, Tomahawks) and a one-day Discover SCUBA experience.





FIRST & SECOND YEAR CAMPER PROGRAM: Complete over 20 requirements for the Tenderfoot, Second Class and First Class ranks. Learn the basics of the Patrol Method.

UNIT EXCURSIONS: Group rates for Disney, Busch Gardens and Universal available by request, at an additional cost. Minimum 15 youth required.

Deep sea fishing is available to units on a first come, first serve basis. Additional fee applies. Scheduling may interfere with other program offerings or merit badge instruction.

Registration opens August 31st, 2022 at 9 am. Space is limited. Register online at: WWW.SWFLCOUNCILBSA. org



2022 Winter Camp Advancement Period Schedule

Merit Badge / Award	Capacity/ Period	9:00 - 10:00A	10:15 - 11:15A	1:00 - 2:00P	2:15 - 3:15P	4:30 - 5:30P
		Shooting	Sports			
Archery MB	12	X (Doub	le Period)	X (Doub	le Period)	
Rifle Shooting MB	10		le Period)		le Period)	
Fishing MB	16	X	X	X	X	
Shotgun Shooting MB*	8		le Period)		le Period)	
Shotgun Shooting WD	0	Scoute	,	II (Doub	le l'ellou)	
Camping MB	16	X	X	X	Х	
Cooking MB	12		le Period)		le Period)	
Signs, Signals & Codes MB (NEW in 2022)	16	A (Doub		A (Doub	X	
Orienteering MB	16			Х	Λ	
Wilderness Survival MB	16	X (Doub	le Period)	Λ		
wildemess Survivar Wild	10	Handic				
Basketry MB	12	X		X		
Leatherwork MB	12	Λ	X	Λ	X	
Wood Carving MB	12	Х	Λ	Х	Λ	
Fingerprinting MB	12	Λ		Λ		X
Indian Lore MB	12		X		X	Λ
Chess MB	12		X		X	X
Cness MB	12	CODE & C	limbing			Λ
	10	COPE & C	le Period)	V (Daal		
Climbing MB	12	`	/	X (Doub	le Period)	
	1 1	Aquat	acs			1
Discover SCUBA*	10			X (Dout	ole Period)	
Canoeing MB	12	Х			Х	
Kayaking MB (NEW in 2022)	12		Х	Х		
Small Boat Sailing MB*	6		Х		Х	
Swimming MB	16			Х	Х	
Lifesaving MB*	10	X (Doub	ole Period)			
Motorboating MB*	6	Х		Х		
	Trail To	Eagle Program	(13 years old or ol	lder)		
Citizenship in the Community MB*	12	Х				
Citizenship in the Nation MB*	12		Х			
Citizenship in the World MB*	12			Х		
Personal Management MB*	12			Х		
Personal Fitness MB*	12	Х				
Communications MB*	12		Х		Х	
		Ecolo	1			1
Nature MB	16		87	Х		
Oceanography MB	16				X	
Robotics MB*	10		Х		X	
Sustainability MB	16			Х	X	
Soil & Water Conservation (NEW in 2022)	16	Х				
Space Exploration MB	16	X		Х		
Environmental Science MB	16		le Period)	Δ		
	10	Vocatio	/		1	1
First Aid MB	16	X				
Emergency Preparedness MB	16	Λ		Х	X	
Salesmanship (NEW in 2022)	10	X		Λ	Λ	
Journalism MB		Λ				X
	30	v	v	v	v	Λ
Welding MB	8	Х	X	Х	Х	
Health Care Professionals MB (NEW in 2022)	10	6	X			
	- <u> </u>	Specialty Pro		~		1
Renegade Program***	6		X (Full Day	y Program)		
First Year Camper**	20		le Period)		le Period)	
Second Year Camper**	20	X (Doub	le Period)	X (Doub	le Period)	

 Second rear Camper**
 20
 A (Bodde renod)
 A (Bodde renod)

 * Participant must be 13 years old or older

 ** First & second year camper program participants must choose the morning or afternoon double period. Participants may then choose up to three merit badges for the remaining three open

 *** Renegade program participants must be 14 years old or older. Participants will be age checked prior to the start of camp. Any registered youth who is under the age of 14 will automatically be dropped from the program. No exceptions.

SCHEDULE PROGRAM YJIAU

SHOTGUN SHOOTING MB SHOOTING SPORTS RANGES ARCHERY MB RIFLE SHOOTING MB

FISHING MB

CAMPING MB SCOUTCRAFT AREA ORIENTERING MB COOKING MB GEOCACHING MB

HANDICRAFT LODGE

WILDERNESS SURVIVAL MB

FINGERPRINTING MB CHESS MB BASKETRY MB LEATHERWORK MB WOOD CARVING MB INDIAN LORE MB

CLIMBING TOWER

CLIMBING MB

ECOLOGY/STEM LODGE

ENVIRONMENTAL SCIENCE MB REPTILE & AMPHIBIAN STUDY MB ROBOTICS MB SUSTAINABILITY MB SPACE EXPLORATION MB OCEANOGRAPHY MB NATURE ME

FIRST YEAR CAMPER AREA

FIRE SAFETY MB FIRST YEAR CAMPER PROGRAM SECOND YEAR CAMPER PROGRAM

POOL

SWIMMING MB LIFESAVING MB DISCOVER SCUBA

ADVENTURE ISLAND (BOATING)

SMALL BOAT SALLING MB CANOEING MB ROWING MB MOTORBOATING MB

HEALTH LODGE

FIRST AID MB EMERGENCY PREPAREDNESS MB

TRAIL TO EAGLE AREA

COMMUNICATIONS MB PERSONAL FITNESS MB CIT. COMMUNITY MB PERSONAL MANAGEMENT MB CIT. NATION MB CIT. WORLD MB

DINING HALL PORCH

MUSIC MB


WELDING MB TRADING POST

ADMINISTRATION BUILDING

ADULT TRAINING CLASSES OURNALISM MB



LOCATIONS BADGE/ACTIVITY/TRAINING TIAGM



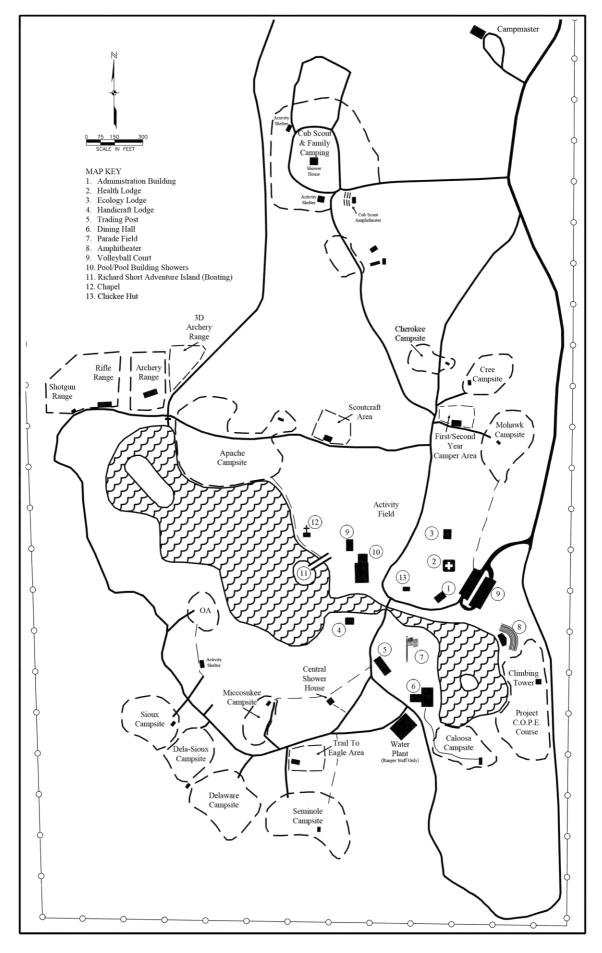




Price Sanders Scout Reservation

Southwest Florida Council, BSA 38751 Bermont Road, Punta Gorda, Florida 33982







Winter Camp Packing List

CLEARLY MARK ALL ITEMS WITH YOUR NAME AND TROOP NUMBER

Note: This equipment list is meant to serve as a guide. Use your discretion in choosing what to bring and what to leave. **Things do get broken or lost. Please plan accordingly and leave valuable items at home.**

Clothing

□ FULL SCOUT UNIFORM □ JACKET/SWEATER D PONCHO/RAIN GEAR □ RUGGED LONG PANTS □ T-SHIRTS (six or more) □ UNDERWEAR (six pair) □ TENNIS SHOES \Box SOCKS (six pair) □ SWIMMING TRUNKS □ PAJAMAS □ HAT OR VISOR □ HANDKERCHIEF □ HIKING BOOTS & HEAVY SOCKS □ OA Sash Closed toed shoes must be worn everywhere except the pool decks and lake front

CAMP NECESSITIES

SLEEPING BAG
 FLASHLIGHT WITH FRESH BATTERIES
 TEN ESSENTIALS

TOILET KIT

TOOTHBRUSH/TOOTHPASTE
SUNSCREEN
COMB AND/OR BRUSH
INSECT REPELLENT
HAND SOAP
KLEENEX
BATH TOWEL
BEACH TOWEL

SUGGESTED ITEMS

SUNGLASSES
CAMERA
COMPASS
AIR-MATRESS

MERIT BADGE ITEMS

SCOUT HANDBOOK
 MERIT BADGE CARDS
 PENCIL/PEN & NOTEBOOK
 MERIT BADGE BOOKS
 ANY MERIT BADGE PARTIAL CARDS

FOR PATROL AND/OR TROOP

CLOTHES LINE & PINS
PATROL/TROOP LIBRARY
PATROL BOXES (optional)
LANTERNS (BSA approved)
PATROL FLAGS & POLES
TROOP FLAG
CAMPSITE DECORATIONS

DON'T FORGET

CAMP MEDICAL FORM/FIREARMS/
 PROGRAM CONSENT FORM
 SPENDING MONEY (in addition to money for merit badge projects and special activities).

MONEY IN CAMP

We recommend that one of the adult leaders serve as the "banker" for each troop, holding the money for each Scout, and issuing it to him in small amounts. Most Scouts bring around \$60 to camp.

MEDICATIONS

All medications should be turned in to the Troop leadership for safe keeping during the week. Our Medical Lodge can store medications that have to be refridgerated. Please keep items like Epi-Pens and inhalers with you at all times.

A NOTICE TO ONE AND ALL:

Do not bring firearms, ammunition, bows and arrows, or fireworks to camp. Camp Policy and insurance requirements prohibit their presence on the property. They cannot be stored in campsites or used on our ranges. Thank you for your cooperation.



Price Sanders Scout Reservation Patrol Duty Roster

Troop:

Patrol:

Duty	Dec. 26	Dec. 27	Dec. 28	Dec. 29	Dec. 30
Breakfast Waiter	XX				
Lunch Waiter	XX				
Dinner Waiter					XX
Fire Warden					XX
Latrine Clean-up					
Campsite Leave No Trace					

SWFC Winter Camp

SPECIAL DIETARY NEEDS REQUEST

*This form needs to be submitted to the council no later than December 4th, 2020.

Composito (if known):		rict:
Campsite (if known):		
•		e:
Adult/Guardian Phone #:		
Adult/Parent Email:		
Type of Special Dietary Requ	uest (medical allergy,	preference, religious reasons):
Gluten Free: Lactose Free: No Dairy: Vegetarian / Vegan:	No Peanut: No Tree Nut: No Egg: No Pork:	No Soy: No shellfish: No fish: No Beef:
Specific Details and Explanation	on of Needs:	
Please explain the immediate ste that he or she is not supposed to		n if this person is accidentally exposed to the
	-	oruce.hassy@scouting.org
	-	oruce.hassy@scouting.org e special diet request and exchange infor
	ting you to confirm the	

Date Response Sent:



Price Sanders Scout Reservation Winter Camp Commissioner Inspection Worksheet

Campsite:	Unit:
Senior Patrol Leader:	Scoutmaster:
Your Commissioner:	

FIRE SAFETY	Dec. 26th	Dec. 27th	Dec. 28th	Dec. 29th	Dec. 30th
Fire Barrel filled, clear of debris, near fire circle					
Fire Circle debris cleared, barrel near, correct location					
Fireguard Chart posted & signed daily by fire warden					
Fire Tools displayed on rack, readily available					

HEALTH AND SAFETY	Dec. 26th	Dec. 27th	Dec. 28th	Dec. 29th	Dec. 30th
Latrine area cleaned (in & out), disinfectant used					
Washstand clean (in, on & around) of trash/debris					
First Aid Kit displayed and stocked, easily accessible					
Travel Area free of debris, clotheslines placed properly					
Trash Can liner inside, emptied if full					
Axe Yard – defined, safe, tools clean & safe guarded					

SCOUT-LIKE CONDITION	Dec. 26th	Dec. 27th	Dec. 28th	Dec. 29th	Dec. 30th
Bulletin Board neat, duty roster, program schedule posted					
Tents/Lean-tos neat, no trash, flaps all up or down, swept					
Campsite Entrance well kept, neat, show Scout skill					
Flags up (or down when raining), unit flags displayed					
Camp Improvements approved and a true improvement					


ENVIRONMENT	Dec. 26th	Dec. 27th	Dec. 28th	Dec. 29th	Dec. 30th
Litter site free of litter, full trash bags disposed of					
Beauty site kept as natural as possible					
Brush Piles fire wood stacked, other wood piled					
Structures neat, no markings or damage					
Assigned Service Area clean and free from litter					

TOTAL POINTS EARNED (out of 100 possible)	Dec. 26th	Dec. 27th	Dec. 28th	Dec. 29th	Dec. 30th
Commissioner's Initials					

0 = Unsatisfactory 1 = Needs improvement 2 = Fair 3 = Good enough 4 = Very good 5 = Excellent

UNIT FIREGUARD CHART

Fill out and post this chart on your campsite bulletin board.



Checked Checked Checked Checked Checked Checked OUTSIDE UNIT CAMPSITE IN A UNIT CAMPSITE steps 3 and 4 above. warden. await directions. SOUND ALARM





DROP TENTS (CANVAS ONLY) IF NECESSARY AND SAFE TO DO SO

REPORTING AND ASSEMBLY INSTRUCTIONS IN CASE OF FIRE

mendation and with the approval of local fire authorities. cedures. All exceptions, however, should be made on the recom-At some camps local changes are made in these suggested pro-

- Sound the alarm by yelling "Fire!" and then notify the first adult you see.
- then report to a camp officer or the camp fire warden
- Extinguish a fire only if it can be done quickly and easily.
- 3. When the central alarm is sounded to warn the camp, quickly mobi-
- lize in your unit. Move to your preassigned point immediately and
- A runner reports to the camp office for instructions from the camp fire
- 5. In the event of a tent fire, you can douse it with water or sand, or sim

- ply stand back and let professionals fight the fire.

- 2. Camp fire warden sounds the central alarm, and your unit follows 1. If you discover a fire anywhere in camp, report immediately to the camp office so the alarm may be sounded and fire authorities notified.
- 3. Remember: Campers should not be directly involved in the fire fighting
- process except for fires that can be quickly and easily extinguished.

and follow the instructions of our unit fire warden. In case of a fire in our campsite, we will notify Camp fire warden

Control of Flammable/Combustible Liquids and Gases in Camp

campsites under their jurisdiction ing the use of chemical-fueled stoves, lanterns, and heaters in lighting and cooking. Local councils have the option of restrictsupervision is required when chemical fuels are being used for stoves and as a result of igniting fires with liquid starters, adult the use of liquid fuel, propane, butane, etc., in lanterns and Because serious accidents can happen in connection with

- Knowledgeable adult supervision must be provided when stoves or lanterns or the lighting of chemical fuels Scouts are involved in the storing, handling, and filling of
- Battery-operated lanterns and flashlights should be used to be used inside a tent. all tentage. No chemical-fueled lantern, stove, or heater is by Scouts in camping activities, particularly in and around
- knowledgeable adult carried out under the direct supervision of a responsible and standards and the instructions of the manufacturers in be adequate ventilation. Strict adherence to the safety or for outdoor lighting. When used indoors, there mus may, when permitted, be used inside permanent buildings Kerosene, gasoline, or liquefied petroleum-fuel lanterns fueling and lighting such stoves and lanterns must be
- Empty liquid-petroleum cylinders for portable stoves be put in fireplaces or with burnable trash. and lanterns should be returned home or to base camp They can explode when heated; therefore, they must never
- prohibited. This includes damp wood, charcoal, and cer-The use of liquid fuels for starting any type of fire is



- camp equipment and camp timber. ers, do everything that can be done to ensure the safety of away equipment and leave. In fairness to next year's camption to ask at the close of each camping season as you pack Will your camp be there next season? This is a good ques-
- bad time dangerous fire season of the entire year. Spring is another camp buildings is, in many sections of the country, the most Fall, with its dry, dead leaves that often bank high around
- that your camp is fireproof year-round: Here is a checklist of things to do at all times to be sure
- Destroy greasy rags
- Be sure that doors and shutters are strong enough to keep Dispose of all combustible refuse and trash safely out trespassers, vandals, or thieves

this purpose. are easier to store and carry, and are much safer to use for emonial campfires. Solid-type starters are just as effective,

Space heaters that use chemical fuels consume oxygen ing carbon monoxide poisoning. space heaters in poorly ventilated cabins, camper trucks and must be used only in well-ventilated areas. Using The use of charcoal burners indoors can be lethal in caus and recreation vehicles can cause fires and asphyxiation

Bulk Storage and Practices

regularly. lations must conform to local regulations and must be inspected individuals and changed only by gas distributors. These instalcaps should be installed by experienced and knowledgeable these tuels. Propane or butane storage tanks and permanent given to one adult (primarily the camp ranger), who distributes pump. Keys to pumps and storage boxes or sheds should be gasoline should be stored in a properly installed fuel tank with boxes located away from buildings and tents. Large quantities of kept in well-marked safety cans and stored in ventilated locked stoves (not portable). Both gasoline and kerosene should be and control are prescribed for the limited use of kerosene. Use and training for this responsibility. Similar responsible handling boats should always be handled by someone qualified by age tenance function. Filling tanks for motors, vehicles, and motor kerosene only for outside night lights and stationary heating Storage of liquid fuel and other flammables is a camp main-



USE SAFETY CANS ONLY

Year-Round Prevention Plan

- ġ 4 Clear away dead grass or trees, ferns, leaves, bushes Stow away firewood and loose equipment that might be used by trespassers.
- <u>თ</u> Clean grease traps and dispose of the grease by burning it straw piles, and trash from buildings.
- Be sure the camp is ready for winter use. Check fuels, at a safe place or burying it in mineral earth.

7

- Develop a fire prevention plan in accordance with OSHA extinguishers, and mobile fire-fighting equipment screens for fireplaces. Inspect location of fire pails, fire wall and floor protection around heaters, and protecting
- standard 29 CFR 1910.139.

ω



HOW YOUR UNIT FIREGUARD PLAN WORKS

DUTIES

When you arrived at camp, you were oriented and trained in the use of the unit fireguard plan. It is your responsibility as a unit leader to train your Scouts in fire prevention, fire detection, reporting, and fire control. Only implement fire control techniques that can be done quickly and easily

the chart for all to see and follow. At some camps local changes are made in these suggested procedures. All exceptions, however, should be made on the written recommendation and with the Study the procedures outlined on this chart and then train your staff and youth members. Post approval of local fire authorities.

Organize to make the fireguard plan work by appointing capable fire wardens and deputies

FIRE WARDENS AND DEPUTIES

ing fires, and campfires are out at night or when no one is attending or monitoring the fire during charge of training, know where fire equipment is located, and are familiar with the unit fireguard the day. Unit fire wardens and deputies conduct fire drills at least once a week and follow the chart. They instruct all unit fire wardens and Scouts in the operation of the camp fireguard plan. tire warden. direction of the camp fire warden. They receive reports related to fire hazards daily from the duty As responsible Scouts appointed by their adult leader, the unit fire warden and his deputy are in They conduct annual inspections of fire extinguishers and check to be sure all cooking fires, heat-

must be alert and ready to evacuate and account for everyone in case of fire emergency or drill Every boy in the unit should feel responsible for fire prevention, but the unit fire patrol for each day

pression of a fire. Some examples of fire control techniques are: or not he is on the fire patrol for the day. Time is the most important element in the sup-If a small fire breaks out, the person discovering it should take immediate action, whether

- Immediately send someone to seek assistance, send a runner for help, and/or dial the camp office or 911.
- Douse fire with water or sand
- Smother fire with a lid.
- In the event of a tent fire (canvas only), simply kick out the end tent poles if it can be done sately.

that can be quickly and easily extinguished. Remember: Campers should not be involved in the fire fighting process except for fires

a guide. Campsite equipment will vary according to your camp. Results of the daily inspection In making daily inspections of the unit campsite, the unit fire warden should follow the fire-preven-tion suggestions and use the fire-fighting equipment illustrations found throughout this chart as should be posted on the chart in the space provided

PATROL FIRE WARDEN

in practice evacuation and fire prevention. The patrol leader is responsible for training his patrol in the unit fireguard plan and leading the unit

only) in case of fire. In the event of a tent fire (canvas only), you can simply kick out the end flames are not permitted in or near tents. He shows patrol members how to drop tents (canvas He checks daily to be sure all members are preventing fires and are prepared in case a fire areas where they will not spread. He verifies to see that all fires are put COLD OUT and that open breaks out. He makes sure and double-checks that fires are built only on nonburnable soil in tent poles if it can be done safely and let professionals fight the fire



Part A: Informed Consent, Release Agreement, and Authorization

Full name:

Date of birth:

Informed Consent, Release Agreement, and Authorization

I understand that participation in Scouting activities involves the risk of personal injury, including death, due to the physical, mental, and emotional challenges in the activities offered. Information about those activities may be obtained from the venue, activity coordinators, or your local council. I also understand that participation in these activities is entirely voluntary and requires participants to follow instructions and abide by all applicable rules and the standards of conduct.

In case of an emergency involving me or my child, I understand that efforts will be made to contact the individual listed as the emergency contact person by the medical provider and/or adult leader. In the event that this person cannot be reached, permission is hereby given to the medical provider selected by the adult leader in charge to secure proper treatment, including hospitalization, anesthesia, surgery, or injections of medication for me or my child. Medical providers are authorized to disclose protected health information to the adult in charge, camp medical staff, camp management, and/or any physician or health-care provider involved in providing medical care to the participant. Protected Health Information (Confidential Health Information (PHI/CHI) under the Standards for Privacy of Individually Identifiable Health Information, 45 C.F.R. §§160.103, 164.501, etc. seq., as amended from time to time, includes examination findings, test results, and treatment provided for purposes of medical evaluation of the participant, follow-up and communication with the participant's parents or guardian, and/or determination of the participant's ability to continue in the program activities.

(If applicable) I have carefully considered the risk involved and hereby give my informed consent for my child to participate in all activities offered in the program. I further authorize the sharing of the information on this form with any BSA volunteers or professionals who need to know of medical conditions that may require special consideration in conducting Scouting activities.

With appreciation of the dangers and risks associated with programs and activities, on my own behalf and/or on behalf of my child, I hereby fully and completely release and waive any and all claims for personal injury, death, or loss that may arise against the Boy Scouts of America, the local council, the activity coordinators, and all employees, volunteers, related parties, or other organizations associated with any program or activity.

High-adventure base participants:

Expedition/crew No.: ____

or staff position:____

I also hereby assign and grant to the local council and the Boy Scouts of America, as well as their authorized representatives, the right and permission to use and publish the photographs/film/ videotapes/electronic representations and/or sound recordings made of me or my child at all Scouting activities, and I hereby release the Boy Scouts of America, the local council, the activity coordinators, and all employees, volunteers, related parties, or other organizations associated with the activity from any and all liability from such use and publication. I further authorize the reproduction, sale, copyright, exhibit, broadcast, electronic storage, and/or distribution of said photographs/film/videotapes/electronic representations and/or sound recordings without limitation at the discretion of the BSA, and I specifically waive any right to any compensation I may have for any of the foregoing.

Every person who furnishes any BB device to any minor, without the express or implied permission of the parent or legal guardian of the minor, is guilty of a misdemeanor. (California Penal Code Section 19915[a]) My signature below on this form indicates my permission.

I give permission for my child to use a BB device. (Note: Not all events will include BB devices.)

 \Box Checking this box indicates you DO NOT want your child to use a BB device.



NOTE: Due to the nature of programs and activities, the Boy Scouts of America and local councils cannot continually monitor compliance of program participants or any limitations imposed upon them by parents or medical providers. However, so that leaders can be as familiar as possible with any limitations, list any restrictions imposed on a child participant in connection with programs or activities below.

List participant restrictions, if any:

□ None

I understand that, if any information I/we have provided is found to be inaccurate, it may limit and/or eliminate the opportunity for participation in any event or activity. If I am participating at Philmont Scout Ranch, Philmont Training Center, Northern Tier, Sea Base, or the Summit Bechtel Reserve, I have also read and understand the supplemental risk advisories, including height and weight requirements and restrictions, and understand that the participant will not be allowed to participate in applicable high-adventure programs if those requirements are not met. The participant has permission to engage in all high-adventure activities described, except as specifically noted by me or the health-care provider. If the participant is under the age of 18, a parent or guardian's signature is required.

Participant's signature:

Parent/guardian signature for youth:

(If participant is under the age of 18)

.....

Date: ____

Date:

Complete this section for youth participants only:

Adults Authorized to Take Youth to and From Events:

You must designate at least one adult. Please include a phone number.

Name:	Name:
	Phone:
Adults NOT Authorized to Take Youth to and From Events:	
Name:	Name:

Phone:

Phone: _



Part B1: General Information/Health History

Full name: Date of birth:		High-adventure base participants: Expedition/crew No.: or staff position:				
Age:	Gender:	Height (inches):		Weight (lbs.):		
Address:						
City:	State:	ZI	P code:	Phone:		
Unit leader:	Unit leader's mobile #:					
Council Name/No.:				Unit No.:		
Health/Accident Insurance Company:			Policy No.:			
Please attach a photocopy of both sides of the insurance card. If you do not have medical insurance, enter "none" above.						
In case of emergency, notify the	person below:					

Name:	F	Relationship:	
Address:	Home phone: _		Other phone:
Alternate contact name:		Alternate's phone:	

Health History

Do you currently have or have you ever been treated for any of the following?

Yes	No	Condition		Explain
		Diabetes	Last HbA1c percentage and date:	Insulin pump: Yes \Box $\:$ No $\:$
		Hypertension (high blood pressure)		
		Adult or congenital heart disease/heart attack/chest pain (angina)/ heart murmur/coronary artery disease. Any heart surgery or procedure. Explain all "yes" answers.		
		Family history of heart disease or any sudden heart-related death of a family member before age 50.		
		Stroke/TIA		
		Asthma/reactive airway disease	Last attack date:	
		Lung/respiratory disease		
		COPD		
		Ear/eyes/nose/sinus problems		
		Muscular/skeletal condition/muscle or bone issues		
		Head injury/concussion/TBI		
		Altitude sickness		
		Psychiatric/psychological or emotional difficulties		
		Neurological/behavioral disorders		
		Blood disorders/sickle cell disease		
		Fainting spells and dizziness		
		Kidney disease		
		Seizures or epilepsy	Last seizure date:	
		Abdominal/stomach/digestive problems		
		Thyroid disease		
		Skin issues		
		Obstructive sleep apnea/sleep disorders	CPAP: Yes 🗆 No 🗆	
		List all surgeries and hospitalizations	Last surgery date:	
		List any other medical conditions not covered above		



B1

Part B2: General Information/Health History

Full name:	High-adventure ba
Date of birth:	Expedition/crew No.: or staff position:

gh-adventure base participants:	
edition/crew No.:	
staff position:	

Allergies/Medications

DO YOU USE AN EPINEPHRINE	□ YES	🗆 NO
AUTOINJECTOR? Exp. date (if yes)		

DO YOU USE AN ASTHMA RESC	UE	□ YES	🗆 NO
INHALER? Exp. date (if yes) _			

Are you allergic to or do you have any adverse reaction to any of the following?

Yes	No	Allergies or Reactions	Explain	Yes	No	Allergies or Reactions	Explain
		Medication				Plants	
		Food				Insect bites/stings	

List all medications currently used, including any over-the-counter medications.

□ Check here if no medications are routinely taken.

□ If additional space is needed, please list on a separate sheet and attach.

Medication	Dose	Frequency	Reason			
YES NO Non-prescription medication administration is authorized with these exceptions:						

istration of the above medications is approved for youth by

Parent/guardian signature

MD/DO, NP, or PA signature (if your state requires signature)

Please list any additional information about your

Bring enough medications in sufficient quantities and in the original containers. Make sure that they are NOT expired, including inhalers and EpiPens. You SHOULD NOT STOP taking any maintenance medication unless instructed to do so by your doctor.

Immunization

The following immunizations are recommended. Tetanus immunization is required and must have been received within the last 10 years. If you had the disease, check the disease column and list the date. If immunized, check yes and provide the year received.

		au nie disease, check nie disease column and hist nie date. It minimulized, check yes and provide i			medical history:
Yes	No	Had Disease	Immunization	Date(s)	
			Tetanus		
			Pertussis		
			Diphtheria		
			Measles/mumps/rubella		
			Polio		DO NOT WRITE IN THIS BOX. Review for camp or special activity.
			Chicken Pox		Reviewed by:
			Hepatitis A		Date:
			Hepatitis B		Further approval required: Yes No
			Meningitis		Reason:
			Influenza		
			Other (i.e., HIB)		Approved by:
			Exemption to immunizations (form required)		Date:



Part C: Pre-Participation Physical

This part must be completed by certified and licensed physicians (MD, D0), nurse practitioners, or physician assistants.

Full name:	High-adventure base participants:
	Expedition/crew No.:
Date of birth:	or staff position:

You are being asked to certify that this individual has no contraindication for participation in a Scouting experience. For individuals who will be attending a high-adventure program, including one of the national high-adventure bases, please refer to the supplemental information on the following pages or the form provided by your patient. You can also visit www.scouting.org/health-and-safety/ahmr to view this information online.

Please fill in the following information:

	Yes	No	Explain
Medical restrictions to participate			

Yes	No	Allergies or Reactions	Explain	Yes	No	Allergies or Reactions	Explain
		Medication				Plants	
		Food				Insect bites/stings	

Height (inches)	Weight (lbs.)	BMI	Blood Pressure	Pulse
			/	

Eyes	Normal	Abnormal	Explain Abnormalities	Examiner's Certification I certify that I have reviewed the health history and examined this person and find no contraindications for participation in a Scouting experience. This participant (with noted restrictions):			
				True	False	Explain	
Ears/nose/throat						Meets height/weight requirements.	
Lungs						Has no uncontrolled heart disease, lung disease, or hypertension.	
Heart						Has not had an orthopedic injury, musculoskeletal problems, or orthopedic surgery in the last six months or possesses a letter of clearance from his or her orthopedic surgeon or treating physician.	
				-		Has no uncontrolled psychiatric disorders.	
Abdomen						Has had no seizures in the last year.	
Genitalia/hernia						Does not have poorly controlled diabetes.	
						If planning to scuba dive, does not have diabetes, asthma, or seizures.	
Musculoskeletal				Examiner's	s signatur	e: Date:	
Neurological				Examiner's	s printed r	name:	
Skin issues				Address:			
				City:		State:ZIP code:	
Other				Office phor	1e:		

Height/Weight Restrictions

If you exceed the maximum weight for height as explained in the following chart and your planned high-adventure activity will take you more than 30 minutes away from an emergency vehicle/ accessible roadway, you may not be allowed to participate.

Maximum weight for height:

Height (inches)	Max. Weight						
60	166	65	195	70	226	75	260
61	172	66	201	71	233	76	267
62	178	67	207	72	239	77	274
63	183	68	214	73	246	78	281
64	189	69	220	74	252	79 and over	295





MEDICAL EVALUATION AND PHYSICIAN APPROVAL FORM

Please	orint (or type

NAME		
ADDRESS		
CITY	STATE/PROVINCE	ZIP

HOME PHONE_

To the Instructor: If any condition listed on the medical history form in the student record folder is checked by the student, you are required to individually interview the student. If, as a result of the interview, you are unsure whether or not the condition is a contraindication to diver training send the student to a physician for a medical exam. In the event that referral to a physician is necessary, provide the student with this NAUI Medical Form and transfer the student's medical history and any notes to the copy to take with them to the physician.

To the Physician: This person is an applicant for training in diving with self-contained underwater breathing apparatus (SCUBA). This is an activity which puts unusual stress on the individual in several ways. A list of contraindications is on the reverse of this form for your reference.

The student applicant's medical history below was provided during the enrollment process.

Behavioral health problems Claustrophobia Agoraphobia Migraine headaches Epilepsy Ear or hearing problems Trouble equalizing pressure Sinus trouble	Bronchitis Tuberculosis Respiratory problems Back Problems Back/spinal surgery Diabetes Ulcers Colostomy	Contact lenses Dental plates Physical disability Serious injury Over 40 years old Hepatitis Regular medication Drug allergies
Severe hayfever Heart trouble High blood pressure Angina Heart surgery Asthma	Hernia Dizziness or fainting Recent surgery Hospitalized Pregnant Motion Sickness	 Alcohol or drug abuse Rejected from any activity for medical reasons Any medical condition not listed:

Notes :

PLEASE RETURN THIS FORM TO THE STUDENT APPLICANT

Please note that the medical examination form presents a choice under IMPRESSION. We can only accept unconditional approval as stated for student applicants desiring to begin or continue training. If you conclude that diving is not in the individual's best interest or that their medical condition is likely to present a probable direct threat to others, please discuss your opinion with the person and check disapproval.

IMPRESSION:

_____ APPROVAL (I find no medical conditions I consider incompatible with diving.)

____ DISAPPROVAL (This applicant has medical conditions which in my opinion clearly would constitute unacceptable hazards to health and safety in diving.)

Date	_Signature,	, MD.
Physician's Name (print)		
Address		
Phone	_	

Copyright © 2013 NAUI Worldwide



CONTRAINDICATIONS TO DIVING

This list of relative and absolute contraindications is not all inclusive. Contraindications that are absolute permanently place the diver and his diving partners at increased risk for injury or death. Relative contraindications to scuba may be resolved with time and proper medical intervention or may be intermittent. A bibliography is included to aid in clarifying issues that arise. The Divers Alert Network (DAN) physicians are available for consultation by phone (919) 684-2948 during normal business hours. For diving related emergencies call, DAN at (919) 684-9111 24 hours, 7 days a week.

OTOLARYNGOLOGICAL

Relative Contraindications:

- History of...
 - -significant cold injury to pinna
 - -TM perforation
 - -tympanoplasty
 - -mastoidectomv
 - -mid-face fracture
 - -head and/or neck therapeutic radiation -temporomandibular joint dysfunction
- Recurrent otitis externa
- · Significant obstruction of the external auditory canal
- Eustachian tube dysfunction
- Recurrent otitis media or sinusitis
- · Significant conductive or sensorineural
- hearing impairment • Facial nerve paralysis not associated
- with barotrauma
- Full prosthodontic devices
- Unhealed oral surgery sites

Absolute Contraindications:

- History of...
 - -stapedectomy
 - -ossicular chain surgery
 - -inner ear surgery
 - -round window rupture
 - -vestibular decompression sickness
- Monomeric TM
- Open TM perforation
- Tube myringotomy
- Facial nerve paralysis secondary to barotrauma
- · Inner ear disease other than presbycusis
- Uncorrected upper airway obstruction
- Laryngectomy or status post partial laryngectomy
- Tracheostomy
- Uncorrected laryngocele

NEUROLOGICAL

Relative Contraindications:

- History of...
 - -head injury with sequelae other than seizure -spinal cord or brain injury without residual neurologic deficit
 - -cerebralgasembolismwithoutresidual,
 - pulmonary air trapping has been excluded

Copyright © 2013 NAUI Worldwide

- Migraine headaches whose symptoms or severity impair motor or cognitive function
- Herniated nucleus pulposus
- Peripheral neuropathy
- Trigeminal neuralgia
- Cerebral palsy in the absence of seizure activity Absolute Contraindications:

Absolute Contraindications:

- History of...
 - -seizures other than childhood febrile seizures
 - -TIA or CVA -spinal cord injury, disease or surgery with
 - residual sequelae
 - -Type II (serious and/or central nervous
 - system) decompression sickness with
 - permanent neurologic deficit
- · Intracranial tumor or aneurysm

CARDIOVASCULAR

Relative Contraindications:

The suggested minimum criteria for stress testing is 13 MFTS.

- History of...
 - -CABG or PCTA for CAD
 - -myocardial infarction
 - -dysrhythmia requiring medication for suppression
- Hypertension
- Valvular regurgitation
- Asymptomatic mitral valve prolapse
- Pacemakers-Note: Pacemakers must be depth certified by the manufacturer to at least 130 feet (40 meters) of sea water.

Absolute Contraindications:

- · Asymmetric sepal hypertrophy and valvular stenosis
- · Congestive heart failure

PULMONARY

Asthma (reactive airway disease), COPD cystic or cavitating lung diseases all may lead to air trapping.

Relative Contraindications:

- History of ...
 - -prior asthma or reactive airway disease (RAD)*
 - -exercise/cold induced bronchospasm (EIB) -solid, cystic or cavitating lesion

• Pneumothorax secondary to: thoracic surgery *, trauma or pleural penetration*, previous over inflation injury*

- Restrictive Disease**
- (*Air Trapping must be excluded) (**Exercise Testing necessary)

Absolute Contraindications:

• History of spontaneous pneumothorax Active RAD (asthma), EIB, COPD or history of the same with abnormal PFS or positive challenge · Restrictive diseases with exercise impairment

GASTROINTESTINAL

Relative Contraindications:

- · Peptic ulcer disease Inflammatory bowel disease
- Malabsorption states
- Functional bowel disorders
- Post gastrectomy dumping syndrome · Paraesophageal or hiatal hernia

- High grade gastric outlet obstruction
- · Chronic or recurrent small bowel obstruction
- Entrocutaneous fistulae that do not drain freely
- Esophageal diverticula
- Severe gastroesophageal reflux
- Achalasia

Obesity

· Renal insufficiency

PREGNANCY

• Unrepaired hernias of the abdominal wall potentially containing bowel

METABOLIC AND ENDOCRINOLOGICAL **Relative Contraindications:**

Hormonal excess or deficiency

Absolute Contraindications:

Absolute Contraindications:

Relative Contraindications:

Absolute Contraindications:

Relative Contraindications:

Scoliosis - assess impact on pulmonary

any state of pregnancy.

HEMATOLOGICAL

Sickle cell trait

Acute anemia

Polycythemia

ORTHOPEDIC

Chronic Back Pain

Aseptic osteonecrosis

Developmental delay

• History of panic disorder

psychotropic medications

• Drug or alcohol abuse

English, 2nd edition, 1997

BIBLIOGRAPHY

BEHAVIORAL HEALTH

Relative Contraindications:

-drug or alcohol abuse

Absolute Contraindications:

Claustrophobia and agoraphobia

Active psychosis or while receiving

The Physiology and Medicine of Diving, 4th

3rd edition 1994; Diving Physiology in Plain

edition, 1993; Diving and Subaquatic Medicine,

rev. 1-04

-previous psychotic episodes

· Inappropriate motivation for scuba training

Leukemia

Amputation

History of

function

• Sickle cell disease

• Diabetics on Insulin therapy or oral

Venous gas emboli formed during decom-

pression may result in fetal malformations.

Diving is absolutely contraindicated during

anti-hypoglycemia medication

PERMISSION TO POSSESS & USE EPINEPHIRINE AUTO-INJECTOR AND/OR ASTHMA INAHLER FOR EMERGENCY CARE

ATTENTION PARENTS/GUARDIANS: This form must be completed in its entirety and signed by a parent/guardian AND physician in order for your child to carry an Epi-Pen and/or asthma inhaler with him/her while at camp.

THIS SECTION TO BE COMPLETED AND SIGNED BY PHYSICIAN:
Camper's Name:
Diagnosis requiring Epi-Pen/asthma inhaler:
Are there any other medical conditions? QYES NO
If YES, please list:
The following is about the medication and must include:
Date of order:/ / (MM/DD/YY)
Name/dose/route of medication:
Frequency/time of medication:
Does camper need assistance with administration of medication?
If YES , please describe what type of assistance is needed:
Specific recommendations for administration (what type of symptoms would indicate need for administration of this medication?):
List any special side effects, contra-indications and/or adverse reactions to be observed if the medication is administered:
List any adverse reactions that may occur to another child, for whom the above medication is not prescribed, should he or she
receive a dose of the medication:
As the child's physician, I give permission for this child to possess and use:
DEPINEPHRINE AUTO-INJECTOR DASTHMA INHALER
This child has the knowledge and skills to safely possess and use the identified medication in a camp setting.
Physician's Signature: Date:/ /
Physician's Name (printed):
Physician's Business Phone #: () Physician's Emergency Phone #: ()
Physician's Address: USA
Street City State ZIP Country

THIS SECTION TO BE SIGNED BY PARENT/GUARDIAN:

I hereby give permission for the above-named camper to keep the above-named medication in his/her possession while attending a Southwest Florida Council camp. I will also provide a second Epi-Pen and/or asthma inhaler that, by law, must be kept at the health office for emergencies.

Parent/Guardian Signature: _____ Date: _____ / /___



2022 Winter Resident Camp Adult Leader Training Opportunities

December 27th - 9:15 AM - 11:30 AM (COPE Area)

Climb on Safely S74

Climb On Safely is the Boy Scouts of America's procedure for organizing BSA climbing/rappelling activities at a natural site or a specifically designed facility such as a climbing wall or tower. Any adult Scouter who successfully completes training in Climb On Safely is entitled to wear the temporary patch, No. 8631. Participants are issued a Climb On Safely card, No. 33774, that is current for two years from the date of training. *Instructors: COPE Department*

December 28th - 9:15 AM - 11:15 AM (Admin Building)

Troop Committee Challenge WS10

Troop Committee Challenge has been developed to help troop committee members better understand their roles and responsibilities and help them deliver the promise of Scouting. The training program is designed to be delivered in a single, 2¹/₂-hour session. *Instructor: Mark Thielen (Council Training Chair)*

December 29th - 9:15 AM - 11:30 AM, 1:15 PM - 3:15 PM (Admin Building) Scoutmaster Specifics S24

Scoutmaster Position-Specific training is the BSA's initial level of training for the top leaders of Scouts BSA troops. It is designed for Scoutmasters, assistant Scoutmasters, and junior assistant Scoutmasters. However, committee members and other adults connected to a Scouts BSA troop are welcome to attend.

Instructor: Bruce Hassy (Council Director of Camping)

THE

1801 Boy Scout Drive Fort Myers, FL 33907 (239) 936-8072 www.swflcouncilbsa.org

Prepared. For Life.™

20

5.8×