



January 31st, 2021

Dear Valued Campers and Leaders,

Thank you for choosing to attend the Southwest Florida Council Cub & Webelos Resident Camp. Whether you are coming as a first-time visitor or returning as an experienced veteran, our program will deliver this promise: your pack will become much stronger for having attended our camp.

Please take time to familiarize yourself with our program and service offerings detailed in this guide. We encourage you to become familiar with our camp policies and practices so that together we can be sure our Scouts remain safe and healthy as they enjoy their activities.

The success of any camp depends on the quality of the staff. Our staff members have been selected based on their experience, training, ability to teach, love of Scouting and desire to make a lasting, positive impression on your unit. A great staff will deliver a great camp experience; ours is second to none.

As a leader bringing your pack to camp, you will be providing your Scouts with an experience that they will remember the rest of their lives. We understand there are many opportunities for your Scouts during summer break. We appreciate you choosing to spend this time with us.

Yours in Scouting,

Bruce Hassy

Director of Camping & Activities

Camp Director

Jason Wolfe

Co-Program Director

Shannan MaMah

Shannon McMahon Co-Program Director

Gus Fruauff Business Manager

1801 Boy Scout Drive Fort Myers, FL 33907 (239) 936-8072 www.swflcouncilbsa.org

Prepared. For Life.™



Table of Contents

1	Role	e of the Cubmaster	4
	1.1 1.2	Before Camp	
2	Dire	ections to Price Sanders Scout Reservation	6
	2.1 2.2 2.3	Street Address for your GPS Directions from points North Directions from points South	6
3	Con	tact Information	7
	3.1 3.2 3.3	Camp Mailing Address E-mail Print & Deliver Service Key Camp Staff Contact Information	7
4 5		dent Camp Dates to Remember	
	5.1 5.2	What is included in my registration fee? Cancellation Policy	
6 7 8	Wha	npsite Assignmentst do I bring to camp?	9
	8.1 8.2 8.3 8.4 8.5 8.6 8.7 8.8 8.9	Medical Screening Process Medical Form. Medications EPI-Pen & Inhalers Special Dietary Needs Hospitals and Doctors Insurance Key questions to check regarding medical paperwork Recommended medical practices before and during camp	. 10 . 11 . 11 . 11 . 12 . 12
9	Poli	cies and Procedures	. 13
	9.1 9.2 9.3 9.4 9.5 9.6 9.7	Telephone Use and Messages Cell Phone Usage Radios and Walkie-Talkies WiFi for Adult Leaders Prohibited Items Southwest Florida Council Knife Policy Stoves, Lanterns and Fuels	. 13 . 13 . 13 . 14
	9.8	Wild Animals at Camp Miles/Price-Sanders Scout Reservation	



9.9	Campsite Cleanliness	. 15
9.10	Trash Cans and Trash Pick-up	. 15
9.11	Shower Houses and Bathrooms	. 15
9.12	Footwear	. 15
9.13	Smoking	. 15
9.14	Youth/Leaders with Disabilities	. 15
9.15	Are you in shape for camp?	. 16
9.16	Lost and Found	. 16
9.17	Mosquito Netting	. 16
9.18	Buddy System	. 16
9.19	Promotional Photos	. 16
9.20	Damage, Graffiti & Vandalism	. 16
9.21	Commissioner Service	. 17
9.22	Quartermaster Store and Supplies	. 17
9.23	Pack and Den Flags	
9.24	Visitors, Leaving/Returning to Camp	
9.25	Camper Departure or Dismissal	. 17
9.26	Trading Post	. 17
9.27	Parking and Vehicles in Camp	. 18
9.28	Quiet Hours, Reveille and Taps	. 18
10 H	lealth and Safety	. 18
	•	
10.1	Emergencies in Camp.	
10.1		. 18
10.1	1	
10.1	.3 Fire	. 19
10.1		
10.1	.5 Lost Bather/Boater	. 19
10.1	l.6 Lost camper	. 19
10.1		
10.1	1.8 Severe Weather/Storm	. 20
10.1		. 20
10.1		
10.1	.11 Power Lines Down	. 21
10.1	.12 Chemical or Unknown Substance Leak/ Spill	. 21
10.2	Encounters with Wildlife	2.1
10.3	Home Sickness.	
10.3	.	
10.3		
	ood Service	
12 P	lanning Your Program	. 24
12.1	Advancement Period Sessions	. 25
12.1	.1 Shooting Sports Area	. 25



12.1.2	Scoutcraft Area	26
12.1.3	Handicraft Area	
12.1.4	Aquatics Area	
12.1.5	Sports	
12.1.6	Ecology/STEM Area	
12.1.7	First Aid Area	
12.2 Tige	er First Year Camper Program	35
	Activity Periods	
12.3.1	Shooting Sports Area Unit Activities Offered	36
12.3.2	Scoutcraft Area Unit Activities Offered	
12.3.3	Ecology Area Unit Activities Offered	36
12.3.4	Handicraft Area Unit Activities Offered	
12.3.5	Climbing Area Unit Activities Offered	
12.3.6	Aquatics Area Unit Activities Offered	
12.3.7	Sports Field Unit Activities Offered	
12.4 Cam	np-wide Activities	37
12.4.1	Opening Campfire	37
12.4.2	Movie Night Under the Stars	
12.4.3	Closing Campfire	
12.4.4	Adult Leader Horseshoe Tournament	
12.4.5	Adult Leader Appreciation Dinner	37
13 Forms	& Documents	38



1 Role of the Cubmaster

As Cubmaster, you have a key role at camp. The staff at Price Sanders Scout Reservation is eager to assist you in planning program and tending to your units needs during your stay. Below is a list of your duties as a Cubmaster before and during Cub/Webelos Resident Camp.

1.1 Before Camp

- Read this guide thoroughly. Be aware of its contents. Share contents with the other supporting adult leaders attending camp.
- Meet with the Den Leaders of Scouts attending camp to determine their plan for advancement. Guide your Den Leaders in making decisions that meet age-appropriate advancement needs.
- Hold a parent information night about Cub/Webelos Resident Camp. Monitor each Scout's registration and fees payment.
- Complete online unit registration beginning on January 31st, 2021. Reminder: We expect that the 2021 Cub/Webelos Resident Camp will fill to capacity. Please register as soon as your unit is ready.
- Alert the Camp Director of any food allergies via e-mail no later than June 3rd, 2021 (bruce.hassy@scouting.org).
- Inspect each adult/youth medical form to ensure that it is up to date and completed to the standards specified in this guide (*Parts A, B & C of the 2019 printing of the BSA Health and Medical Record is required for both youth and adults to attend camp*). For faster check-in, please bring your unit's medical forms to the Cubmaster/Adult Leader Camp Planning Meeting on June 3rd, 2021. Please bring hard copies of all medical forms with you to camp (always bring copies of your medical forms to camp). Parents should always retain the originals.
- Review Check-in/Check-out procedures with Scouts and parents prior to arrival to camp. Please encourage carpooling.
- Attend the mandatory Cubmaster/Adult Leader Camp Planning Meeting in the Dining Hall at Camp Miles on Thursday, June 3rd, 2021 at 7:00 p.m. Units attending this meeting will have first choice for scheduling unit activities. Out of council units may contact Bruce Hassy (bruce.hassy@scouting.org) for alternate instructions.
- Using the COVID pre-screening questions found attached to this leader guide, pre-screen all participants before traveling to camp.

1.2 During Camp

- The primary adult unit leader may arrive in camp anytime between 7 a.m. and 9:30 a.m. on Thursday, June 24th, 2021. One unit vehicle may tow your unit trailer to your campsite. The vehicle must be parked in the main parking lot no later than 12 noon. Vehicles will not be allowed in the campsites while resident camp is in session.
- The primary adult unit leader should attend the 9:30 a.m. Leader Meeting on Thursday, June 24th, 2021, to be briefed about unit check-in procedures.
- Meet with the Camp Business Manager on Thursday, June 24th, 2021, to reconcile your unit's account and confirm your roster immediately after the Leader Meeting.



- Meet with your campsite commissioner daily while in camp. Your campsite commissioner is your liaison for equipment needs and campsite issues.
- Review with your unit the Fire Guard Chart, Dining Hall Waiter Duty Roster, Daily Campsite Inspection Checklist, all campsite bulletin board materials and trading post times. Refer any questions to your campsite commissioner.
- Close your camp experience by following the close-out procedures in this guide.
- Return all borrowed equipment to your campsite commissioner.
- Pick-up all medications from the Medical Lodge before your departure from camp.
- Pick-up all advancement paperwork from the Administration Building before your departure from camp.
- Fill out the Camp Evaluation Form at the end of resident camp.



2 Directions to Price Sanders Scout Reservation

2.1 Street Address for your GPS

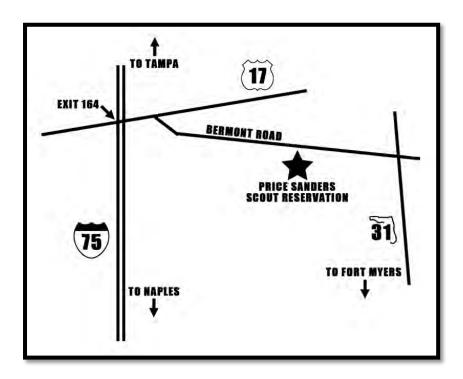
38751 Bermont Road Punta Gorda, Florida 33982

2.2 Directions from points North

- Take Interstate 75 South towards Naples
- Take exit 164 and travel East on US 17 toward Arcadia for 1.5 miles.
- Turn right onto Bermont Road/County Road 74 and follow for approximately 12 miles.
- Price Sanders Scout Reservation will be on the right.

2.3 Directions from points South

- Take Interstate 75 towards Tampa
- Take exit 141 to merge onto State Road 80 East toward La Belle and follow for 2.9 miles.
- Turn left onto State Road 31 North and follow for 16.9 miles.
- Turn left onto Bermont Road/County Road 74 and follow for approximately 4 miles.
- Price Sanders Scout Reservation will be on the left.





3 Contact Information

3.1 Camp Mailing Address

The Camp Commissioner Corps offers an e-mail print and delivery service while camp is in session. E-mails are printed, folded, stapled and then placed into the unit mailbox at the camp Administration Building. All other routine contact should be done through your unit leader.

Camper e-mail instructions:

Email address: pssrcampersmail@gmail.com

Please include your Scout's name and unit number in the subject line.

3.2 E-mail Print & Deliver Service

Want to send your child an e-mail hello? We now offer e-mail printing service! When received, our commissioners will print your e-mailed message and place it in your unit's mailbox at camp. This is a free service. Please send e-mailed messages to pssrcommish@gmail.com. You should include your child's name and pack in the subject line.

3.3 Key Camp Staff Contact Information

Camp Director

Bruce Hassy 239-990-6801 Office 239-784-0843 Cell (After June 24th) bruce.hassy@scouting.org

Program Director (Operations)

Jason Wolfe swflactivities@hotmail.com

Program Director (Planning)

Shannon McMahon
pssrprogdirector@gmail.com

Camp Commissioner

Nikki Chadwick parrishpack146nc@yahoo.com

Business Manager

Gus Fruauff swflactivityreg088@gmail.com

Camp Health Officers

Lorraine Martins pssrmeddirector@gmail.com



4 Resident Camp Dates to Remember

6/3/2021: Registration/Advancement Period Selection deadline

6/3/2021: Registration closes

6/3/2021: Cubmaster/Adult Leader Camp Planning Meeting

(Dining Hall, Camp Miles, 7 p.m.)

6/3/2021: Payment Deadline, all fees are due to Council Service Center

6/24/2021–6/27/2021: Resident camp in session

5 Fee Schedule

A \$25 deposit per camper is due at online registration. Registration will be limited to the first 350 youth campers. The balance of registration and all other fees must be paid to the Council Service Center before June 3rd, 2021. A late fee of \$25 per camper will be assessed to any registration or payment received after June 3rd, 2021.

Youth Registration with unit	^{\$} 135
Youth Registration Provisional	^{\$} 165
Adult Registration with unit	^{\$} 65
Camp T-Shirt	^{\$} 12
Extra Patch	\$4

Make all checks payable to: Southwest Florida Council, BSA 1801 Boy Scout Drive Fort Myers, Florida 33907

Southwest Florida Council Service Center Phone Numbers:

Voice: (239) 936-8072, Fax: (239) 936-7864



5.1 What is included in my registration fee?

Your fee includes registration, one patch, all meals (starting with dinner on Thursday, June 24th, 2021 and ending with lunch on Sunday, June 27th, 2021) and most program supplies.

5.2 Cancellation Policy

Once registration fees have been paid, an individual may become ill or otherwise be unable to attend an event. As the event has already incurred expenses related to the activity such as program supplies, ins., food, patches, etc., event fees are non-refundable & non-transferrable. An exception will be made **ONLY** if a request is received in writing or email (*not phone*) and submitted to the Southwest Florida Council Office by the individual **no less than 72 hrs. before the date of the event**. In most cases, only a partial refund can be made. **Refunds for inclement weather will be made only if the event is cancelled**. *No refunds will be given on Event Processing Convenience Fee*.

6 Campsite Assignments

Many factors go into assigning campsites during resident camp. The size of your pack, the medical needs of your Scouts and the timeliness of your registration will help our staff determine priority for campsite assignment. Please e-mail your top three campsite preferences to the Business Manager (swflactivityreg088@gmail.com) no later than June 3rd, 2021.

7 What do I bring to camp?

We suggest that each item your Scout brings to camp be labeled with the Scout's name and pack number. This will be helpful in returning lost items. Lost and found items should be brought to the Admin Building. At the end of this guide there is a list of recommended items each Scout should bring to camp. Please distribute this list to your Scouts and parents.

We strongly recommend leaving all cell phones and electronic devices at home to ensure that they are not lost or broken.

8 Medical Information

The health and safety of the Scouts and Scouters is a primary consideration at Price Sanders Scout Reservation. We provide a health lodge for minor medical care. The Southwest Florida Council supports and enforces all policies as outlined in the Guide to Safe Scouting. One or more persons trained to handle minor accidents or illnesses will staff the Medical Lodge the entire duration of resident camp. Special arrangements for the treatment of more serious cases have been made with the administration of Bayfront Health Hospital, 809 E. Marion Ave., Punta Gorda, FL 33950. In the event such treatment is required, the Scout's parents will be notified by telephone to determine their desires concerning further treatment.



8.1 Medical Screening Process

As packs arrive at camp, a medical screening is required. During this process, the camp health officer will examine the pack's medical forms (if not turned in at the Cubmaster/Adult Leader Camp Planning Meeting on June 3rd, 2021) to see that all are complete, review each camper's history, and receive any medications to be administered at the health lodge. Southwest Florida Council reserves the right to refuse admittance to any Scout or Scouter who, in the opinion of the camp health officer and the camp director, has developed any physical or medical situation that could present a hazard to the Scout or Scouter, or other campers, by his or her being in camp. NOTE FOR 2021 SEASON: All participants, leaders and parents will undergo a COVID temperature screening prior to entering the camp property.

8.2 Medical Form

Check your Pack's medical forms early. A BSA medical form for all youth and adult participants is mandatory and available at http://www.scouting.org/filestore/HealthSafety/pdf/whole.pdf

These forms must be completed and signed before arriving at resident camp. Scouts and adult campers without a signed medical form will not be permitted to participate in activities and will be sent home. Every Scout and adult participant must submit an up to date and complete BSA Annual Health & Medical Record form in order to attend camp, no exceptions. Parts A, B and C of the medical form must be completed for all campers (youth & adult).

All medical forms submitted for resident camp must be signed and dated by a Medical Doctor, Licensed Nurse Practitioner or Licensed Physician's Assistant on Part C within 12 months of June 27th, 2021. All medical forms submitted for resident camp must be signed and dated by a parent or guardian within 12 months of June 27th, 2021; this gives the camp permission to treat in the event of a medical emergency.

The 2019 printing of the BSA Annual Health and Medical Record is the only permitted form to be used for camp, there are no exceptions. Please work with your doctor to include all information within the BSA form and avoid using attachments.



8.3 Medications

National Boy Scouts of America policy mandates all medications at a resident camp session lasting more than 72 hours must be declared both upon the individual's arrival as well as on their medical form. Medications to be taken at camp must be turned in at the medical screening or the unit must have a secure lock box if decision is made to dispense drugs at the campsite. Medical staff will dispense medications if it is the wishes of the parent and/or pack leadership provided a Permission to Administer Form (see forms sections) has been completed and signed by the parents. Emergency medications (or other medications noted only by the health officer at check-in) are exceptions.

All medications are to be in their original containers with a doctor name, patient name, administration instructions, dosage and date on the pharmacy label (or accompanied by a doctor's note with this information on his/her stationery). If any changes occur to the information provided on the pharmacy-labeled container (or doctor's note), an updated doctor's note must be included which describes and approves such changes. Only medications listed on the medical form will be allowed. Parental permissions do not replace, supplant or alter doctors written orders on medical forms. A note from the doctor must clearly indicate when and for what reason medications are taken on an 'as needed' basis. New medications prescribed after the medical form was completed must be accompanied by a current doctor's note authorizing its use. Over-the-counter medications will be permitted only with a note from the doctor authorizing such.

8.4 EPI-Pen & Inhalers

The Southwest Florida Council requires resident camp participants under the age of eighteen who carry EPI-pens and/or inhalers to submit a parental permission form (see forms section). Scouts who need inhalers or EPI-pens should plan to keep them on their persons at all times.

8.5 Special Dietary Needs

Campers with medical related special dietary needs (due to food allergies, etc.) should contact the camp director (bruce.hassy@scouting.org) no later than June 3rd, 2021 to ensure that necessary substitutions are available.

8.6 Hospitals and Doctors

It is the responsibility of the pack leadership to provide transportation for Scouts requiring services from a doctor or hospital. Two-deep leadership must be maintained with the injured Scout and the pack at camp.



At least one adult from the pack should accompany the Scout to the doctor or hospital and are asked to take insurance forms with them. The leader must obtain the injured Scouts health record from the health lodge before going to the doctor or hospital. Parents will be notified immediately of any serious illness or injury. The camp will provide transportation only when a pack has none available.

8.7 Insurance

The Southwest Florida Council insures each of its registered Scouts and adult leaders for accidents, sickness or injury that may occur during their stay at camp. This insurance coverage is secondary, meaning that it will only cover those expenses that are not recoverable under any other policy. Out of Council units must provide written evidence of their insurance coverage through their local council or as an individual unit at the medical screening.

8.8 Key questions to check regarding medical paperwork

- Is the medical form signed and dated by a parent?
- Is the medical form signed by an MD, ARNP or PA and dated within the last 12 months?
- Are all medications listed on the medical form?
- If there have been any changes since the form was completed has additional documentation verifying the changes been attached?
- Did you keep the original medical form for your records and send a copy with the pack to camp?
- Does the form list all allergies (foods, medications, environmental)? If the participant has food allergies, please contact the Camp Director (bruce.hassy@scouting.org) no later than June 3rd, 2021.

8.9 Recommended medical practices before and during camp

- Please email / bring a copy of each camper's health insurance card. This will exponentially expedite the process for medical treatment at local hospitals, if necessary.
- Make certain medication and treatment practices from home are listed exactly on the medical form signed by the doctor. Parental interpretations, permissions or practices from home are not permissible by State Law at camp if those practices are not listed by a doctor on the medical form. To be clear: our medical staff are legally bound to follow what is written by the doctor on the medical form; not what the parent instructs whether in verbal or written form.



- To help speed up check-in for everybody, please provide a Medical Administration Record form legibly filled out in ink for each camper who will be administered medications (regardless of age). Please only fill out the top section (the health officer will complete the medical information). This form is given to the health officer during the medical screening along with the camper's medication(s). Be sure the name on the Medical Administration Record is written exactly as it appears on the Medical Form.
- Units should assign one adult to be familiar with all medical matters within the unit and to handle all medical questions at check-in.
- Please make copies of all forms prior to submitting them to the Southwest Florida Council.

9 Policies and Procedures

9.1 Telephone Use and Messages

If we receive an incoming call at the Administration Building, a message will be placed in your unit's mailbox. In the case of emergency, the message will be hand delivered. The main camp lines are for emergency or business use. **Please discourage your Scout's parents from the need for daily updates.** "No news is good news" works best.

9.2 Cell Phone Usage

Cell phone usage is limited to adults only at Price Sanders Scout Reservation (PSSR). Cell phones may never be used in sight/sound of youth under the age of 18. Cell reception at PSSR is very poor, and thus, we discourage use of cell phones completely. Consult the Camp Director for further information or questions.

9.3 Radios and Walkie-Talkies

The use of citizen band radios and FRS radios is permitted in camp. Use of commercial two-way or ham radios must be approved in advance by the Camp Director as they might interfere with camp emergency radio equipment.

9.4 WiFi for Adult Leaders

Adult Leaders will find limited Wi-Fi available in the Scoutmasters' Lounge. Leaders are responsible for providing their own computer/device which can access the Wi-Fi service. If any Scout is found utilizing the Wi-Fi at any time, even with an adult present, the router will be turned off. Similar to the cell phone and smoking policies, Wi-Fi usage is never to include Scouts. When possible, please use the internet in a way which will least interfere/distract other scheduled meetings and activities.



9.5 Prohibited Items

- Alcohol possession
- Firearms, weapons
- Fireworks, loud noisemakers, canons
- Drugs/medications (not from Camp Nurse)
- Unauthorized generators
- Unauthorized vehicles of any kind
- Unauthorized bikes or bikes w/o proper safety gear
- Chainsaws
- Logos, slogans, designs that conflict with Scouting ideals
- Pets of any kind
- Open-Toed Footwear

9.6 Southwest Florida Council Knife Policy

Folding knives with a blade length not exceeding 3 ½" are appropriate for legal and practical uses at Southwest Florida Council activities including summer camp. Sheath knives, knives with fixed blades of any length, machetes, bayonets, swords, cleavers, death stars, stilettos and switchblades are not allowed for youth or adult use at Southwest Florida Council functions. The only exception to this rule is the use of a chef's knife for the sole purpose of food preparation.

9.7 Stoves, Lanterns and Fuels

Due to the extreme danger involving storage of fuels used in camping lanterns/stoves, you must make arrangements with your Campsite Commissioner to store fuels in a safe place. Lanterns may not be hung in tents. Use of lanterns and stoves must be used under adult supervision. *NO FLAMES IN TENTS*.

9.8 Wild Animals at Camp Miles/Price-Sanders Scout Reservation

Price-Sanders Scout Reservation is a part of the Fred C. Babcock/Cecil M. Webb Wildlife Management Area and is home to many species of wild animals, from field mice to Florida panthers. To maintain safety for all, we mandate all campers/leaders observe these guidelines:

- No food in tents at any time
- Be careful of non-foods w/curious scents
- Never feed animals nor leave food for them

Any abnormally acting animal should be reported to the Administration Building immediately. Keep away from such animals regardless of size.



9.9 Campsite Cleanliness

Our commissioner staff will provide training and supplies for the purposes of keeping your campsite and shared camp facilities clean. Each campsite will be monitored daily for health & safety trends and upkeep.

9.10 Trash Cans and Trash Pick-up

Please help keep our camp clean. A trash can is provided at each campsite. Please leave it by the road so it can be emptied. This will also keep wild animals from coming into your campsite. Trash is picked up after breakfast each day. Trash cans are also located throughout camp. Recycling containers are marked and provided throughout camp.

9.11 Shower Houses and Bathrooms

Two shower facilities are available in camp:

- Central Shower Building behind the Dining Hall
- Pool House Showers on the west side of the Pool House

Adults and youth may not use the same shower facility at the same time, even if they are related. Please refer to BSA Youth Protection guidelines and the Guide to Safe Scouting for more information. Please remember to leave the shower facilities better than you found them. A duty roster will be issued which assigns various packs the task of cleaning central facilities on the last day of camp. A Scout is clean.

9.12 Footwear

Bare feet are only allowed in your tent, the shower, in a boat or in the pool facility. Everywhere else you must wear closed-toed shoes.

9.13 Smoking

Smoking is reserved for adults ages 18 and older. Smoking may never be within sight, smell or knowledge of an under 18-year-old. Smoking may never take place in a building or tent. This includes all vapor devices.

9.14 Youth/Leaders with Disabilities

Any special accommodation request must be made in writing by June 3rd, 2021. The Southwest Florida Council will do its best to assist with special needs, but we can make no guarantees.



9.15 Are you in shape for camp?

You will be required to pack your personal gear to your assigned campsite. We do not provide or encourage any alternative means of getting around camp other than by foot. Any exception to this policy must be discussed and authorized by the Camp Director in writing by June 11th, 2021. New National standards may require training from outside organizations prior to certain motor vehicles being operated in camp.

9.16 Lost and Found

Please label all of your gear with name and pack number. The camp is not responsible for lost or stolen items. Lost and found items are collected at the Administration Building. When camp ends, items are sent to the Council Service Center in Fort Myers.

9.17 Mosquito Netting

For those who use netting, please do not use dowels or sticks to hang your net. Bring along a roll of kite string and your campsite commissioner will show you a far better way to do it!

9.18 Buddy System

We always use the buddy system at Price-Sanders Scout Reservation. This is a great chance to make new friends and stay safe.

9.19 Promotional Photos

We are always taking photos and video throughout the session for camp promotional purposes. If you or any member of your unit has objections, please notify the Camp Director by June 3rd, 2021. If your pack is willing to share pictures, we would love to have a copy of them. We're always looking for pictures that capture our staff and campers in action.

9.20 Damage, Graffiti & Vandalism

There is to be no defacement or unauthorized alteration of buildings, picnic tables, tents, trees, structures or equipment in camp. The typical cost to replace a jamboree style tent is \$249.00. Tent repair will be charged at the rate of \$25/inch. The repair of all other damage will be charged at an hourly rate of \$50/hour plus materials. Charges for damage/vandalism must be paid before checkout. NOTE FOR 2021 SEASON: DUE TO COVID SANITATION RESTRICTIONS, FAMILIES WILL BE ASKED TO BRING THEIR OWN TENTS.



9.21 Commissioner Service

Your campsite commissioner is your host. The camp commissioner staff will make daily campsite visits to conduct your campsite inspection. Please offer suggestions, ask questions and seek advice. Our goal is to help you deliver the best possible outdoor program to your pack.

9.22 Quartermaster Store and Supplies

The camp commissioner staff can provide you a list of items available at the Quartermaster Store located behind the trading post.

Toilet paper may be obtained from either your Commissioner or the Dining Hall Steward. Other cleaning supplies, American flags, brooms, axes, saws and service project tools are available from your Commissioner. All unused supplies and loaned equipment must be returned before checkout. Please check the Unit Packing List for suggested items to bring from home.

9.23 Pack and Den Flags

Don't forget to bring your Pack flag to camp. Your pack will assemble behind your Pack flag three times each day on the parade field. Den flags are also encouraged.

9.24 Visitors, Leaving/Returning to Camp

All visitors must report to the Administration upon arrival to and prior to departing from camp to sign the Visitors Log. Any camper (adult or youth) leaving camp prior to check-out on Sunday must also report to the Administration Building to sign-out in the Visitor's Log.

9.25 Camper Departure or Dismissal

The Camp Director must be notified if a camper leaves camp, for any reason, before the end of the week. Please make arrangements to gather advancement paperwork for early departures.

9.26 Trading Post

Price-Sanders Scout Reservation has a trading post supplied with a wide selection of items.

- Camping equipment
- T-shirts
- Hats
- Patches
- Snacks and ice cream
- Mosquito nets, bug repellent
- Soda and juice drinks



- Gourmet Coffee
- Dutch oven class tickets
- Toiletries

9.27 Parking and Vehicles in Camp

Carpooling is highly encouraged. All vehicles must park in the main parking lot. Do not block or park alongside roadways. The speed limit on the main camp road is 20 mph and 10 mph on all other roads in camp. Campers under age 18 need written permission to have a vehicle in camp.

9.28 Quiet Hours, Reveille and Taps

A Scout is courteous. Quiet hours are from 10:00 pm - 7:00 am. Taps is at 10:00 pm each evening. All Scouts should remain in the campsite until reveille. Leaders are responsible for their unit's conduct. If your pack plays reveille or taps, it must be sounded at 7:00 am and 10:00 pm respectively.

10 Health and Safety

10.1 Emergencies in Camp

The camp staff has undergone extensive training to prepare for emergency situations that might arise in camp. The camp has emergency phone numbers posted near all phones; FM radio communication throughout the reservation; a written agreement with the local emergency service providers; fire equipment and first aid material and a working relationship with the local Sherriff's Department and the Fire Department. If you have any questions about procedures after reading this section of the manual, please ask. During an emergency your responsibility is for your unit.

10.1.1 Emergency Horn, Emergency Assembly Area (EAA)

When you hear one, long continuous sound from the camp siren (between three and five minutes in duration), please assemble your unit immediately on the parade ground.

Once assembled, please take a head count and send a junior leader to report attendance to the staff member in charge next to the parade field flag pole. The staff member in charge will provide further instructions to the junior leader to share with your unit.

Please stay in the Emergency Assembly Area until the all clear signal is given (three steady 5 second blasts from the siren).

If you hear the camp siren give a 15 second blast, the Thor-Guard lightning prediction system has been triggered and you must cease program and move to a grounded shelter. All hard-roofed pavilions and camp building are grounded shelters.



Please stay under hard shelter until the all clear signal is given (three steady 5 second blasts from the siren).

10.1.2 Earthquake

- 1. First check your surroundings for dangerous situations.
- 2. Avoid hazards such as falling debris, fallen utility lines or cracked water/gas pipes
- 3. Proceed immediately to an open area free of hazards; vacate buildings; stay away from glass windows/doors. If you must remain in a building, proceed to a reinforced area.
- 4. Following earthquake, units proceed to emergency assembly area; take attendance; send a leader to staff member at the flag pole with a two-way radio, report unit status; further instructions will follow.

10.1.3 Fire

- 1. Mobilize your unit in a safe area. Send someone to the Administration Building to report the location of the fire.
- 2. Firefighting tools are located in each campsite. We do not want youths/units fighting fires.
- 3. Proceed to emergency assembly area; take attendance; send a leader to staff member at the flag pole with a two-way radio, report unit status; further instructions will follow.
- 4. Check your Fire Guard Chart provided at camp for further details.

10.1.4 Flood

- 1. Mobilize your unit in a safe area.
- 2. Proceed to emergency assembly area; take attendance; send a leader to staff member at the flag pole with a two-way radio, report unit status; further instructions will follow.

10.1.5 Lost Bather/Boater

- 1. Upon hearing the emergency horn, report to the emergency assembly area and check attendance.
- 2. Send a leader to a staff member at the flag pole and report attendance.
- 3. Stay at the emergency assembly area until all clear is given.

10.1.6 Lost camper

- 1. Report situation to the administration building immediately.
- 2. The Camp Director/Program Director will provide further instructions.

10.1.7 Personal Accident

- 1. Give immediate first aid.
- 2. Report accident to Health Lodge.



3. Medical Officer will administer further first aid and complete the Incident Information Report.

10.1.8 Severe Weather/Storm

- 1. Check the daily weather report in the Administration Building.
- 2. Commissioners will alert unit leaders of impending weather conditions and provide further instructions.
- 3. During extreme weather conditions, everyone in camp should move into the closest secure building.
- 4. Avoid wide-open areas during an electrical or windy storm.

10.1.9 Limitations to activities due to extreme weather:

Always notify the Camp Staff if you wish to cancel an activity. We will create a safe alternative for you.

- **10.1.9.1 Aquatics:** All waterfront activities will be suspended under the direction of the Aquatics Director or his/her designate at the signs of impending thunder and lightning storms. All campers, volunteers and staff will leave the waterfront safely under the direction of the staff. The Aquatics Director will open aquatic program activities when deemed safe.
- **10.1.9.2 Boating, sailing and kayaking:** All boating, sailing and kayaking activities will be suspended under the discretion of the Aquatics Director or staff leader in charge due to pending lighting storms or unsafe wind. Campers and volunteers will follow the directions of the staff member in charge to bring boats ashore. Program will reopen when the Aquatics Director feels conditions are safe.
- **10.1.9.3 COPE and Climbing Tower:** At the direction of the COPE/Climbing Director, the climbing tower and high and low elements will be evacuated pending severe electrical and lightning storm. Participants will follow the directions given by COPE Department staff. Program will reopen when deemed safe by the COPE/Climbing Director.
- **10.1.9.4 Hiking and outpost camping:** Weather conditions will be checked prior to starting the trip. Seek shelter from open areas during electrical and lightning storms. Be aware of dangerous dead trees and branches during high wind alerts when picking campsites.

10.1.10 Other Hazardous Weather Conditions

Special consideration must be given to atmospheric conditions that may affect campers and staff. You will be alerted to any changes in schedule and program when the following conditions exist:

- 1. Extreme temperatures or high humidity.
 - a. Strenuous activities will be suspended and extra time at the waterfront will be made available.
- 2. Severe weather warnings:



- a. Administration staff will monitor weather warnings. Commissioner staff will advise leaders.
- b. Remain out of open areas during electrical storms.

10.1.11 Power Lines Down

If you discover electrical wires on the ground:

- 1. Keep all people at least 50 feet from the wire. Follow protocol for a serious accident.
- 2. Call or send two runners to the Administration Building to report the incident and location.
- 3. Do not touch the wires.
- 4. If injury has resulted, do not move the person until the wire can be safely moved away from the person.

10.1.12 Chemical or Unknown Substance Leak/ Spill

Care should be taken when confronted with any unknown material, and they should be taken very seriously. Typical hazard areas at Scout camp could include but not limited to: kitchens, roadways and parking lots.

If you discover an unknown substance (leak, spill or container), gasoline leaking from a vehicle, the odor of LP gas leaking from a tank:

- 1. Clear the area for at least 100 feet in all directions, moving people to the leeward side of the material. Keep all people away.
- 2. Send to runners to advise the Camp Administration.
- 3. The camp Administration will alert the Camp Director, the Camp Ranger and local emergency response personnel, to handle the incident.

If you discover gas leaking from a pressurized cylinder:

- 1. Clear the area for at least 1000 feet, evacuating any adjacent structures.
- 2. Send two runners to alert the office about the LP gas leak.
- 3. Assure that the area remains clear until help arrives.
- 4. The Camp Administration will alert the Camp Director, Ranger and Emergency response personnel.

10.2 Encounters with Wildlife

Price-Sanders Scout Reservation covers roughly 1,300 acres and offers a wide range of exciting adventures, including the opportunity to observe many types of birds, fish and wildlife. Undoubtedly the opportunity to observe these animals will provide lifetime memories.

Seeing them in their natural habitat is always a pleasure, but it is wise to remember that they are the permanent residents of the camp while you are the visitor. Treat them with respect; give wildlife



enough space so it will not feel threatened by your presence. Most conflicts between people and wildlife are linked to careless handling of food or garbage.

In the event you are injured, provide first aid then please report to the Health Lodge immediately. For additional information or assistance contact your camp director or camp ranger.

10.3 Home Sickness

Studies have shown that 83% of campers between the ages of 6 and 16 will become homesick during some point of their stay at camp. Homesickness can take many forms including headaches, sore throats, not eating or crying. It is important for adult leaders to be prepared for the possibility of one of their scouts becoming homesick. Please consider the following:

10.3.1 Before Camp

- First year Scouts are the most likely to become homesick during camp. Try to include them on at least two or three weekend camping trips before coming to resident camp. Not only does this provide Scouts with the valuable experience of being away from home, but it also allows them to get to know those in their unit better.
- Provide time during meetings for Scouts to discuss what camp is like with peers and pack leaders
- Encourage parents to calmly reassure their child and to discuss camp with them ahead of time.
- Remind parents not to offer sentiments like, "Honey, if you don't like camp, you can always call us and we'll come get you."

10.3.2 During Camp

- Our staff is trained to deal with homesickness. We are happy to help.
- Try to separate homesick campers, homesickness is contagious.
- Try to determine what is bothering your Scout. Children can get homesick for various reasons including missing their parents, not liking the food, being picked on or not sleeping well. Once you discover exactly what is bothering your Scout you can work to fix it. The solution most often does not involve giving them what they want. Consult the camp staff for assistance/advice. Remember, they came to camp to learn how to be independent.
- Slow times can be the toughest for homesick campers. They tend to focus on being homesick and this can make things worse. Try to keep your Scouts busy.
- Don't make promises that you can't keep. This will only compound the problem. Don't offer bribes to Scouts for staying in camp, this sends the wrong message to children. The real reward should be the pride and confidence of surviving the week. Also, please consult the staff before using the phone for any homesick emergency.
- Be sure not berate or tease Scouts for feeling homesick. These are legitimate emotions and must be respected as such.
- In most cases, Friday and Saturday are the most homesick-prone days at resident camp.



11 Food Service

We want to make sure your dining experience during camp is enjoyable. We try to make the meals satisfying and with variety. Staying on a tight meal schedule is always challenging. We ask for you cooperation in following instructions and being on time.

We will do our best to accommodate any special dietary needs that arise. Giving us advance notices of special diets is recommended. You are free to bring your own special dietary foods and arrange to store them in the kitchen by coordinating with the kitchen staff upon your arrival.

FOR THE 2021 SEASON ONLY: ALL MEALS WILL BE PREPARED IN OUR COMMERCIAL KITCHEN BUT WILL BE SERVED IN YOUR UNIT'S CAMPSITE. This may be a new concept for some, so your patience and cooperation is needed. We ask that your unit's adults assist the staff with serving from a serving line that will be set-up in the center of your campsite. For your safety and in the interest of social distancing, we will not be serving meals in the Dining Hall



12 Planning Your Program

The Southwest Florida Council's goal is to support Cub Scout packs in meeting the aims of Scouting by providing methods to get there. As an adult leader, your goal is to:

- Grow Scouts in moral strength and character;
- Grow responsible Citizens
- Develop Scouts in physical, mental, and emotional fitness.

The Southwest Florida Council Cub & Webelos Resident Camp can help you meet these aims by providing camp specific methods such as:

- **Advancement** We offer many advancement opportunities at each of our 8 program areas.
- Ideals Our program has been designed to reflect the Scout Oath, Law, Motto and Slogan. Our Camp Staff is not only expected to exude these ideals but to help instill them in our campers.
- Outdoors PSSR is where the outdoors meets fun!
- Adult Association Each of our program areas are led by adult leaders whose goal is to ensure that the campers in their area are having a positive experience.
- **Personal Growth** PSSR encourages all Scouts, Dens and Packs to participate in service projects while at camp.
- Uniform PSSR expects all campers to wear the appropriate uniform at all times



12.1 Advancement Period Sessions

Scouts can choose up to 4 advancement classes to take while at camp at one of our 8 program areas. Refer to the Advancement Period Schedule at the back of this guide as a reference while scheduling your Scout's classes on the Double Knot online registration system. **Remember, your advancement period classes** are not guaranteed until your initial \$25 per camper deposit has been paid and processed.

12.1.1 Shooting Sports Area

Archery

Periods Offered: 1, 2, 3, 4
Max. Class Size: 12
Supplies Needed: None
Additional Fee: \$0

Recommended For: Wolf, Bear, Webelos, Arrow of Light

Notes: This is an instructional class covering range safety & shooting technique.

A portion of each day's class is reserved for open shoot.

BB

Periods Offered: 1, 4
Max. Class Size: 16
Supplies Needed: None
Additional Fee: \$0

Recommended For: Wolf, Bear

Notes: This is an instructional class covering range safety & shooting technique.

A portion of each day's class is reserved for open shoot.

Pellet Gun

Periods Offered: 2, 3 Max. Class Size: 16 Supplies Needed: None Additional Fee: \$0

Recommended For: Webelos, Arrow of Light

Notes: This is an instructional class covering range safety & shooting technique.

A portion of each day's class is reserved for open shoot.



A Bear Goes Fishing Adventure

Periods Offered: Max. Class Size: 20

Supplies Needed: Participants should bring personal fishing gear to camp. A limited number

of poles will be available for rent in the trading post (\$5).

Additional Fee: \$0 Recommended For: Bear Notes: None

Instructional Fishing

Periods Offered: 1, 4 Max. Class Size: 12

Supplies Needed: Participants should bring personal fishing gear to camp. A limited number

of poles will be available for rent in the trading post.

Additional Fee: \$0

Recommended For: Wolf, Bear, Webelos, Arrow of Light

None Notes:

12.1.2 Scoutcraft Area

Call of the Wild Adventure

Periods Offered: 1 20 Max. Class Size: None Supplies Needed: Additional Fee: \$0 Recommended For: Wolf

Notes: Family campout, weather changes in camping, knot tying, animal

identification, emergency preparedness.

Finding Your Way Adventure

Periods Offered: 3 Max. Class Size: 20 Supplies Needed: None Additional Fee: \$0 Recommended For: Wolf

Notes: Learning to read and use a map and a compass is a valuable skill. Scouts

will be given an introduction to maps, symbols, cardinal directions of

north, south, east, and west as well as basic functions of a compass.



Paws on the Path Adventure

Periods Offered: 2
Max. Class Size: 20
Supplies Needed: None
Additional Fee: \$0
Recommended For: Wolf

Notes: Essential skills Cub Scouts need to hit the trail.

Bear Necessities Adventure

Periods Offered: 1, 3
Max. Class Size: 20
Supplies Needed: None
Additional Fee: \$0
Recommended For: Bear

Notes: Improving outdoor skills.

Bear Picnic Basket Adventure

Periods Offered: 2, 4

Max. Class Size: 20

Supplies Needed: None

Additional Fee: \$0

Recommended For: Bear

Notes: This Adventure will help the Bear Scout learn some important basic skills and safety practices when cooking inside or outside.

Outdoorsman Adventure

Periods Offered: 2, 3 Max. Class Size: 20 Supplies Needed: None Additional Fee: \$0

Recommended For: Arrow of Light

Notes: Outdoor skills familiarization and improvement.

Scouting Adventure

Periods Offered: 1, 4
Max. Class Size: 20
Supplies Needed: None
Additional Fee: \$0

Recommended For: Arrow of Light

Notes: Preparation for Scouts BSA, Scout skills, Scout spirit.



Webelos Walkabout Adventure

Periods Offered: 4
Max. Class Size: 20
Supplies Needed: None
Additional Fee: \$0

Recommended For: Webelos

Notes: Preparation for an outdoor experience and hiking activity.

Castaway Adventure

Periods Offered: 1
Max. Class Size: 20
Supplies Needed: None
Additional Fee: \$0

Recommended For: Webelos, Arrow of Light

Notes: Opportunity to try out some new Scouts BSA skills and be introduced to

some survival skills and knowledge.

Cast Iron Chef Adventure

Periods Offered: 2, 3
Max. Class Size: 12
Supplies Needed: None
Additional Fee: \$5

Recommended For: Webelos

Notes: Webelos Scouts will learn better nutrition as well as ways to take care of

their bodies while being mindful of menu planning and finance.

12.1.3 Handicraft Area

Adventures in Coins Adventure

Periods Offered: 2, 4
Max. Class Size: 20
Prerequisites: None
Supplies Needed: None
Additional Fee: \$0
Recommended For: Wolf

Notes: This adventure will give the Cub Scouts an opportunity to explore minted

currency.



Baloo the Builder Adventure

Periods Offered: 1
Max. Class Size: 20
Supplies Needed: None
Additional Fee: \$5
Recommended For: Bear

Notes: This adventure will expose the Bear Cub Scout to the proper use and safety

of hand tools, how to choose the correct type of wood for a project, and

also how to construct a project.

Beat of the Drum Adventure

Periods Offered: 2, 4
Max. Class Size: 20
Supplies Needed: None
Additional Fee: \$0
Recommended For: Bear

Notes: American Indian awareness, including culture, music, costumes, dances,

and traditions.

Build It Adventure

Periods Offered: 1, 3 Max. Class Size: 20 Supplies Needed: None Additional Fee: \$5

Recommended For: Webelos, Arrow of Light

Notes: Skill development, tool knowledge and safety, motor skill development,

introduction to and appreciation of craftsmanship.

Art Explosion Adventure

Periods Offered: 3
Max. Class Size: 12
Supplies Needed: None
Additional Fee: \$5

Recommended For: Webelos, Arrow of Light

Notes: Webelos Scouts will develop their creative potential while making original

works of art. When sharing their projects with each other, Webelos Scouts will have opportunities to respect the creations of others while valuing

their own ideas.



12.1.4 Aquatics Area

Swim Instruction

Periods Offered: 1, 2, 3, 4
Max. Class Size: 12
Supplies Needed: None
Additional Fee: \$0

Recommended For: Wolf, Bear, Webelos, Arrow of Light

Notes: Swimming instruction for those who were unable to complete either the

BSA Swimmer's Test or the BSA Beginner's Swim Check

Introduction to Kayaking/Canoeing

Periods Offered: 1, 2, 3, 4 Max. Class Size: 20

Prerequisites: Successful completion of the BSA Beginner's Swim Check

Supplies Needed: None Additional Fee: \$0

Recommended For: Bear, Webelos, Arrow of Light

Notes: Introduction to basic paddle craft skills and general boating safety.

Spirit of the Water Adventure

Periods Offered: 1, 3
Max. Class Size: 20
Supplies Needed: None
Additional Fee: \$0
Recommended For: Wolf

Notes: Water conservation, aquatics safety, physical development and fitness,

skill development, FUN in the water!



Aquanaut Adventure

Periods Offered: 2, 4
Max. Class Size: 12
Supplies Needed: None
Additional Fee: \$0

Recommended For: Webelos, Arrow of Light

Notes: Aquatics safety, physical development and fitness, skill development,

FUN!

12.1.5 Sports

Running with the Pack Adventure

Periods Offered: 1, 4
Max. Class Size: 20
Supplies Needed: None
Additional Fee: \$0
Recommended For: Wolf

Notes: Promote physical fitness and good health through games and other fun

activities.

Paws of Skill Adventure

Periods Offered: 2, 3
Max. Class Size: 20
Supplies Needed: None
Additional Fee: \$0
Recommended For: Wolf

Notes: To help the Wolf Cub Scouts learn about keeping themselves fit.

Sportsman Adventure

Periods Offered: 2, 3
Max. Class Size: 20
Supplies Needed: None
Additional Fee: \$0

Recommended For: Webelos, Arrow of Light

Notes: Sports are all about being physically fit. Playing a sport will build a

youth's body and improve their skills. Learning to play more than just one sport will help develop a life-long habit of doing physical activity for the

Webelos Scout.



Stronger, Faster, Higher Adventure

Periods Offered: 1, 4
Max. Class Size: 20
Supplies Needed: None
Additional Fee: \$0
Recommended For: Webelos

Notes: Promote physical fitness and good health.

12.1.6 Ecology/STEM Area

Air of the Wolf Adventure

Periods Offered: 4
Max. Class Size: 20
Supplies Needed: None
Additional Fee: \$0
Recommended For: Wolf

Notes: This elective is part of the STEM group and introduces the youth to a way

of thinking about something that they have probably not thought about. We start with some basic discoveries about a common, generally overlooked substance, namely air, and proceed to discover ways that the

air works for us or things it can do for us.

Motor Away Adventure

Periods Offered: 2, 3
Max. Class Size: 20
Supplies Needed: None
Additional Fee: \$0
Recommended For: Wolf

Notes: We live in an electronic world. This adventure gives Scouts the chance to

rely on the power in their own bodies. By blowing air, throwing planes, or using rubber bands, they will have the chance to explore propulsion in its

most basic form.

Digging in the Past Adventure

Periods Offered: 1
Max. Class Size: 20
Supplies Needed: None
Additional Fee: \$0
Recommended For: Wolf

Notes: This elective adventure will help Wolf Scouts understand the formation of

fossils.



Fur, Feathers & Ferns Adventure

Periods Offered: 2
Max. Class Size: 20
Supplies Needed: None
Additional Fee: \$0
Recommended For: Bear

Notes: Learn about the world of creatures and how we affect our environment.

Robotics Adventure

Periods Offered: 3
Max. Class Size: 20
Supplies Needed: None
Additional Fee: \$5
Recommended For: Bear

Notes: Advances in science and technology have created a world of possibilities that allow robotics to perform humanistic tasks. Robots can take on many

shapes and forms, as well as perform tasks ranging from sensing the speed of a vehicle to sorting items based on color. Throughout this elective, Bear Cub Scouts will learn about different types of robots and their uses, as well as create a simple robotic figure showing the simple capabilities of the

robotic world.

Super Science Adventure

Periods Offered: 1, 4
Max. Class Size: 20
Supplies Needed: None
Additional Fee: \$0
Recommended For: Bear

Notes: Showing Bear Cub Scouts that science is an everyday wonder that they

can create by using simple household supplies. Their actions can create

fun, fizzy, and amazing reactions!

Engineering Adventure

Periods Offered: 1, 3
Max. Class Size: 20
Supplies Needed: None
Additional Fee: \$0
Recommended For: Webelos

Notes: Introduction to engineering fields for Webelos Scouts



Earth Rocks Adventure

Periods Offered: 1, 3 Max. Class Size: 20 Supplies Needed: None Additional Fee: \$0

Recommended For: Webelos, Arrow of Light

Notes: Webelos Scouts will begin to understand the relevancy of earth science

and how it impacts their daily life. They will collect rocks and minerals

and understand their use in everyday items.

Make it Move Adventure

Periods Offered: 2
Max. Class Size: 20
Supplies Needed: None
Additional Fee: \$0
Recommended For: Bear

Notes: This adventure teaches the Scouts about action and reaction. Using

common objects, Bear Scouts will learn about chain reactions, pulleys, and

levers.

Adventures in Science Adventure

Periods Offered: 2, 4
Max. Class Size: 20
Supplies Needed: None
Additional Fee: \$0
Recommended For: Webelos

Notes: Taking part in this adventure will help Webelos Scouts understand and

apply the role of fair investigators in acquiring and evaluating knowledge

using processes associated with science.

12.1.7 First Aid Area

First Responder Adventure

Periods Offered: 2, 4
Max. Class Size: 20
Supplies Needed: None
Additional Fee: \$0
Recommended For: Webelos

Notes: This adventure will provide Scouts with an introduction to the skills and

responsibilities of a first responder. Activities will cover essential personal

safety and first aid skills.



12.2 Tiger First Year Camper Program

Our First Year Camper program is led by friendly, adult instructors who will see to it that each Scout's first time at camp is a great one. Campers will be able to focus on becoming comfortable in basic camping and outdoor skills all the while having a lot of fun. Scouts will participate in activities such as swimming lessons, 1-mile hike, team building games, basic first aid skills, and more.

This program is designed to teach your Scout the skills needed to camp successfully with the unit. Requirements of the Bobcat Badge and select Tiger Adventures will also be completed.

Periods Offered: 1-4 (This is a four-period class, no other advancement classes may be

taken)

Max. Class Size: 20 Supplies Needed: None Additional Fee: \$0

Recommended For: Incoming Tigers

Notes: None



12.3 Unit Activity Periods

These two periods daily are your opportunity to enjoy a freestyle approach to how your unit wants to have fun. To your Scouts, a summer camp that is all advancement classes isn't camp, its school. Units may schedule up to two unit-based activities per day on Friday, Saturday and Sunday. These activities are listed on the a la carte menu in this section and are scheduled during the <u>Cubmaster/Adult Leader Camp Planning Meeting in the Dining Hall at Camp Miles on Thursday, June 3rd, 2021 at 7:00 pm. It is mandatory that each unit attending resident camp send AT LEAST one adult to this meeting.</u>

12.3.1 Shooting Sports Area Unit Activities Offered

Pack BB Shoot - Max. 20 participants.

Pack Archery Shoot - Max. 20 participants.

Huck Finn Sling Shot Range - Max. 20 participants.

Instructional Fishing - Max. 20 participants.

12.3.2 Scoutcraft Area Unit Activities Offered

Dutch Oven Dessert Sampler – No Maximum number of participants. (\$5/participant, tickets must be purchased at the Administration Building from the Business Manager)

Basic Knots & Lashings Instruction - No Maximum number of participants.

Basic Map & Compass Instruction - No Maximum number of participants.

Geocaching Treasure Hunt - No Maximum number of participants.

12.3.3 Ecology Area Unit Activities Offered

Self-guided Nature Walk - No Maximum number of participants.

Pack Robotics Discovery – Max. 20 participants (adults must bring one Android device to demonstrate robot programming – done with an app)

12.3.4 Handicraft Area Unit Activities Offered

Den Flag Construction - No Maximum number of participants.

Leather Belt Making - Max. 20 participants (\$15/participant, tickets must be purchased at the Administration Building from the Business Manager)

Pack Pow Wow - No Maximum number of participants.

12.3.5 Climbing Area Unit Activities Offered

Pack Climbing Session – Max. 25 participants.

12.3.6 Aquatics Area Unit Activities Offered

Assault Boats – Max. 40 participants at boating area Pack Boating – Max. 40 participants at boating area Pack Swim - Max. 72 participants at pool Watermelon Scramble - Max. 72 participants at pool



12.3.7 Sports Field Unit Activities Offered

Pack Kickball Game - No Maximum number of participants.

12.4 Camp-wide Activities

12.4.1 Opening Campfire

Sit back and enjoy the show as the PSSR staff entertains you at our Opening Campfire.

Location: Amphitheater When: Thursday, 8 PM

12.4.2 Movie Night Under the Stars

Sit back and cozy up to a blockbuster movie on the big screens. Admission is free.

Location: Amphitheater When: Friday, 8 PM

12.4.3 Closing Campfire

Your pack is the star of the show. Each unit will be responsible for one song or skit to be performed during the show. All acts must be screened by the Program Director no later than Lunch on Saturday.

Location: Amphitheater When: Saturday, 8:30 PM

12.4.4 Adult Leader Horseshoe Tournament

Think you can throw shoes? Here's your chance to prove it. This adult only team competition is for a shot at the title of Camp Horse Shoe Champion and the privilege of taking on the Camp Director and Program Director. Beat them and a steak dinner will be delivered to you in the dining hall that night. **If you lose... let's just say the staff will never let you live it down.**

Location: Horseshoe Pits next to Trading Post

When: Friday, 1:15 PM

12.4.5 Adult Leader Appreciation Dinner

This catered meal is our thank you for taking time out of your busy schedule to come to camp with your Scouts. Have the opportunity to share ideas for next year's Summer Camp with the Council Scout Executive and members of the Council Executive Board.

Location: Staff Dining Tent When: Saturday, 6:00 PM.



13 Forms & Documents

The following forms and documents have been provided in this section to assist you with your camp preparations.

- 1. 2021 Cub/Webelos Resident Camp Promotional Brochure
- 2. 2021 Cub/Webelos Resident Camp Flyer
- 3. 2021 Cub/Webelos Resident Camp Advancement Period Schedule
- 4. Daily Schedule & Camp Map Brochure
- 5. Personal/Unit Packing List
- 6. Unit Duty Roster
- 7. Campsite Inspection Form
- 8. Unit Fireguard Chart
- 9. Special Dietary Needs Request
- 10. BSA Annual Health & Medical Record
- 11. Pre-camp COVID Screening Checklist
- 12. Permission to Possess/Use Epinephrine Auto Injector and/or Asthma Inhaler for Emergency Care Form



CUB SCOUT & WEBELOS SUMMER CAMP F.A.Q.

WHERE IS CUB & WEBELOS SUMMER CAMP LOCATED?

Price Sanders Scout Reservation 38751 Bermont Road, Punta Gorda, FL 33982

WHEN IS SUMMER CAMP?

June 24th - June 27th, 2021

WHO SHOULD ATTEND?

Registered Cub Scouts & Webelos are encouraged to attend. Cub Scout aged siblings (6 to 10 years old) will be allowed to attend with an adult. Siblings will not be permitted as provisional campers.

WHAT IS SUMMER CAMP LIFE LIKE?

FOR 2021 SEASON ONLY: As part of our continued commitment to safety and in the interests of social distancing, campers and leaders will be asked to bring their own tents. Meals will be served in your unit's campsite.

HOW DO I REGISTER?

First check with your Cubmaster or Committee Chair to see if your pack plans to attend. Your pack's summer camp coordinator will register you as part of a group and collect all payments.

If your Pack does not plan to attend as a unit, don't worry. You can register as a provisional camper on the Southwest Florida Council website.





2021 CAMP FEES

Youth - With Pack

Youth - Provisional

\$135 \$165

Adults

Pre-bought camp t-shirt

\$65 \$12

Extra Patch

A \$25 late fee will be added to your pack's balance for each camper not paid in full by June 3rd, 2021

REGISTRATION DEADLINES

Online registration begins January 31st, 2021

Camper deposit (\$25/Camper) due at registration

REGISTRATION WILL BE LIMITED TO THE FIRST 350 CAMPERS

Registration closes June 3rd, 2021.

MORE INFORMATION

For more information visit www.swflcouncilbsa.org

Questions? Contact Bruce Hassy via e-mail: bruce.hassy@scouting.org

Cancellation Policy: Once registration fees have been paid, an individual may become ill or otherwise be unable to attend an event. Since the event has already incurred expenses related to the activity such as program supplies, food, patches, etc., event fees are non-retundable & non-transferable. An exception will be made if a request is received in writing or email (not phone) and submitted to the Southwest Florida Council Service Center by the individual no later than June 4th, 2020. In most cases, only a partial refund can be made. No refunds will be made for credit card processing fees. Refunds for inclement weather will be made only if the event is cancelled.



CHOOSE YOUR PACK'S CUSTOM SUMMERTIME ADVENTURE!

June 24th - June 27th, 2021

There is no better way to start your summer vacation than to attend the Southwest Florida Council Cub Scout & Webelos Summer Resident Camp either registered with your pack or as an independent camper. This innovative program offers a fun way to advance in Scouting.



CUB SCOUT ADVENTURE ADVANCEMENT PROGRAM: The Cub Scout/Webelos advancement program centers on a series of adventures which Scouts will experience (individually or as part of a den) while working on their next badge of rank. Each Adventure is designed to take 2-3 den meetings to complete. Because Resident Camp offers three days of program instruction (not counting the day you check in), many adventures can be completed while at camp.

PLAN A CUSTOM SCHEDULE FOR EACH DEN IN YOUR PACK: Choose up to four requirement/elective adventures for each of your dens to complete during camp. Packs may also pick up to two FUN (non-advancement related) activities to do as a unit each day.

AQUATICS: Beat the heat at our modern, Olympic sized swimming pool. Basic swim instruction (lessons) available. Cub Scouts, Webelos and adult leaders may paddle around the lake in our canoes, row boats, paddle boats and kayaks.

SHOOTING/FIELD SPORTS: Archery, BB Guns, Wrist Rockets, Rock Throwing Range, Fishing, Pellet gun instruction for Webelos/AOL Scouts.

50 FOOT CLIMBING TOWER: Cub Scouts may climb on any of our six challenging routes plus Webelos/AOL Scouts can learn the skill of rappelling.

HANDICRAFT: Woodworking, Art, Den Flag Construction, Native American Pow Wows and much more!





SCOUT SKILLS: Basic outdoor skills instruction including fire building, dutch oven cooking, knot tying, Whittin' Chip (Bear, Webelos and AOL Scouts only).

ECOLOGY/STEM: Guided nature walks, Leave No Trace certification classes, special instruction of STEM related advancement related adventures.

TIGER CUB/PARENT PARTNER PROGRAM: Special classes designed for incoming kindergarteners & first graders. Help retain the newest members of your pack.

CAMPWIDE ACTIVITIES EVERY EVENING: Two campfire shows in our amphitheater, Movie Night Under Stars



Registration opens January 31st, 2021. Space is limited. Register online at:

www.SWFLCOUNCILBSA.org



2021 Cub & Webelos Summer Camp Advancement Period Offerings


Adventure / Award	Capacity	9:00 - 10:00A	10:15 - 11:15A	1:00 - 2:00P	2:15 - 3:15P
		Field Sports			
Archery (Wolf, Bear, Webelos, AOL)	12	X	X	X	X
BB (Wolf, Bear)	16	X			X
Pellet Gun (Webelos, AOL)	16		X	X	
A Bear Goes Fishing Adventure (Bear)	20		X	X	
Instructional Fishing (Wolf, Bear, Webelos, AOL)	12	X			X
		Scoutcraft			
Call of the Wild Adventure (Wolf)	20	X			
Paws on the Path Adventure (Wolf)	20		X		
Finding Your Way Adventure (Wolf)	20			X	
Bear Necessities Adventure (Bear)	20	X		X	
Bear Picnic Basket Adventure (Bear)	20		X		X
Outdoorsman Adventure (AOL)	20		X	X	
Scouting Adventure (AOL)	20	X			X
Webelos Walkabout Adventure (Webelos)	20				X
Castaway Adventure (Webelos, AOL)	20	X			
Cast Iron Chef Adventure (Webelos) - \$5 Fee	12		X	X	
		Handicraft			
Adventures in Coins Adventure (Wolf)	20		X		X
Baloo the Builder (Bear) - \$5 Fee	20	X			
Beat of the Drum Adventure (Bear)	20		X		X
Build It Adventure (Webelos, AOL) - \$5 Fee	20	X		X	
Art Explosion Adventure (Webelos, AOL) - \$5 Fee	20			X	
THE Empression Flaventeire (** ecolos, FloE) — \$5 Fee	20	Aquatics			
Swim Instruction (Wolf, Bear, Webelos, AOL)	12	X	X	X	X
Introduction to Kayaking/Canoeing (Bear, Webelos, AOL)	20	X	X	X	X
Spirit of the Water Adventure (Wolf)	20	X		X	
Aquanaut Adventure (Webelos)	12		X		X
riquantus (++eserss)	12	Sports			
Running with the Pack Adventure (Wolf)	20	X			X
Paws of Skill Adventure (Wolf)	20		X	X	
Sportsman Adventure (Webelos, AOL)	20		X	X	
Stronger, Faster, Higher Adventure (Webelos)	20	X	71	11	X
Stronger, ruster, ringher rustenture (vieseros)		Ecology/STEM			11
Air of the Wolf Adventure (Wolf)	20	200097701201			X
Motor Away Adventure (Wolf)	20		X	X	11
Digging in the Past Adventure (Wolf)	20	X	11	11	
Fur, Feathers & Ferns Adventure (Bear)	20	11	X		
Super Science Adventure (Bear)	20	X	71		X
Robotics Adventure (Bear) - \$5 Fee	20	11		X	11
Make it Move Adventure (Bear)	20		X	11	
Earth Rocks Adventure (Webelos, AOL)	20	X	77	X	
Adventure in Science Adventure (Webelos)	20	/1	X	/ \	X
Engineering Adventure (Webelos)	20	X	Λ	X	Λ
Lingineering Adventure (** coclos)	20	First Aid		Λ	
First Responder Adventure (Webelos)	12	r ii și Alu	X		X
I not responder Adventure (wederos)	12	Tiger Program	Λ		Λ
Tigar & Darant Dartner 1st Van Campar Dragger*	20	riger i rogram	X (ALL DA	V CL ASS)	
Tiger & Parent Partner 1st Year Camper Program*	20		A (ALL DA	II CLASS)	

^{*} For Scouts who were in preschool or kindergarten during the 2020-2021 school year only.

24TH - 27TH, 2021



CAMP MAP EVENT SCHED



CLASS LOCATIONS ADVANCEMENT PERIOD

ADVENTURE, WEBELOS WALKABOUT ADVENTURE, CASTAWAY ADVENTURE, PICNIC BASKET ADVENTURE, OUTDOORSMAN ADVENTURE, SCOUTING

FINDING YOUR WAY ADVENTURE, BEAR NECESSITIES ADVENTURE, BEAR

CALL OF THE WILD ADVENTURE, PAWS ON THE PATH ADVENTURE

ARCHERY, BB, PELLET GUN, A BEAR GOES FISHING ADVENTURE,

INSTRUCTIONAL FISHING

SCOUTCRAFT AREA

SHOOTING SPORTS RANGES

HANDICRAFT LODGE

CAST IRON CHEF ADVENTURE

BEAT OF THE DRUM ADVENTURE, BUILD IT ADVENTURE, ART EXPLOSION ADVENTURES IN COINS ADVENTURE, BALOO THE BUILDER ADVENTURE ADVENTURE

UR FEATHERS & FERNS ADVENTURE, EARTH ROCKS ADVENTURE, DIGGING N THE PAST, AIR OF THE WOLF ADVENTURE, MOTOR AWAY ADVENTURE, ROBOTICS ADVENTURE, SUPER SCIENCE ADVENTURE, ENGINEERING COLOGY/STEM LODGE

DVENTURE, ADVENTURES IN SCIENCE, MAKE IT MOVE ADVENTURE

ACTIVITY FIELD (SPORTS)

UNNING WITH THE PACK ADVENTURE, PAWS OF SKILL ADVENTURE. PORTSMAN ADVENTURE, STRONGER, FASTER, HIGHER ADVENTURE

SWIM INSTRUCTION, SPIRIT OF THE WATER ADVENTURE, AQUANAUT

ADVENTURE

NTRODUCTION TO KAYAKING & CANOFING ADVENTURE ISLAND (BOATING)

IRST RESPONDER ADVENTURE TRST AID LODGE



OTHER CAMPWIDE PROGRAMS

ADULT LEADER THANK YOU DINNER: SATURDAY 6:00 PM STAFF DINING TEN MOVIE NIGHT UNDER THE STARS: FRIDAY 8:30 PM AMPHITHEATER OPENING CAMPFIRE: THURSDAY 8:30 PM AMPHTHEATER CLOSING CAMPFIRE, SATURDAY 8:30 PM AMPHITHEATER. SCOUTS OWN: SATURDAY 4:30 PM AMPHITHEATER CATHOLIC MASS: SATURDAY 4:30 PM CHAPEL

PARADE FIELD

LAG CEREMONY

CAMP DISMISSAL

CAMPSITE BREAKDOWN CAMPSITES JINIT ACTIVITY PERIOD 1 CAMPSITIES

330PM-4:30PM

4:30PM-5:45PM 5:45PM-6:00PM PARKING LOT

PROGRAM SCHED

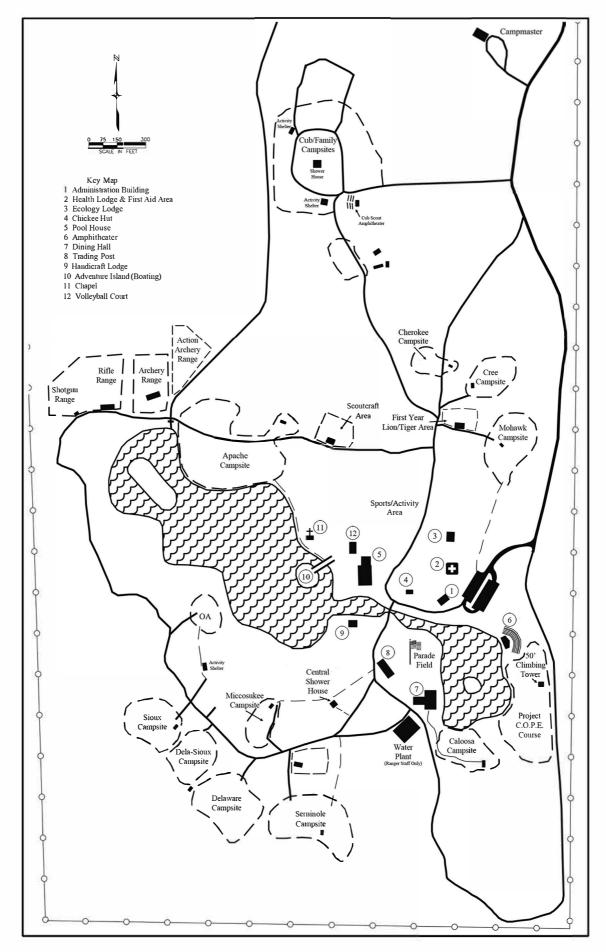
UNIT ACTIVITY PERIOD 1 PROGRAM AREAS ADVANCEMENT PERIOD 1 PROGRAM AREAS ADVANCEMENT PERIOD 2 PROGRAM AREAS ADVANCEMENT PERIOD 3 PROGRAM AREAS ADVANCEMENT PERIOD 4 PROGRAM AREAS REE SHOOT/CLIMB/SWIM/BOAT PROGRAM AREAS JNIT ACTIVITY PERIOD 2 PROGRAM AREAS ADVANCEMENT PERIOD 1 PROGRAM AREAS ADVANCEMENT PERIOD 2 PROGRAM AREAS ADVANCEMENT PERIOD 3 PROGRAM AREAS ADVANCEMENT PERIOD 4 PROGRAM AREAS AMPHITHEATER DAILY CUBMASTER MTG PARADE FIELD PARADE FIELD PARADE FIELD PARADE FIELD PARADE FIELD DAILY CUBMASTER MTG PARADE FIELD PARADE FIELD PARADE FIELD PARKING LOT PARKING LOT DINING HALL FRIDAY, JUNE 25TH & SATURDAY, JUNE 26TH DINING HALL LOCATION OCATION OCATION CAMPSITE CAMPSITE CAMPSITE CAMPSITE CAMPSITE CAMPSITE CAMPSITE VARIES WATERFRONT BRIEFING POOL CUBMASTER MEETING CUBMASTER ARRIVAL CAMPWIDE ACTIVITY PACK MEETING TIME DPENING CAMPFIRE CUBMASTER LUNCH JNITS ASSEMBLE JNITS ASSEMBLE FLAG CEREMONY FLAG CEREMONY FLAG CEREMONY FLAG CEREMONY PACK ARRIVAL ORIENTATION PACK TIME **BREAKFAST** BREAKFAST REVEILE REVEILE DINNER EVENT JINNER THURSDAY, JUNE 24TH TAPS **TAPS** SUNDAY, JUNE 27TH 11:30AM-11:45AM 11:30AM-11:45AM 10:15AM-11:15AM 11:45AM-12:00PM I0:15AM-11:15AM 11:45AM-12:00PM 12:00PM-12:45PW 9:00AM-10:00AM 12:00PM-12:45PM L2:00PM-12:45PM 9:00AM-10:00AM 9:30AM-10:30AM 9:45PM-10:00PM 8:30PM-10:00PM 8:30AM-9:30AM 7:45AM-8:00AM 8:00AM-8:45AM 7:45AM-8:00AM 8:00AM-8:45AM 3:30PM-4:30PM 5:45PM-6:00PM 7:00PM-8:00PM L00PM-2:00PM 2:00PM-4:30PM 4:30PM-5:30PM 5:45PM-6:00PM 6:00PM-6:45PM 8:30PM-9:45PM L00PM-2:00PM 2:15PM-3:15PM 4:30PM-5:30PM 6:00PM-6:45PM L:00PM-2:00PM 2:15PM-3:15PM 7:00PM-7:45PM 10:00PM 10:00PM 7:00AM 7:00AM TIME TIME



Price Sanders Scout Reservation

Southwest Florida Council, BSA 38751 Bermont Road, Punta Gorda, Florida 33982







Cub & Webelos Resident Camp Personal Packing List

For the 2021 season, families/Scouts will be required to bring their own tents due to COVID sanitation protocols. Any specialized equipment needed for specific activities is provided. Youth will be responsible for their own personal clothing and equipment. Please make sure that all personal items are labeled with the child's name and pack number. This makes it much easier to identify lost items.

Personal Hygiene

- Soap
- Shampoo
- Deodorant
- Shaving Needs (if any)
- Towel (may want two; one for showering, the other for swimming)
- Toothpaste
- Toothbrush

Clothing

- Complete Field uniform for dinner and retreat consisting of Scout socks, shorts, belt and blue/khaki Scout shirt
- BSA Activity Uniform Shirts (Scouting/unit related t-shirts) for each day in camp
- Swim Suit
- Closed-toed Shoes
- Rain gear
- Sufficient clothing for 4 days
- Sleepwear
- Waterproof boots or hiking shoes
- Jacket
- Sleeping pad
- Sleeping Bag
- Bed sheet for hot evenings
- Pillow or bag to stuff with clothing to use as pillow
- Spare shoes
- Extra socks

Outdoor Protection

- Hat
- Water bottle
- Sunscreen
- Non-aerosol insect repellent (aerosol sprays will ruin your tent's waterproofing)

Other

- Flashlight
- Extra batteries
- Pencil
- Small notebook
- Money for Camp Trading Post
- Items required for specific activities (see your unit leader)
- Copy of your completed BSA Health & Medical Record (Parts A, B & C)

Health / Covid Related Items (2021 Season)

- Personal Sized Bottle of Hand Sanitizer
- Face Covering
- Camp Chair (For social distancing)
- Tent (Council will not provide tents this season due to COVID sanitation protocols)

Optional

- Camera
- Playing Cards
- Fishing Equipment

Do Not Bring

- Cell phones
- Portable CD or MP3 players
- Computers/Video Games
- Alchohol or tobacco
- Personal firearms
- Anything of value that may be damaged by being outside

NOTE

DO NOT PACK SNACKS IN GEAR BAGS... Our furry, four-legged residents in camp love midnight snacks.



Price Sanders Scout Reservation Unit Duty Roster

	ていてい	ا ا

Duty	Thursday	Friday	Saturday	Sunday
Breakfast Waiter	X			
Lunch Waiter	X			
Dinner Waiter				X
Fire Warden				
Latrine Clean-up				
Campsite Leave No Trace				



Price Sanders Scout Reservation Cub & Webelos Resident Camp Commissioner Inspection Worksheet

psite: Unit:					
master:					
Commissioner:					
FIRE SAFETY	Thurs.	Fri.	Sat.	Sun.	Mo
Fire Barrel filled, clear of debris, near fire circle					XX
Fire Circle debris cleared, barrel near, correct location					XX
Fireguard Chart posted & signed daily by fire warden					XX
Fire Tools displayed on rack, readily available					XX
HEALTH AND SAFETY	Thurs.	Fri.	Sat.	Sun.	Mo
Latrine area cleaned (in & out), disinfectant used	11101111		2	2 0221	XX
Washstand clean (in, on & around) of trash/debris					XX
First Aid Kit displayed and stocked, easily accessible					XX
Travel Area free of debris, clotheslines placed properly					XX
Trash Can liner inside, emptied if full					XX
Medications All medications stored in campsite are secured					XX
SCOUT-LIKE CONDITION	Thurs.	Fri.	Sat.	Sun.	Mo
Bulletin Board neat, duty roster, program schedule posted					XX
Tents/Lean-tos neat, no trash, flaps all up or down, swept					XX
Campsite Entrance well kept, neat, show Scout skill					XX
Flags up (or down when raining), unit flags displayed					XX
Camp Improvements approved and a true improvement					XX
ENVIRONMENT	Thurs.	Fri.	Sat.	Sun.	Mo
Litter site free of litter, full trash bags disposed of					XX
Beauty site kept as natural as possible					XX
Brush Piles fire wood stacked, other wood piled					XX
Structures neat, no markings or damage					XX
Assigned Service Area clean and free from litter					XX
TOTAL POINTS EARNED (out of 100 possible)	Thurs.	Fri.	Sat.	Sun.	Mc
, ,					XX
Commissioner's Initials					XX

UNIT FIREGUARD CHARI

Fill out and post this chart on your campsite bulletin board.

FLAMMABILITY WARNING CAMPING SAFETY RULES	Dates	Camp	Тоор
AFETY RULES		Troop campsite	Troop fire warden

NO TENT MATERIAL IS FIREPROOF, AND IT CAN BURN WHEN EXPOSED TO HEAT OR FIRE. FOL-LOW THESE RULES:

 Only flashlights and battery-powered lanterns are which must be enforced. permitted in tents. NO FLAMES IN TENTS is a rule

after using

breaking matches in two We will prevent fires by

- **never** be used in or near tents. candles, matches, or other flame sources should Chemical-fueled stoves, heaters, lanterns, lighted
- Do not pitch tents near open fire.

Putting fires COLD OUT

with water.

- Do not use flammable chemicals near tents charcoal lighter, spray cans of paint, or bug killer
- Be careful when using electricity and lighting
- Always extinguish cooking and campfires properly
- Obey all fire laws, ordinances, and regulations.
- Keep campers informed on a daily basis of your camp's fire danger.

Fifth Day

Date

Patrol

Equipment

Checked

Fire Warden

test heat.

Feeling with fingers to



or as required by local law. 4 to 6 feet away from the fires Clearing all burnable material

Fire Warden

Third Day

Date

Patrol

Equipment

Checked

dial the camp office or 911. send a runner for help, and/or continue to sound the alarm, available, the Cub Scout should fire. If adult help is not readily attempting to fight any camp ing, "Fire!" and stay away from should immediately seek adult In the case of Cub Scouts, they help, sound the alarm by yell-



Date

Patrol

Equipment Checked

Fourth Day Fire Warden Fire Warden Date


Patrol

Equipment

Checked

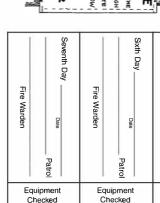
VARIOUS TYPES OF FIRE DANGER SIGNS IN CAMP













SOUND ALARM

First Day

Date

Equipment

Fire Warden

Fire Prevention Assignments

Unit Campsite



DROP TENTS (CANVAS ONLY) IF NECESSARY AND SAFE TO DO SO

IN CASE OF FIRE

REPORTING AND ASSEMBLY INSTRUCTIONS

cedures. All exceptions, however, should be made on the recommendation and with the approval of local fire authorities. At some camps local changes are made in these suggested pro-

IN A UNIT CAMPSITE

- 1. Sound the alarm by yelling "Fire!" and then notify the first adult you see then report to a camp officer or the camp fire warden
- 3. When the central alarm is sounded to warn the camp, quickly mobi-2. Extinguish a fire only if it can be done quickly and easily await directions. lize in your unit. Move to your preassigned point immediately and
- A runner reports to the camp office for instructions from the camp fire
- 5. In the event of a tent fire, you can douse it with water or sand, or sim ply stand back and let professionals fight the fire.

OUTSIDE UNIT CAMPSITE

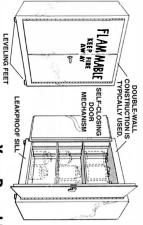
- 1. If you discover a fire anywhere in camp, report immediately to the
- 2. Camp fire warden sounds the central alarm, and your unit follows camp office so the alarm may be sounded and fire authorities notified. steps 3 and 4 above.
- 3. Remember: Campers should not be directly involved in the fire fighting process except for fires that can be quickly and easily extinguished.

and follow the instructions of our unit fire warden. In case of a fire in our campsite, we will notify Camp fire warden

Control of Flammable/Combustible Liquids and Gases in Camp

Because senous accidents can happen in connection with the use of liquid fuel, propane, butane, etc., in lantems and stoves and as a result of igniting fires with liquid starters, adult supervision is required when chemical fuels are being used for lighting and cooking. Local councils have the option of restricting the use of chemical-fueled stoves, lanterns, and heaters in campsites under their jurisdiction.

- Knowledgeable adult supervision must be provided when Scouts are involved in the storing, handling, and filling of stoves or lanterns or the lighting of chemical fuels.
- Battery-operated lanterns and flashlights should be used by Scouts in camping activities, particularly in and around all tentage. No chemical-fueled lantern, stove, or heater is to be used inside a tent.
- Kerosene, gasoline, or liquefied petroleum-fuel lanterns
 may, when permitted, be used inside permanent buildings
 or for outdoor lighting. When used indoors, there must
 be adequate ventilation. Strict adherence to the safety
 standards and the instructions of the manufacturers in
 fueling and lighting such stoves and lanterns must be
 carried out under the direct supervision of a responsible and
 knowledgeable adult.
- Empty liquid-petroleum cylinders for portable stoves and lanterns should be returned home or to base camp.
 They can explode when heated; therefore, they must never be put in fireplaces or with burnable trash.
- The use of liquid fuels for starting any type of fire is prohibited. This includes damp wood, charcoal, and cer-



emonial campfires. Solid-type starters are just as effective, are easier to store and carry, and are much safer to use for this purpose.

 Space heaters that use chemical fuels consume oxygen and must be used only in well-ventilated areas. Using space heaters in poorly ventilated cabins, camper trucks, and recreation vehicles can cause fires and asphyxiation. The use of charcoal burners indoors can be lethal in causing carbon monoxide poisoning.

Bulk Storage and Practices

regularly. lations must conform to local regulations and must be inspected individuals and changed only by gas distributors. These instalcaps should be installed by experienced and knowledgeable these fuels. Propane or butane storage tanks and permanent given to one adult (primarily the camp ranger), who distributes pump. Keys to pumps and storage boxes or sheds should be gasoline should be stored in a properly installed fuel tank with boxes located away from buildings and tents. Large quantities of kept in well-marked safety cans and stored in ventilated locked stoves (not portable). Both gasoline and kerosene should be kerosene only for outside night lights and stationary heating and control are prescribed for the limited use of kerosene. Use and training for this responsibility. Similar responsible handling boats should always be handled by someone qualified by age tenance function. Filling tanks for motors, vehicles, and motor-Storage of liquid fuel and other flammables is a camp main-



Year-Round Prevention Plan

Will your camp be there next season? This is a good question to ask at the close of each camping season as you pack away equipment and leave. In fairness to next year's campers, do everything that can be done to ensure the safety of camp equipment and camp timber.

Fall, with its dry, dead leaves that often bank high around camp buildings is, in many sections of the country, the most dangerous fire season of the entire year. Spring is another bad time.

Here is a checklist of things to do at all times to be sure that your camp is fireproof year-round:

- Destroy greasy rags.
- Dispose of all combustible refuse and trash safely.
- Be sure that doors and shutters are strong enough to keep out trespassers, vandals, or thieves.

- Stow away firewood and loose equipment that might be used by trespassers.
- straw piles, and trash from buildings.
 Clean grease traps and dispose of the grease by burning it

Clear away dead grass or trees, ferns, leaves, bushes

- Clean grease traps and dispose of the grease by burning it at a safe place or burying it in mineral earth.
- Be sure the camp is ready for winter use. Check fuels, wall and floor protection around heaters, and protecting screens for fireplaces. Inspect location of fire pails, fire extinguishers, and mobile fire-fighting equipment.
- Develop a fire prevention plan in accordance with OSHA standard 29 CFR 1910.139.

SKU 3369



33691

2010 Printing

HOW YOUR UNIT FIREGUARD PLAN WORKS

DUTIES

When you arrived at camp, you were oriented and trained in the use of the unit fireguard plan. It is your responsibility as a unit leader to train your Scouts in fire prevention, fire detection, reporting, and fire control. Only implement fire control techniques that can be done quickly and easily.

Study the procedures outlined on this chart and then train your staff and youth members. Post the chart for all to see and follow. At some camps local changes are made in these suggested procedures. All exceptions, however, should be made on the written recommendation and with the approval of local fire authorities.

Organize to make the fireguard plan work by appointing capable fire wardens and deputies.

FIRE WARDENS AND DEPUTIES

As responsible Scouts appointed by their adult leader, the unit fire warden and his deputy are in charge of training, know where fire equipment is located, and are familiar with the unit fireguard chart. They instruct all unit fire wardens and Scouts in the operation of the camp fireguard plan. They conduct annual inspections of fire extinguishers and check to be sure all cooking fires, heating fires, and campfires are out at night or when no one is attending or monitoring the fire during the day. Unit fire wardens and deputies conduct fire drills at least once a week and follow the direction of the camp fire warden. They receive reports related to fire hazards daily from the duty fire warden.

Every boy in the unit should feel responsible for fire prevention, but the unit fire patrol for each day must be alert and ready to evacuate and account for everyone in case of fire emergency or drill.

If a small fire breaks out, the person discovering it should take immediate action, whether or not he is on the fire patrol for the day. Time is the most important element in the suppression of a fire. Some examples of fire control techniques are:

- Immediately send someone to seek assistance, send a runner for help, and/or dial the camp office or 911.
- Douse fire with water or sand.
- Smother fire with a lid.
- In the event of a tent fire (canvas only), simply kick out the end tent poles if it can be done safely.

done sately.

Remember: Campers should not be involved in the fire fighting process except for fires that can be quickly and easily extinguished.

In making daily inspections of the unit campsite, the unit fire warden should follow the fire-prevention suggestions and use the fire-fighting equipment illustrations found throughout this chart as a guide. Campsite equipment will vary according to your camp. Results of the daily inspection should be posted on the chart in the space provided.

PATROL FIRE WARDEN

The patrol leader is responsible for training his patrol in the unit fireguard plan and leading the unit in practice evacuation and fire prevention.

He checks daily to be sure all members are preventing fires and are prepared in case a fire breaks out. He makes sure and double-checks that fires are built only on nonburnable soil in areas where they will not spread. He verifies to see that all fires are put COLD OUT and that open flames are not permitted in or near tents. He shows patrol members how to drop tents (canvas only) in case of fire. In the event of a tent fire (canvas only), you can simply kick out the end tent poles if it can be done safely and let professionals fight the fire.



SPECIAL DIETARY NEEDS REQUEST

*This form needs to be submitted to the council 4 weeks before your scheduled arrival. Unit Type / Number: _____ Council / District: _____ Campsite (if known):_____ Request Made For: Youth____Adult___Name:____ Adult/Guardian Name: Adult/Guardian Phone #: Adult/Parent Email: _____ Type of Special Dietary Request (medical allergy, preference, religious reasons): Gluten Free: _____ No Peanut: ____ No Soy: _____ No Tree Nut:____ No shellfish: Lactose Free: _____ No fish: _____ No Dairy: _____ No Egg: _____ No Beef: No Pork: ____ Vegetarian / Vegan: _____ Other: Specific Details and Explanation of Needs: Please explain the immediate steps that should be taken if this person is accidentally exposed to the food that he or she is not supposed to have?

Please return completed forms to: Bruce.Hassy@Scouting.org

Our food service staff will be contacting you to confirm the special diet request and exchange information.

For Office Use Only:	Status:	
Date Received @ Council: _		
Copy to Kitchen Manager:	Reason:	
Date Response Sent:		

^{*}This form was adapted from Camp Arrowhead's allergy protocol and generalized for national usage.

Part A: Informed Consent, Release Agreement, and Authorization



Full name:		High-adventure base participants:			
Date of birth:		Expedition/crew No.:	_		
		or staff position:	_		
Informed Consent, Release Agreement, and Authorization I understand that participation in Scouting activities involves the risk of personal injury, including death, due to the physical, mental, and emotional challenges in the activities offered. Information about those activities may be obtained from the venue, activity coordinators, or your local council. I also understand that participation in these activities is entirely voluntary and requires participants to follow instructions and abide by all applicable rules and the standards of conduct.	coordinators, and all employees, volunteers, related parties, or other organizations associated with the activity from any and all liability from such use and publication. I further authorize the reproduction, sale, copyright, exhibit, broadcast, electronic storage, and/or distribution of said photographs/film/videotapes/electronic representations and/or sound recordings without limitatic at the discretion of the BSA, and I specifically waive any right to any compensation I may have fo any of the foregoing.				
In case of an emergency involving me or my child, I understand that efforts will be made to contact the individual listed as the emergency contact person by the medical provider and/or adult leader. In the event that this person cannot be reached, permission is hereby given to the medical provider selected by the adult leader in charge to secure proper treatment, including hospitalization, anesthesia, surgery, or injections of medication for me or my child. Medical providers are authorized to disclose protected health information to the adult in charge, camp					
medical staff, camp management, and/or any physician or health-care provider involved in providing medical care to the participant. Protected Health Information/Confidential Health Information (PHI/CHI) under the Standards for Privacy of Individually Identifiable Health Information,	of the pa	v person who furnishes any BB device to any minor, without the express or implied permise parent or legal guardian of the minor, is guilty of a misdemeanor. (California Penal Code on 19915[a]) My signature below on this form indicates my permission.	13101		
45 C.F.R. §§160.103, 164.501, etc. seq., as amended from time to time, includes examination findings, test results, and treatment provided for purposes of medical evaluation of the participant, follow-up and communication with the participant's parents or guardian, and/or determination of	_	permission for my child to use a BB device. (Note: Not all events will include BB devices.)		
the participant's ability to continue in the program activities.	□ Che	hecking this box indicates you DO NOT want your child to use a BB device.	_		
(If applicable) I have carefully considered the risk involved and hereby give my informed consent for my child to participate in all activities offered in the program. I further authorize the sharing of the information on this form with any BSA volunteers or professionals who need to know of medical conditions that may require special consideration in conducting Scouting activities. With appreciation of the dangers and risks associated with programs and activities, on my	•	NOTE: Due to the nature of programs and activities, the Boy Scouts of America and local councils cannot continually monitor compliance of program participants or any limitations imposed upon them by parents or medical providers. However, so that leaders can be as familiar as possible with an limitations, list any restrictions imposed on a child participant in connection with programs or activities below.	n al y		
own behalf and/or on behalf of my child, I hereby fully and completely release and waive any and all claims for personal injury, death, or loss that may arise against the Boy Scouts of America, the local council, the activity coordinators, and all employees, volunteers, related parties, or other organizations associated with any program or activity.	List par	participant restrictions, if any:	_		
I understand that, if any information I/we have provided is found to be inaccurate, it may limit and/Philmont Scout Ranch, Philmont Training Center, Northern Tier, Sea Base, or the Summit Bechtel Re and weight requirements and restrictions, and understand that the participant will not be al met. The participant has permission to engage in all high-adventure activities described, except as parent or guardian's signature is required.	eserve, I ha I lowed to p s specifical	have also read and understand the supplemental risk advisories, including height to participate in applicable high-adventure programs if those requirements are not cally noted by me or the health-care provider. If the participant is under the age of 18, a			
Participant's signature:		Date:			
Parent/guardian signature for youth:((if participant is und	lor the age of	Date:			
(if participant is und	ici ilie age 01	в UI 1UJ	_		
Complete this section for youth participants only:					
Adults Authorized to Take Youth to and From Events:					
You must designate at least one adult. Please include a phone number.					
Name:	Name:	e:	_		
Phone:	Phone:	9:	_		
Adults NOT Authorized to Take Youth to and From Events:					
Name:	Name:	2:	_		



Full name	:		High-adventu	ıre base participant	s:	
	rth:		· ·	No.:		
Date of bil	· ui.		or staff position:_			
Age:	Gender:	Height (inches):		Weight (lbs.):		_
Address:						_
Citv:	State:	ZII	P code:	Phone:		
						_
	No.:					_
					Unit No.:	-
Health/Accident	t Insurance Company:		Policy No.:			
Please	e attach a photocopy of both sides of the insurance card. If you	do not have medical insu	ırance, enter "none	e" above.		
In case of en	nergency, notify the person below:					
Name:			_Relationship:			
				Other pho	one:	
Alternate conta	ct name:			· :		
			_ / 11.0111.01.0			
Health H	ISTOPY y have or have you ever been treated for any of the following?					
Yes No	Condition			Explain		
	Diabetes	Last HbA1c percentage	and date:		Insulin pump: Yes 🗆 No 🗆	
	Hypertension (high blood pressure)					
	Adult or congenital heart disease/heart attack/chest pain (angina)/ heart murmur/coronary artery disease. Any heart surgery or procedure. Explain all "yes" answers.					
	Family history of heart disease or any sudden heart-related death of a family member before age 50.					
	Stroke/TIA					
	Asthma/reactive airway disease	Last attack date:				
	Lung/respiratory disease					
	COPD					
	Ear/eyes/nose/sinus problems					
	Muscular/skeletal condition/muscle or bone issues					
	Head injury/concussion/TBI					
	Altitude sickness					
	Psychiatric/psychological or emotional difficulties					
	Neurological/behavioral disorders					
	Blood disorders/sickle cell disease					
	Fainting spells and dizziness					
	Kidney disease					
	Seizures or epilepsy	Last seizure date:				
	Abdominal/stomach/digestive problems					
	Thyroid disease					
	Skin issues					
	Obstructive sleep apnea/sleep disorders	CPAP: Yes □ No □				
	List all surgeries and hospitalizations	Last surgery date:				



List any other medical conditions not covered above

Date	of birth:							:		
DO YOU	Tgies/Medica U use an Epineph Njector? Exp. d	HRINE	□ YES	□ NO				HMA RESCUE e (if yes)		□ NO
Are you	allergic to or do you h	ave any adverse rea	action to any of the foll	owing?						
Yes	No Allergie	es or Reactions	١	Explain	Yes	No	Allergies	or Reactions	Explain	
	Medication	1					Plants			
	Food						Insect bites/s	stings		
List all	medications cur	rently used, incl	luding any over-th	ne-counter medic	cations.					
☐ Che	eck here if no me	edications are ro	outinely taken.	☐ If addition	onal space is n	eeded	l, please list	t on a separate sheet a	nd attach.	
	Medicatio	n	Dose	Frequency				Reason		
☐ YES			ication administration	is authorized with the	ese exceptions:					
Administ	tration of the above m	nedications is approv	red for youth by:		/					
		Parent/guardia	an signature		/	MI	D/D0, NP, or PA s	ignature (if your state requires sign	nature)	
_										
	Bring enough med	dications in sufficient medication unless	nt quantities and in th instructed to do so by	e original containers your doctor.	s. Make sure that	they are	NOT expired,	including inhalers and EpiPe	ens. You SHOULD NO	OT STOP taking
				,						
lmm	unization									
The follo	owing immunizations a		etanus immunization i olumn and list the date					Please list any addition	nal information	about vour
Yes	No Had Dise		Immunization	5. II IIIIII ali 200, 01100	Dat	-	received.	medical history:		, , , , ,
		Tetanus								
		Pertussis								
		Diphtheria								
			umps/rubella							
		Polio	,					DO NOT WRITE IN THIS	S BOX.	
		Chicken Po	X					Review for camp or special act	ivity.	
		Hepatitis A						Reviewed by:		
		Hepatitis B						Date:		
		Meningitis B						Further approval required:	Yes 🔲 I	No
		Influenza						Reason:		
			LIID)					Approved by:		
		Other (i.e.,		a va value d				Date:		
		Exemption	to immunizations (for	n required)				5410.		

High-adventure base participants:

Part C: Pre-Participation Physical

This part must be completed by certified and licensed physicians (MD, D0), nurse practitioners, or physician assistants.

Full name: Date of birth:	High-adventure base participants: Expedition/crew No.: or staff position:		



You are being asked to certify that this individual has no contraindication for participation in a Scouting experience. For individuals who will be attending a high-adventure program, including one of the national high-adventure bases, please refer to the supplemental information on the following pages or the form provided by your patient. You can also visit www.scouting.org/health-and-safety/ahmr to view this information online.

Please fill in the following information:

	Yes	No	Explain
Medical restrictions to participate			

Yes	No	Allergies or Reactions	Explain	Yes	No	Allergies or Reactions	Explain
		Medication				Plants	
		Food				Insect bites/stings	

Height (inches)	Weight (lbs.)	ВМІ	Blood Pressure	Pulse		
			/			

Examiner's Certification Normal **Abnormal Explain Abnormalities** I certify that I have reviewed the health history and examined this person and find no contraindications for participation in a Scouting experience. This participant (with noted restrictions): Eyes True False **Explain** Fars/nose/throat Meets height/weight requirements. Has no uncontrolled heart disease, lung disease, or hypertension. Lungs Has not had an orthopedic injury, musculoskeletal problems, or orthopedic surgery in the last six months or possesses a letter of clearance from his or her Heart orthopedic surgeon or treating physician. Has no uncontrolled psychiatric disorders. Abdomen Has had no seizures in the last year. Does not have poorly controlled diabetes. Genitalia/hernia If planning to scuba dive, does not have diabetes, asthma, or seizures. Musculoskeletal Examiner's signature: Date: Neurological Examiner's printed name: Skin issues _State: ____ Other Office phone:

Height/Weight Restrictions

If you exceed the maximum weight for height as explained in the following chart and your planned high-adventure activity will take you more than 30 minutes away from an emergency vehicle/accessible roadway, you may not be allowed to participate.

Maximum weight for height:

•	•							
Height (inches)	Max. Weight							
60	166	65	195	70	226	75	260	
61	172	66	201	71	233	76	267	
62	178	67	207	72	239	77	274	
63	183	68	214	73	246	78	281	
64	189	69	220	74	252	79 and over	295	





Medical Screening Checklist for Southwest Florida Council Camp Properties

This is a tool to assist leaders/event coordinators in identifying potentially communicable diseases in advance of event participation. The intent of this checklist is to review with each participant their current health status upon arrival at the event.

Every unit must conduct a medical screening with a temperature check prior to entering the camp property. Any unit arriving with one or more persons who are symptomatic of illness will not be permitted to remain onsite. The Southwest Florida Council does not offer medical treatment or quarantine facilities.

Screening Questions:
Have you been in contact with anyone who has COVID-19 or is otherwise at risk? ☐ Yes ☐ No
Have you or anyone you have been in close contact with traveled on a cruise ship, internationally, or to an area with a known communicable disease outbreak in the last 14 days? ☐ Yes ☐ No
If the answer is "yes" to either of the questions above—the participant MUST stay home.
Are you in a higher risk category as defined by the CDC guidelines? ☐ Yes ☐ No
If the answer is "yes" to this question, we recommend that you stay at home. Should you choose
to participate, you must have approval from your healthcare provider then proceed with the
symptom checklist and decision requirements below.
If the answers to the above 3 questions have been "No", proceed to the symptom checklist and decision requirements below.

CONTINUED ON THE NEXT PAGE

1801 Boy Scout Drive Fort Myers, Florida 33907-2114 Phone: 239-936-8072

Fax: 239-936-7864 www.SWFLCouncilBSA.org

Prepared. For Life.™







Has the participant had any of the following symptoms in the last 24 hours?
☐ Fever (100.4 degrees F or greater)
☐ Vomiting
☐ Diarrhea
☐ Shortness of breath
☐ New or worsening dry cough
☐ Flu-like symptoms
☐ Unexplained extreme fatigue or muscle aches
☐ Rash
☐ Cough
☐ Loss of taste or smell
☐ Sore throat
☐ Open sore
If the participant has any of these symptoms—he or she MUST stay home. Participants who
become ill will not be allowed to return to the camp property until they are cleared by a health-care provider.

1801 Boy Scout Drive Fort Myers, Florida 33907-2114 Phone: 239-936-8072

Fax: 239-936-7864

www.SWFLCouncilBSA.org

Prepared. For Life.™



PERMISSION TO POSSESS & USE EPINEPHIRINE AUTO-INJECTOR AND/OR ASTHMA INAHLER FOR EMERGENCY CARE

ATTENTION PARENTS/GUARDIANS: This form must be completed in its entirety and signed by a parent/guardian AND physician in order for your child to carry an Epi-Pen and/or asthma inhaler with him/her while at camp.

THIS SECTION TO BE COMPLETED AND SIGNED BY PHYSICIAN	I•					
Camper's Name:						
Diagnosis requiring Epi-Pen/asthma inhaler:						
Are there any other medical conditions?						
If YES, please list:						
The following is about the medication and must include:						
Date of order:/ (MM/DD/YY)						
Name/dose/route of medication:						
Frequency/time of medication:						
Does camper need assistance with administration of medication	on? □YES	□NO				
If YES , please describe what type of assistance is needed:						
Specific recommendations for administration (what type of sy	mptoms would	indicate nee	d for administra	ation of t	his medi	cation?):
List any special side effects, contra-indications and/or adverse	e reactions to be	observed if	the medication	is admin	istered:	
List any adverse reactions that may occur to another child, for	whom the abov	ve medicatio	n is not prescrib	oed, shou	uld he or	she
receive a dose of the medication:						
As the child's physician, I give permission for this child	to possess and	use:				
□EPINEPHRINE AUTO-INJEC	CTOR	□ASTH	MA INHALER	1		
This child has the knowledge and skills to safely posses	s and use the i	dentified n	nedication in a	a camp s	setting.	
				•		
Physician's Signature:				_ Date:		
Physician's Name (printed):						
Physician's Business Phone #: ()	Physician's	Emergency	Phone #: <u>(</u>)		
Physician's Address:						USA
Street	City		State		ZIP	Country
THIS SECTION TO BE SIGNED BY PARENT/GUARDIAN:						
I hereby give permission for the above-named camper to keep	the above-nam	ied medicati	on in his/her po	ssession	while at	tending a
Southwest Florida Council camp. I will also provide a second Epi	-Pen and/or astl	nma inhaler	that, by law , mi	ust be ke	pt at the	health

Parent/Guardian Signature: ______ Date: ______ Date: ______

office for emergencies.